# OFFICIAL STATEMENT Dated: October 28, 2024

#### **NEW ISSUE: BOOK-ENTRY-ONLY**

In the opinion of McCall, Parkhurst & Horton L.L.P., Bond Counsel, interest on the Bonds will be excludable from gross income for federal income tax purposes under statutes, regulations, published rulings and court decisions existing on the date thereof, subject to the matters described under "TAX MATTERS" herein, including the alternative minimum tax on certain corporations.

# \$27,825,000 BULLARD INDEPENDENT SCHOOL DISTRICT (A political subdivision of the State of Texas located in Smith and Cherokee Counties, Texas) Unlimited Tax Refunding Bonds, Series 2024

Dated Date: November 1, 2024 Due: as shown on page ii

The Bullard Independent School District Unlimited Tax Refunding Bonds, Series 2024 (the "Bonds") are being issued pursuant to the Constitution and general laws of the State of Texas, including Chapters 1207 and 1371, Texas Government Code (together, the "Act"), as amended, and an order (the "Bond Order") authorizing the issuance of the Bonds adopted on October 21, 2024 by the Board of Trustees (the "Board") of the Bullard Independent School District (the "District"). As permitted by the provisions of the Act, the Board, in the Bond Order, delegated the authority to certain District officials (each a "Pricing Officer") to execute a pricing certificate (the "Pricing Certificate") establishing the pricing terms for the Bonds (the Pricing Certificate, together with the Bond Order, are collectively referred to herein as the "Order"). The Pricing Certificate was executed by the Pricing Officer on October 28, 2024, which completed the sale of the Bonds. The Bonds are payable as to principal and interest from the proceeds of an ad valorem tax levied annually, without legal limit as to rate or amount, against all taxable property located within the District. The District has received conditional approval from the Texas Education Agency for the Bonds to be guaranteed under the State of Texas Permanent School Fund Guarantee Program (hereinafter defined), which guarantee will automatically become effective when the Attorney General of Texas approves the Bonds. (See "THE BONDS – Permanent School Fund Guarantee" and "APPENDIX E - THE PERMANENT SCHOOL FUND GUARANTEE PROGRAM").

Interest on the Bonds will accrue from the Dated Date specified above and will be payable on February 15 and August 15 of each year, commencing February 15, 2025, until stated maturity or prior redemption. The Bonds will be issued in fully registered form in principal denominations of \$5,000 or any integral multiple thereof. Principal of the Bonds will be payable by the Paying Agent/Registrar, which initially is BOKF, NA, Dallas, Texas (the "Paying Agent/Registrar"), upon presentation and surrender of the Bonds for payment. Interest on the Bonds is payable by check dated as of the interest payment date and mailed by the Paying Agent/Registrar to the registered owners as shown on the records of the Paying Agent/Registrar on the close of business as of the last business day of the month next preceding each interest payment date.

The District intends to utilize the Book-Entry-Only System of The Depository Trust Company, New York, New York ("DTC"). Such Book-Entry-Only System will affect the method and timing of payment and the method of transfer of the Bonds. (See "BOOK-ENTRY-ONLY SYSTEM").

Proceeds from the sale of the Bonds will be used to (i) refund a portion of the District's outstanding bonds for debt service savings and (ii) pay the costs of issuing the Bonds. (See "PLAN OF FINANCING - Purpose", "PLAN OF FINANCING - Refunded Bonds" and "Schedule I – Schedule of Refunded Bonds").

The Bonds maturing on or after February 15, 2035 are subject to redemption at the option of the District in whole or in part on August 15, 2034 or any date thereafter, at a price equal to the principal amount thereof, plus accrued interest to the date of redemption. (See "THE BONDS - Optional Redemption").

# **MATURITY SCHEDULE**

(On Page ii)

The Bonds are offered for delivery when, as and if issued, and received by the initial purchaser at a competitive sale (the "Purchaser") subject to the approval of legality by the Attorney General of the State of Texas and the approval of certain legal matters by McCall, Parkhurst & Horton L.L.P., Dallas, Texas, Bond Counsel. The Bonds are expected to be available for initial delivery through the facilities of DTC on or about November 26, 2024.

# \$27,825,000

# BULLARD INDEPENDENT SCHOOL DISTRICT

# (A political subdivision of the State of Texas located in Smith and Cherokee Counties, Texas) UNLIMITED TAX REFUNDING BONDS, SERIES 2024

# **MATURITY SCHEDULE** Base CUSIP No.: 120214<sup>(1)</sup>

Maturity **Date Principal** Interest Initial CUSIP No. (2/15)**Amount** Rate **Yield** Suffix(1) 5.00% 3.30% 2025 \$300,000 TA9 2026 2.145.000 5.00 2.95 TB7 2027 2,255,000 5.00 2.73 TC5 2,375,000 5.00 2.78 TD3 2028 2029 2,495,000 5.00 2.84 TE1 2030 2,625,000 5.00 2.88 TF8 2031 1,335,000 5.00 2.97 TG6 2032 390,000 5.00 3.05 TH4 2033 415,000 5.00 3.15 TJ0 3.20 2034 435,000 5.00 TK7 3.29(2) 2035 1,930,000 5.00 TL5 2036 2,030,000 5.00  $3.36^{(2)}$ **TM3** 3.41(2) 2037 2,130,000 5.00 TN1 3.75(2) 2038 4.00 2,230,000 TP6 2039 2,320,000 4.00  $3.80^{(2)}$ TQ4 2040 2,415,000 4.00 3.85(2) TR2

(Interest to accrue from the Dated Date)

<sup>(1)</sup> CUSIP® is a registered trademark of the American Bankers Association. CUSIP Global Services ("CGS") is managed on behalf of the American Bankers Association by FactSet Research Systems Inc. Copyright(c) 2024 CGS. All rights reserved. CUSIP® data herein is provided by CGS. This data is not intended to create a database and does not serve in any way as a substitute for the CGS database. CUSIP® numbers are provided for convenience of reference only. None of the District, the Financial Advisor, the Purchaser or their agents or counsel assume responsibility for the accuracy of such numbers.

<sup>(2)</sup> Yield calculated based on the assumption that the Bonds denoted and sold at a premium will be redeemed on August 15, 2034, the first optional call date for such Bonds, at a redemption price of par, plus accrued interest to the redemption date.

# **BULLARD INDEPENDENT SCHOOL DISTRICT**

# **BOARD OF TRUSTEES**

	Date Initially	Current Term	
<u>Name</u>	<u>Elected</u>	<b>Expires</b>	<u>Occupation</u>
Cory Zahirniak, President	2016	2025	Recreation Manager
Chris McNertney, Vice President	2023	2026	Project Manager
Stephanie Luper, Secretary	2018	2027	Sales
Jaclyn Pedersen, Member	2024	2027	Executive Director of Curriculum (UT Tyler)
Susie Saxion, Member	2019	2025	Attorney
Jason Stainback, Member	2020	2026	Manager Metro Irrigation Supply
Brian Vestal, Member	2017	2026	HVAC Owner / Operator

# **APPOINTED OFFICIALS**

<u>Name</u>	<u>Position</u>	Length of Education Service	Length of Service with District
Dr. Jack Lee	Superintendent	15 Years	4 Years
Ramsey Starks	Chief Financial Officer	6 Years	3 Years

# **CONSULTANTS AND ADVISORS**

McCall, Parkhurst & Horton L.L.P., Dallas, Texas Bond Counsel

SAMCO Capital Markets, Inc., Plano, Texas Financial Advisor

Anderson, Marx & Bohl, P.C., Corsicana, Texas Certified Public Accountants

For additional information, contact:

Ramsey Starks Chief Financial Officer Bullard ISD 1426B South Houston Bullard, Texas 75757 (903) 894-6639 Doug Whitt / Brian Grubbs SAMCO Capital Markets, Inc. 5800 Granite Parkway, Suite 210 Plano, Texas 75024 (214) 765-1469 (214) 279-8683 (Fax)

#### **USE OF INFORMATION IN OFFICIAL STATEMENT**

This Official Statement, which includes the cover page, Schedule I and the Appendices hereto, does not constitute an offer to sell or the solicitation of an offer to buy in any jurisdiction to any person to whom it is unlawful to make such offer, solicitation or sale.

No dealer, broker, salesperson or other person has been authorized to give information or to make any representation other than those contained in this Official Statement, and, if given or made, such other information or representations must not be relied upon.

The information set forth herein has been obtained from the District and other sources believed to be reliable, but such information is not guaranteed as to accuracy or completeness and is not to be construed as the promise or guarantee of the District or the Financial Advisor. This Official Statement contains, in part, estimates and matters of opinion which are not intended as statements of fact, and no representation is made as to the correctness of such estimates and opinions, or that they will be realized.

The information and expressions of opinion contained herein are subject to change without notice, and neither the delivery of this Official Statement nor any sale made hereunder shall, under any circumstances, create any implication that there has been no change in the affairs of the District or other matters described herein. See "APPENDIX E - THE PERMANENT SCHOOL FUND GUARANTEE PROGRAM – PSF Continuing Disclosure Undertaking" AND "CONTINUING DISCLOSURE OF INFORMATION" for a description of the undertakings of the Texas Education Agency (the "TEA") and the District, respectively, to provide certain information on a continuing basis.

THE BONDS ARE EXEMPT FROM REGISTRATION WITH THE UNITED STATES SECURITIES AND EXCHANGE COMMISSION AND CONSEQUENTLY HAVE NOT BEEN REGISTERED THEREWITH. THE REGISTRATION, QUALIFICATION, OR EXEMPTION OF THE BONDS IN ACCORDANCE WITH APPLICABLE SECURITIES LAW PROVISIONS OF THE JURISDICTIONS IN WHICH THE BONDS HAVE BEEN REGISTERED, QUALIFIED, OR EXEMPTED SHOULD NOT BE REGARDED AS A RECOMMENDATION THEREOF.

NONE OF THE DISTRICT, ITS FINANCIAL ADVISOR, OR THE PURCHASER MAKES ANY REPRESENTATION OR WARRANTY WITH RESPECT TO THE INFORMATION CONTAINED IN THIS OFFICIAL STATEMENT REGARDING THE DEPOSITORY TRUST COMPANY, NEW YORK, NEW YORK ("DTC") OR ITS BOOK-ENTRY-ONLY SYSTEM, OR THE AFFAIRS OF THE TEA DESCRIBED UNDER "APPENDIX E - THE PERMANENT SCHOOL FUND GUARANTEE PROGRAM", AS SUCH INFORMATION WAS PROVIDED BY DTC AND TEA, RESPECTIVELY.

The agreements of the District and others related to the Bonds are contained solely in the contracts described herein. Neither this Official Statement nor any other statement made in connection with the offer or sale of the Bonds is to be construed as constituting an agreement with the purchasers of the Bonds. INVESTORS SHOULD READ THIS ENTIRE OFFICIAL STATEMENT, INCLUDING THE SCHEDULE, AND ALL APPENDICES ATTACHED HERETO, TO OBTAIN INFORMATION ESSENTIAL TO MAKING AN INFORMED INVESTMENT DECISION.

#### **TABLE OF CONTENTS**

SELECTED DATA FROM THE OFFICIAL STATEMENT	CURRENT PUBLIC SCHOOL FINANCE SYSTEM7
INTRODUCTORY STATEMENT	CURRENT PUBLIC SCHOOL FINANCE SYSTEM AS APPLIED
PLAN OF FINANCING	TO THE DISTRICT11
Purpose 2	AD VALOREM TAX PROCEDURES 11
Refunded Bonds 2	TAX RATE LIMITATIONS
Sources and Uses of Funds 2	THE PROPERTY TAX CODE AS APPLIED TO THE DISTRICT15
THE BONDS	EMPLOYEES' RETIREMENT PLAN AND OTHER POST-
Authorization 2	EMPLOYEES RETIREMENT PLAN AND OTHER POST-
· ··-	
General Description	RATING
Optional Redemption	LEGAL MATTERS
Security3	TAX MATTERS16
Permanent School Fund Guarantee3	INVESTMENT POLICIES18
Legality3	REGISTRATION AND QUALIFICATION OF BONDS FOR SALE19
Payment Record3	CYBERSECURITY RISK MANAGEMENT19
Amendments	FINANCIAL ADVISOR20
Defeasance4	LEGAL INVESTMENTS AND ELIGIBILITY TO SECURE PUBLIC
REGISTERED OWNERS' REMEDIES4	FUNDS IN TEXAS20
BOOK-ENTRY-ONLY SYSTEM5	CONTINUING DISCLOSURE OF INFORMATION20
REGISTRATION, TRANSFER AND EXCHANGE6	LITIGATION21
THE PERMANENT SCHOOL FUND GUARANTEE PROGRAM 6	FORWARD-LOOKING STATEMENTS21
STATE AND LOCAL FUNDING OF SCHOOL DISTRICTS IN	WINNING BIDDER21
TEXAS 7	NO LITIGATION AND OFFICIAL STATEMENT CERTIFICATION.22
	CONCLUDING STATEMENT22
Schedule of Refunded Bonds	Schedule I
	Appendix A
General Information Regarding the District and Its Economy	Appendix B
	Appendix C
Audited Financial Report Fiscal Year Ended August 31, 2023	Appendix D
	Appendix E

# SELECTED DATA FROM THE OFFICIAL STATEMENT

The selected data is subject in all respects to the more complete information and definitions contained or incorporated in this Official Statement. The offering of the Bonds to potential investors is made only by means of this entire Official Statement. No person is authorized to detach this page from this Official Statement or to otherwise use it without this entire Official Statement.

The District

The Bullard Independent School District (the "District") is a political subdivision of the State of Texas located in Smith and Cherokee Counties, Texas. The District is governed by a seven-member Board of Trustees (the "Board"). Policy-making and supervisory functions are the responsibility of, and are vested in, the Board. The Board delegates administrative responsibilities to the Superintendent of Schools who is the chief administrative officer of the District. Support services are supplied by consultants and advisors.

The Bonds

The Bonds are being issued in the principal amount of \$27,825,000 pursuant to the Constitution and general laws of the State of Texas, including particularly Chapters 1207 and 1371, Texas Government Code (together, the "Act"), as amended, and the order (the "Bond Order") adopted by the Board on October 21, 2024. As permitted by provisions of the Act, the Board, in the Bond Order, delegated the authority to certain District officials, each a "Pricing Officer", to execute a pricing certificate (the "Pricing Certificate") establishing the pricing terms for the Bonds (the Pricing Certificate and the Bond Order, are collectively referred to herein as the "Order"). The Pricing Certificate was executed by the Pricing Officer on October 28, 2024, which completed the sale fo the Bonds. Proceeds from the sale of the Bonds will be used to (i) refund a portion of the District's outstanding bonds for debt service savings and (ii) pay the costs of issuing the Bonds. (See "PLAN OF FINANCING - Refunded Bonds").

Paying Agent/Registrar

The initial Paying Agent/Registrar is BOKF, NA, Dallas, Texas. The District intends to use the Book-Entry-Only System of The Depository Trust Company, New York, New York. (See "BOOK-ENTRY-ONLY SYSTEM" herein).

Security

The Bonds will constitute direct obligations of the District, payable as to principal and interest from ad valorem taxes levied annually against all taxable property located within the District, without legal limitation as to rate or amount. Payments of principal and interest on the Bonds will be further secured by the corpus of the Permanent School Fund of Texas. (See "THE BONDS – Security", "STATE AND LOCAL FUNDING OF SCHOOL DISTRICTS IN TEXAS", "CURRENT PUBLIC SCHOOL FINANCE SYSTEM" and "APPENDIX E - THE PERMANENT SCHOOL FUND GUARANTEE PROGRAM").

**Optional Redemption** 

The Bonds maturing on or after February 15, 2035 are subject to redemption at the option of the District in whole or in part on August 15, 2034 or any date thereafter, at a price equal to the principal amount thereof, plus accrued interest to the date of redemption. (See "THE BONDS - Optional Redemption").

Permanent School Fund Guarantee

The District has received conditional approval from the Texas Education Agency for the payment of the Bonds to be guaranteed under the Permanent School Fund Guarantee Program (defined herein), which guarantee will automatically become effective when the Attorney General of Texas approves the Bonds. (See "THE BONDS – Permanent School Fund Guarantee" and "APPENDIX E - THE PERMANENT SCHOOL FUND GUARANTEE PROGRAM.")

Rating

The Bonds are rated "Aaa" by Moody's Investors Service, Inc. ("Moody's") based upon the guaranteed repayment thereof under the Permanent School Fund Guarantee Program (as defined herein) of the Texas Education Agency. The District's unenhanced, underlying rating, including the Bonds, is "Aa3" by Moody's. (See "APPENDIX E - THE PERMANENT SCHOOL FUND GUARANTEE PROGRAM – Ratings of Bonds Guaranteed Under the Guarantee Program" and "RATING" herein.)

**Tax Matters** 

In the opinion of Bond Counsel for the District, interest on the Bonds is excludable from gross income for federal income tax purposes, subject to the matters described under "TAX MATTERS" herein, including the alternative minimum tax on certain corporations. (See "TAX MATTERS" and Appendix C - "Form of Legal Opinion of Bond Counsel.")

**Payment Record** 

The District has never defaulted on the payment of its bonded indebtedness.

**Legal Opinion** 

Delivery of the Bonds is subject to the approval by the Attorney General of the State of Texas and the rendering of an opinion as to legality by McCall, Parkhurst & Horton L.L.P., Dallas, Texas, Bond Counsel.

**Delivery** 

When issued, anticipated to be on or about November 26, 2024.

#### INTRODUCTORY STATEMENT

This Official Statement (the "Official Statement"), which includes the cover page, Schedule I and the Appendices attached hereto, has been prepared by the Bullard Independent School District (the "District"), a political subdivision of the State of Texas (the "State") located in Smith and Cherokee Counties, Texas, in connection with the offering by the District of its Unlimited Tax Refunding Bonds, Series 2024 (the "Bonds") identified on page ii hereof.

All financial and other information presented in this Official Statement has been provided by the District from its records, except for information expressly attributed to other sources. The presentation of information, including tables of receipts from taxes and other sources, is intended to show recent historic information, and is not intended to indicate future or continuing trends in the financial position or other affairs of the District. No representation is made that past experience, as is shown by that financial and other information, will necessarily continue or be repeated in the future.

There follows in this Official Statement descriptions of the Bonds and the Bond Order (defined below) adopted by the Board of Trustees of the District (the "Board") on October 21, 2024 authorizing the issuance of the Bonds and certain other information about the District and its finances. All descriptions of documents contained herein are only summaries and are qualified in their entirety by reference to each such document. Copies of such documents may be obtained upon request by writing the Bullard Independent School District, 1426B South Houston, Bullard, Texas 75757 and, during the offering period, from the Financial Advisor, SAMCO Capital Markets, Inc., 5800 Granite Parkway, Suite 210, Plano, Texas 75024 by electronic mail or upon payment of reasonable copying, mailing, and handling charges.

This Official Statement speaks only as of its date, and the information contained herein is subject to change. A copy of this Official Statement relating to the Bonds will be submitted by the Purchaser of the Bonds to the Municipal Securities Rulemaking Board, and will be available through its Electronic Municipal Market Access system. See "CONTINUING DISCLOSURE OF INFORMATION" for a description of the District's undertaking to provide certain information on a continuing basis.

# **PLAN OF FINANCING**

# **Purpose**

Proceeds from the sale of the Bonds will be utilized to (i) refund certain of the District's currently outstanding indebtedness as disclosed in Schedule I hereto (the "Refunded Bonds") for debt service savings and (ii) pay the costs of issuance of the Bonds.

#### Refunded Bonds

The Bond Order provides that from a portion of the proceeds of the sale of the Bonds to the Purchaser, the District will deposit with BOKF, NA, Dallas, Texas, the escrow agent for the Refunded Bonds (the "Escrow Agent"), an amount, together with other lawfully available funds of the District which will be sufficient to accomplish the discharge and final payment of the Refunded Bonds on their applicable redemption dates (the "Redemption Dates") as shown on Schedule I hereto. Such funds will be held by the Escrow Agent in an escrow account (the "Escrow Fund") in cash and invested in U.S. Treasury securities ("Defeasance Securities") until the applicable Redemption Date for the Refunded Bonds. Such maturing principal of and interest on the Defeasance Securities will not be available to pay the Bonds. SAMCO Capital Markets, Inc., in its capacity as Financial Advisor to the District, will certify as to the sufficiency of the amounts initially deposited with the Escrow Agent to pay the principal of and interest on the Refunded Bonds on the applicable Redemption Date (the "Sufficiency Certificate"). Under the Escrow Agreement, the Escrow Fund is irrevocably pledged to the payment of principal of and interest on the Refunded Bonds.

By the deposit of cash and Defeasance Securities with the Escrow Agent pursuant to the Escrow Agreement, the District will have effected the defeasance of the Refunded Bonds pursuant to the terms of Chapter 1207, Texas Government Code, as amended ("Chapter 1207") and the bond orders authorizing the issuance of the Refunded Bonds. It is the opinion of Bond Counsel that as a result of such deposit, and in reliance on the Sufficiency Certificate, the Refunded Bonds will be outstanding only for the purpose of receiving payments from the Defeasance Securities and cash held for such purpose by the Escrow Agent, and the Refunded Bonds will not be deemed as being outstanding obligations of the District, payable from the sources and secured in the manner provided in the orders authorizing their issuance or for any other purpose, and the District will have no further responsibility with respect to amounts available in the Escrow Fund for the payment of the Refunded Bonds. Upon their defeasance, the payment of the Refunded Bonds will no longer be guaranteed by the Permanent School Fund of Texas.

# Sources and Uses of Funds

Sources

The proceeds from the sale of the Bonds will be applied approximately as follows:

**Total Uses of Funds** 

O041000		
Par Amount of Bonds	\$	27,825,000.00
Reoffering Premium		2,059,249.45
Accrued Interest		91,777.78
Total Sources of Funds	\$	29,976,027.23
Uses	<del>-</del>	
Deposit to Escrow Fund	\$	29,659,900.19
Costs of Issuance		175,136.46
Purchaser's Discount		49,212.80
Deposit to Interest and Sinking Fund (Accrued Interest)		91.777.78

#### THE BONDS

29,976,027.23

# **Authorization**

The Bonds are being issued in the principal amount of \$27,825,000 pursuant to the Constitution and general laws of the State, including particularly Chapters 1207 and 1371, Texas Government Code (together, the "Act"), as amended, and the order (the "Bond Order") adopted on October 21, 2024 by the Board, which authorizes the issuance of the Bonds. As permitted by the provisions of the Act, the Board, in the Bond Order, delegated the authority to certain District officials, each a "Pricing Officer", to execute a pricing certificate (the "Pricing Certificate") establishing the pricing terms for the Bonds (the Pricing Certificate and the Bond Order are collectively referred to herein as the "Order"). The Pricing Certificate was executed by the Pricing Officer on October 28, 2024, which completed the sale of the Bonds.

#### **General Description**

The Bonds are dated November 1, 2024 (the "Dated Date") and will bear interest from the Dated Date. The Bonds will mature on the dates and in the principal amounts set forth on page ii of this Official Statement. Interest on the Bonds will be computed on the basis of a 360-day year of twelve 30-day months, and is payable on February 15, 2025 and on each August 15 and February 15 thereafter until stated maturity or prior redemption.

The Bonds will be issued only as fully registered bonds. The Bonds will be issued in the denominations of \$5,000 of principal or any integral multiple thereof within a maturity.

Interest on the Bonds is payable by check mailed on or before each interest payment date by the Paying Agent/Registrar, initially, BOKF, NA, Dallas, Texas, to the registered owner at the last known address as it appears on the Paying Agent/Registrar's registration books on the Record Date (as defined herein) or by such other customary banking arrangement acceptable to the Paying Agent/Registrar and the registered owner to whom interest is to be paid, provided, however, that such person shall bear all risk and expense of such other arrangements. Principal of the Bonds will be payable only upon presentation of such Bonds at the corporate trust office of the Paying Agent/Registrar at stated maturity or redemption prior to maturity. So long as the Bonds are registered in the name of CEDE & CO. or other nominee for The Depository Trust Company, New York, New York ("DTC"), payments of principal of and interest on the Bonds will be made as described in "BOOK-ENTRY-ONLY SYSTEM" herein.

If the date for any payment on the Bonds is a Saturday, Sunday, legal holiday or a day on which banking institutions in the city where the Paying Agent/Registrar is located are authorized by law or executive order to close, then the date for such payment shall be the next succeeding day which is not a Saturday, Sunday, legal holiday or a day on which banking institutions are authorized to close; and payment on such date shall have the same force and effect as if made on the original date payment was due.

# **Optional Redemption**

The Bonds maturing on or after, February 15, 2035 are subject to redemption, at the option of the District, in whole or in part, in principal amounts of \$5,000 or integral multiples thereof, on August 15, 2034 or any date thereafter, at a price equal to the principal amount thereof, plus accrued interest to the date of redemption. If less than all of the Bonds are to be redeemed, the District shall determine the amounts and maturities thereof to be redeemed and shall direct the Paying Agent/Registrar to select by lot the Bonds, or portions thereof, to be redeemed. Not less than 30 days prior to a redemption date for the Bonds, the District shall cause a notice of redemption to be sent by United States mail, first class, postage prepaid, to each registered owner of a Bond to be redeemed, in whole or in part, at the address of the registered owner appearing on the registration books of the Paying Agent/Registrar at the close of business on the business day next preceding the date of mailing such notice.

#### Security

The Bonds are direct obligations of the District and are payable as to both principal and interest from an ad valorem tax annually levied, without legal limit as to rate or amount, on all taxable property within the District. The District has received conditional approval from the Texas Education Agency for the payment of the Bonds to be guaranteed under the State of Texas Permanent School Fund Guarantee Program (hereinafter defined), which guarantee will automatically become effective when the Attorney General of Texas approves the Bonds. (See "STATE AND LOCAL FUNDING OF SCHOOL DISTRICTS IN TEXAS", "CURRENT PUBLIC SCHOOL FINANCE SYSTEM" and "APPENDIX E - THE PERMANENT SCHOOL FUND GUARANTEE PROGRAM").

# **Permanent School Fund Guarantee**

In connection with the sale of the Bonds, the District has received conditional approval from the Commissioner of Education of the TEA for the guarantee of the Bonds under the Permanent School Fund Guarantee Program (Chapter 45, Subchapter C, of the Texas Education Code, as amended). Subject to meeting certain conditions discussed under the heading "APPENDIX E - THE PERMANENT SCHOOL FUND GUARANTEE PROGRAM" herein, the Bonds will be absolutely and unconditionally guaranteed by the corpus of the Permanent School Fund of the State of Texas. In the event of a payment default by the District, registered owners will receive all payments due from the corpus of the Permanent School Fund.

In the event the District defeases any of the Bonds, the payment of such defeased Bonds will cease to be guaranteed by the Permanent School Fund Guarantee. See "APPENDIX E - THE PERMANENT SCHOOL FUND GUARANTEE PROGRAM" and "REGISTERED OWNERS' REMEDIES" herein.

# Legality

The Bonds are offered when, as and if issued, subject to the approval of legality by the Attorney General of the State of Texas and the approval of certain legal matters by McCall, Parkhurst & Horton L.L.P., Dallas, Texas, Bond Counsel. (See "LEGAL MATTERS" and "Appendix C - Form of Legal Opinion of Bond Counsel").

# **Payment Record**

The District has never defaulted on the payment of its bonded indebtedness.

# **Amendments**

In the Order, the District has reserved the right to amend the Order without the consent of any holder for the purpose of amending or supplementing the Order to (i) cure any ambiguity, defect or omission therein that does not materially adversely affect the interests of the holders, (ii) grant additional rights or security for the benefit of the holders, (iii) add events of default as shall not be inconsistent with the provisions of the Order that do not materially adversely affect the interests of the holders, (iv) qualify the Order under the Trust Indenture Act of 1939, as amended, or corresponding provisions of federal laws from time to time in effect or (v) make such other provisions in regard to matters or questions arising under the Order that are not inconsistent with the provisions thereof and which, in the opinion of Bond Counsel for the District, do not materially adversely affect the interests of the holders.

The Order further provides that the majority of owners of the Bonds shall have the right from time to time to approve any amendment not described above to the Order if it is deemed necessary or desirable by the District; provided, however, that without the consent of 100% of the holders in principal amount of the then outstanding Bonds so affected, no amendment may be made for the purpose of: (i) making any change in the maturity of any of the outstanding Bonds; (ii) reducing the rate of interest borne by any of the outstanding Bonds; (iii) reducing the amount of the principal payable on any outstanding Bonds; (iv) modifying the terms of payment of principal or interest on outstanding Bonds or imposing any condition with respect to such payment; or (v) changing the minimum percentage of the principal amount of the Bonds necessary for consent to such amendment. Reference is made to the Order for further provisions relating to the amendment thereof.

# **Defeasance**

The Order provides for the defeasance of the Bonds when payment of the principal amount of the Bonds plus interest accrued on the Bonds to their due date (whether such due date be by reason of stated maturity or otherwise), is provided by irrevocably depositing with a paying agent, or other authorized escrow agent, in trust (1) lawful money of the United States of America in an amount sufficient to make such payment and/or (2) Defeasance Securities, that will mature as to principal and interest in such amounts and at such times to insure the availability, without reinvestment, of sufficient money to provide for such payment, and all necessary and proper fees, compensation and expenses of the paying agent for the Bonds, and thereafter the District will have no further responsibility with respect to amounts available to such paying agent (or other financial institution permitted by applicable law) for the payment of such defeased Bonds, including any insufficiency therein caused by the failure of such paying agent (or other financial institution permitted by applicable law) to receive payment when due on the Defeasance Securities. The District has additionally reserved the right, subject to satisfying the requirements of (1) and (2) above, to substitute other Defeasance Securities originally deposited, to reinvest the uninvested moneys on deposit for such defeasance and to withdraw for the benefit of the District moneys in excess of the amount required for such defeasance. The Order provides that "Defeasance Securities" means any securities and obligations now or hereafter authorized by State law that are eligible to refund, defease or otherwise discharge obligations such as the Bonds. Current State law permits defeasance with the following types of securities: (a) direct, noncallable obligations of the United States of America, including obligations that are unconditionally guaranteed by the United States of America, including obligations that are unconditionally guaranteed or insured by the agency or instrument

Upon such deposit as described above, such Bonds shall no longer be regarded to be outstanding or unpaid. After firm banking and financial arrangements for the discharge and final payment of the Bonds have been made as described above, all rights of the District to initiate proceedings to call the Bonds for redemption or take any other action amending the terms of the Bonds are extinguished, provided, however, the District has reserved the option, to be exercised at the time of the defeasance of the Bonds, to call for redemption at an earlier date those Bonds which have been defeased to their maturity date, if the District (i) in the proceedings providing for the firm banking and financial arrangements, expressly reserves the right to call the Bonds for redemption, (ii) gives notice of the reservation of that right to the owners of the Bonds immediately following the making of the firm banking and financial arrangements, and (iii) directs that notice of the reservation be included in any redemption notices that it authorizes.

Defeasance of the Bonds will automatically cancel the Permanent School Fund Guarantee with respect to those defeased Bonds.

#### **REGISTERED OWNERS' REMEDIES**

The Order establishes specific events of default with respect to the Bonds, and provides that if the District defaults in the payment of principal or interest on the Bonds when due, or defaults in the observation or performance of any other covenants, conditions, or obligations set forth in the Order and the continuation thereof for a period of 60 days after notice of default is given by the District by any owner, the registered owners may seek a writ of mandamus to compel District officials to carry out their legally imposed duties with respect to the Bonds, if there is no other available remedy at law to compel performance of the Bonds or the Order covenants and the District's obligations are not uncertain or disputed. The issuance of a writ of mandamus is controlled by equitable principles and rests with the discretion of the court, but may not be arbitrarily refused. There is no acceleration of maturity of the Bonds in the event of default and, consequently, the remedy of mandamus may have to be relied upon from year to year. The Order does not provide for the appointment of a trustee to represent the interest of the bondholders upon any failure of the District to perform in accordance with the terms of the Order, or upon any other condition and accordingly all legal actions to enforce such remedies would have to be undertaken at the initiative of, and be financed by, the registered owners. The Texas Supreme Court has ruled in Tooke v. City of Mexia, 197 S.W.3d 325 (Tex. 2006), that a waiver of sovereign immunity in a contractual dispute must be provided for by statute in "clear and unambiguous" language. Chapter 1371, Texas Government Code, as amended ("Chapter 1371"), which pertains to the issuance of public securities by issuers such as the District, permits the District to waive sovereign immunity in the proceedings authorizing the issuance of the Bonds. Notwithstanding its reliance upon the provisions of Chapter 1371 in connection with the issuance of the Bonds (see "THE BONDS - Authorization and Purpose" herein), the District has not waived the defense of sovereign immunity with respect thereto. Because it is unclear whether the Texas legislature has effectively waived the District's sovereign immunity from a suit for money damages outside of Chapter 1371, bondholders may not be able to bring such a suit against the District for breach of the Bonds or Order covenants. Even if a judgment against the District could be obtained, it could not be enforced by direct levy and execution against the District's property. Further, the registered owners cannot themselves foreclose on property within the District or sell property within the District to enforce the tax lien on taxable property to pay the principal of and interest on the Bonds. Furthermore, the District is eligible to seek relief from its creditors under Chapter 9 of the U.S. Bankruptcy Code ("Chapter 9"). Although Chapter 9 provides for the recognition of a security interest represented by a specifically pledged source of revenues, the pledge of ad valorem taxes in support of a general obligation of a bankrupt entity is not specifically recognized as a security interest under Chapter 9. Chapter 9 also includes an automatic stay provision that would prohibit, without Bankruptcy Court approval, the prosecution of any other legal action by creditors or bondholders of an entity which has sought protection under Chapter 9. Therefore, should the District avail itself of Chapter 9 protection from creditors, the ability to enforce would be subject to the approval of the Bankruptcy Court (which could require that the action be heard in Bankruptcy Court instead of other federal or state court); and the Bankruptcy Code provides for broad discretionary powers of a Bankruptcy Court in administering any proceeding brought before it. See "APPENDIX E - THE PERMANENT SCHOOL FUND GUÁRANTEE PROGRAM" herein for a description of the procedures to be followed for payment of the Bonds by the Permanent School Fund in the event the District fails to make a payment on the Bonds when due. The opinion of Bond Counsel will note that all opinions relative to the enforceability of the Order and the Bonds are qualified with respect to the customary rights of debtors relative to their creditors by general principles of equity which permit the exercise of judicial discretion.

#### **BOOK-ENTRY-ONLY SYSTEM**

This section describes how ownership of the Bonds is to be transferred and how the principal of, premium, if any, and interest on the Bonds are to be paid to and credited by DTC while the Bonds are registered in its nominee name. The information in this section concerning DTC and the Book-Entry-Only System has been provided by DTC for use in disclosure documents such as this Official Statement. The District, the Financial Advisor and the Purchaser believe the source of such information to be reliable, but take no responsibility for the accuracy or completeness thereof.

The District cannot and does not give any assurance that (1) DTC will distribute payments of debt service on the Bonds, or any notices, to Direct Participants, (2) DTC or others will distribute debt service payments paid to DTC or its nominee (as the registered owner of the Bonds) or any notices, to the Beneficial Owners, or that they will do so on a timely basis, or (3) DTC will serve and act in the manner described in this Official Statement. The current rules applicable to DTC are on file with the United States Securities and Exchange Commission, and the current procedures of DTC to be followed in dealing with Direct Participants are on file with DTC.

DTC will act as securities depository for the Bonds. The Bonds will be issued as fully-registered securities registered in the name of Cede & Co. (DTC's partnership nominee) or such other name as may be requested by an authorized representative of DTC. One fully-registered Bond certificate will be issued for each maturity of the Bonds, each in the aggregate principal amount of such maturity, and will be deposited with DTC.

DTC, the world's largest securities depository, is a limited-purpose trust company organized under the New York Banking Law, a "banking organization" within the meaning of the New York Banking Law, a member of the Federal Reserve System, a "clearing corporation" within the meaning of the New York Uniform Commercial Code, and a "clearing agency" registered pursuant to the provisions of Section 17A of the Securities Exchange Act of 1934. DTC holds and provides asset servicing for over 3.5 million issues of U.S. and non-U.S. equity issues, corporate and municipal debt issues, and money market instruments (from over 100 countries) that DTC's participants ("Direct Participants") deposit with DTC. DTC also facilitates the post-trade settlement among Direct Participants of sales and other securities transactions in deposited Securities, through electronic computerized book-entry transfers and pledges between Direct Participants' accounts. This eliminates the need for physical movement of securities certificates. Direct Participants include both U.S. and non-U.S. securities brokers and dealers, banks, trust companies, clearing corporations, and certain other organizations. DTC is a wholly-owned subsidiary of The Depository Trust & Clearing Corporation ("DTCC"). DTCC is the holding company for DTC, National Securities Clearing Corporation and Fixed Income Clearing Corporation, all of which are registered clearing agencies. DTCC is owned by the users of its regulated subsidiaries. Access to the DTC system is also available to others such as both U.S. and non-U.S. securities brokers and dealers, banks, trust companies, and clearing corporations that clear through or maintain a custodial relationship with a Direct Participant, either directly or indirectly ("Indirect Participants"). DTC has a S&P Global Ratings rating of AA+. The DTC Rules applicable to its Participants are on file with the United States Securities and Exchange Commission. More information about DTC can be found at www.dtcc.com.

Purchases of Bonds under the DTC system must be made by or through Direct Participants, which will receive a credit for the Bonds on DTC's records. The ownership interest of each actual purchaser of each Bond ("Beneficial Owner") is in turn to be recorded on the Direct and Indirect Participants' records. Beneficial Owners will not receive written confirmation from DTC of their purchase. Beneficial Owners are, however, expected to receive written confirmations providing details of the transaction, as well as periodic statements of their holdings, from the Direct or Indirect Participant through which the Beneficial Owner entered into the transaction. Transfers of ownership interests in the Bonds are to be accomplished by entries made on the books of Direct and Indirect Participants acting on behalf of Beneficial Owners. Beneficial Owners will not receive certificates representing their ownership interests in Bonds, except in the event that use of the Book-Entry-Only System for the Bonds is discontinued.

To facilitate subsequent transfers, all Bonds deposited by Direct Participants with DTC are registered in the name of DTC's partnership nominee, Cede & Co., or such other name as may be requested by an authorized representative of DTC. The deposit of Bonds with DTC and their registration in the name of Cede & Co. or such other DTC nominee do not effect any change in beneficial ownership. DTC has no knowledge of the actual Beneficial Owners of the Bonds; DTC's records reflect only the identity of the Direct Participants to whose accounts such Bonds are credited, which may or may not be the Beneficial Owners. The Direct and Indirect Participants will remain responsible for keeping account of their holdings on behalf of their customers.

Conveyance of notices and other communications by DTC to Direct Participants, by Direct Participants to Indirect Participants, and by Direct Participants and Indirect Participants to Beneficial Owners will be governed by arrangements among them, subject to any statutory or regulatory requirements as may be in effect from time to time. Beneficial Owners of Bonds may wish to take certain steps to augment the transmission to them of notices of significant events with respect to the Bonds, such as, tenders, defaults, and proposed amendments to the Bond documents. For example, Beneficial Owners of Bonds may wish to ascertain that the nominee holding the Bonds for their benefit has agreed to obtain and transmit notices to Beneficial Owners. In the alternative, Beneficial Owners may wish to provide their names and addresses to the registrar and request that copies of notices be provided directly to them.

Redemption notices shall be sent to DTC. If less than all of the Bonds within a maturity are being redeemed, DTC's practice is to determine by lot the amount of the interest of each Direct Participant in such maturity to be redeemed.

Neither DTC nor Cede & Co. (nor any other DTC nominee) will consent or vote with respect to Bonds unless authorized by a Direct Participant in accordance with DTC's procedures. Under its usual procedures, DTC mails an Omnibus Proxy to The District as soon as possible after the record date. The Omnibus Proxy assigns Cede & Co.'s consenting or voting rights to those Direct Participants to whose accounts Bonds are credited on the record date (identified in a listing attached to the Omnibus Proxy).

All payments on the Bonds will be made to Cede & Co., or such other nominee as may be requested by an authorized representative of DTC. DTC's practice is to credit Direct Participants' accounts upon DTC's receipt of funds and corresponding detail information from the District or the Paying Agent/Registrar, on payable date in accordance with their respective holdings shown on DTC's records. Payments by Participants to Beneficial Owners will be governed by standing instructions and customary practices, as is the case with securities held for the accounts of customers in bearer form or registered in "street name," and will be the responsibility of such Participant and not of DTC, the Paying Agent/Registrar, or the District, subject to any statutory or regulatory requirements as may be in effect from time to time. All payments with respect to the Bonds to Cede & Co. (or such other nominee as may be requested by an authorized representative of DTC) are the responsibility of the District or the Paying Agent/Registrar, disbursement of such payments to Direct Participants will be the responsibility of DTC, and disbursement of such payments to the Beneficial Owners will be the responsibility of Direct and Indirect Participants.

DTC may discontinue providing its services as depository with respect to the Bonds at any time by giving reasonable notice to the District or the Paying Agent/Registrar. Under such circumstances, in the event that a successor depository is not obtained, physical Bond certificates are required to be printed and delivered to Bondholders.

The District may decide to discontinue use of the system of book-entry-only transfers through DTC (or a successor securities depository). In that event, physical Bond certificates will be printed and delivered.

The information in this section concerning DTC and DTC's Book-Entry-Only System has been obtained from sources that the District believes to be reliable, but none of the District, the Financial Advisor, or the Purchaser take any responsibility for the accuracy thereof.

#### Use of Certain Terms in Other Sections of this Official Statement

In reading this Official Statement it should be understood that while the Bonds are in the Book-Entry-Only System, references in other sections of this Official Statement to registered owners should be read to include the person for which the Direct or Indirect Participant acquires an interest in the Bonds, but (i) all rights of ownership must be exercised through DTC and the Book-Entry-Only System, and (ii) except as described above, notices that are to be given to registered owners under the Order will be given only to DTC.

# REGISTRATION, TRANSFER AND EXCHANGE

# Paying Agent/Registrar

The initial Paying Agent/Registrar for the Bonds is BOKF, NA, Dallas, Texas. In the Order, the District covenants to maintain and provide a Paying Agent/Registrar until the Bonds are duly paid.

# Successor Paying Agent/Registrar

Provision is made in the Order for replacing the Paying Agent/Registrar. If the District replaces the Paying Agent/Registrar, such Paying Agent/Registrar shall, promptly upon the appointment of a successor, deliver the Paying Agent/Registrar's records to the successor Paying Agent/Registrar, and the successor Paying Agent/Registrar shall act in the same capacity as the previous Paying Agent/Registrar. Any successor Paying Agent/Registrar selected by the District shall be a commercial bank or trust company organized under the laws of the United States or any state or other entity duly qualified and legally authorized to serve and perform the duties of the Paying Agent/Registrar for the Bonds. Upon any change in the Paying Agent/Registrar for the Bonds, the District has agreed to promptly cause a written notice thereof to be sent to each registered owner of the Bonds by United States mail, first-class, postage prepaid, which notice shall also give the address of the new Paying Agent/Registrar.

# Initial Registration

Definitive Bonds will be initially registered and delivered only to CEDE & CO., the nominee of DTC pursuant to the Book-Entry-Only System described herein.

#### **Future Registration**

In the event the Book-Entry-Only System is discontinued, the Bonds may be transferred, registered and assigned on the registration books only upon presentation and surrender of the Bonds to the Paying Agent/Registrar, and such registration and transfer shall be without expense or service charge to the registered owner, except for any tax or other governmental charges required to be paid with respect to such registration and transfer. A Bond may be assigned by the execution of an assignment form on the Bonds or by other instrument of transfer and assignment acceptable to the Paying Agent/Registrar. A new Bond or Bonds will be delivered by the Paying Agent/Registrar in lieu of the Bond or Bonds being transferred or exchanged at the corporate trust office of the Paying Agent/Registrar, or sent by United States registered mail to the new registered owner at the registered owner's request, risk and expense. To the extent possible, new Bonds issued in an exchange or transfer of Bonds will be delivered to the registered owner or assignee of the registered owner in not more than three (3) business days after the receipt of the Bonds to be canceled in the exchange or transfer and the written instrument of transfer or request for exchange duly executed by the registered owner or his duly authorized agent, in form satisfactory to the Paying Agent/Registrar. New Bonds registered and delivered in an exchange or transfer shall be in authorized denominations and for a like aggregate principal amount as the Bonds surrendered for exchange or transfer.

# **Record Date For Interest Payment**

The record date ("Record Date") for determining the person to whom the interest on the Bonds is payable on any interest payment date means the close of business on the last business day of the next preceding month. In the event of a non-payment of interest on a scheduled payment date, and for 30 days thereafter, a new record date for such interest payment (a "Special Record Date") will be established by the Paying Agent/Registrar, if and when funds for the payment of such interest have been received from the District. Notice of the Special Record Date and of the scheduled payment date of the past due interest (the "Special Payment Date" which shall be 15 days after the Special Record Date) shall be sent at least five business days prior to the Special Record Date by United States mail, first class, postage prepaid, to the address of each registered owner of a Bond appearing on the books of the Paying Agent/Registrar at the close of business on the last business day next preceding the date of mailing of such notice.

# **Limitation on Transfer of Bonds**

The Paying Agent/Registrar shall not be required to make any such transfer, conversion or exchange (i) during the period commencing with the close of business on any Record Date and ending with the opening of business on the next following principal or interest payment date or (ii) with respect to any Bond or any portion thereof called for redemption prior to maturity, within 45 days prior to its redemption date; provided, however, that such limitation shall not apply to uncalled portions of a Bond redeemed in part.

# **Replacement Bonds**

If any Bond is mutilated, destroyed, stolen or lost, a new Bond in the same principal amount as the Bond so mutilated, destroyed, stolen or lost will be issued. In the case of a mutilated Bond, such new Bond will be delivered only upon surrender and cancellation of such mutilated Bond. In the case of any Bond issued in lieu of and substitution for a Bond which has been destroyed, stolen or lost, such new Bond will be delivered only (a) upon filing with the District and the Paying Agent/Registrar a certificate to the effect that such Bond has been destroyed, stolen or lost and proof of the ownership thereof, and (b) upon furnishing the District and the Paying Agent/Registrar with indemnity satisfactory to them. The person requesting the authentication and delivery of a new Bond must pay such expenses as the Paying Agent/Registrar may incur in connection therewith.

# THE PERMANENT SCHOOL FUND GUARANTEE PROGRAM

Subject to satisfying certain conditions, the payment of the Bonds will be guaranteed by the corpus of the Permanent School Fund of the State of Texas. In the event of default, registered owners will receive all payments due on the Bonds from the Permanent

School Fund, and the Charter District Bond Guarantee Reserve would be the first source to pay debt service if a charter school was unable to make such payment. See "Appendix E – THE PERMANENT SCHOOL FUND GUARANTEE PROGRAM" for pertinent information regarding the Permanent School Fund Guarantee Program. The disclosure regarding the Permanent School Fund Guarantee Program in Appendix E is incorporated herein and made a part hereof for all purposes.

#### STATE AND LOCAL FUNDING OF SCHOOL DISTRICTS IN TEXAS

# Litigation Relating to the Texas Public School Finance System

On seven occasions in the last thirty years, the Texas Supreme Court (the "Court") has issued decisions assessing the constitutionality of the Texas public school finance system (the "Finance System"). The litigation has primarily focused on whether the Finance System, as amended by the Texas Legislature (the "Legislature") from time to time (i) met the requirements of article VII, section 1 of the Texas Constitution, which requires the Legislature to "establish and make suitable provision for the support and maintenance of an efficient system of public free schools," or (ii) imposed a statewide ad valorem tax in violation of article VIII, section 1-e of the Texas Constitution because the statutory limit on property taxes levied by school districts for maintenance and operation purposes had allegedly denied school districts meaningful discretion in setting their tax rates. In response to the Court's previous decisions, the Legislature enacted multiple laws that made substantive changes in the way the Finance System is funded in efforts to address the prior decisions declaring the Finance System unconstitutional.

On May 13, 2016, the Court issued its opinion in the most recent school finance litigation, *Morath v. The Texas Taxpayer & Student Fairness Coal.*, 490 S.W.3d 826 (Tex. 2016) ("*Morath*"). The plaintiffs and intervenors in the case had alleged that the Finance System, as modified by the Legislature in part in response to prior decisions of the Court, violated article VII, section 1 and article VIII, section 1-e of the Texas Constitution. In its opinion, the Court held that "[d]espite the imperfections of the current school funding regime, it meets minimum constitutional requirements." The Court also noted that:

Lawmakers decide if laws pass, and judges decide if those laws pass muster. But our lenient standard of review in this policy-laden area counsels modesty. The judicial role is not to second-guess whether our system is optimal, but whether it is constitutional. Our Byzantine school funding "system" is undeniably imperfect, with immense room for improvement. But it satisfies minimum constitutional requirements.

# Possible Effects of Changes in Law on District Bonds

The Court's decision in *Morath* upheld the constitutionality of the Finance System but noted that the Finance System was "undeniably imperfect". While not compelled by the *Morath* decision to reform the Finance System, the Legislature could enact future changes to the Finance System. Any such changes could benefit or be a detriment to the District. If the Legislature enacts future changes to, or fails adequately to fund the Finance System, or if changes in circumstances otherwise provide grounds for a challenge, the Finance System could be challenged again in the future. In its 1995 opinion in *Edgewood Independent School District v. Meno*, 917 S.W.2d 717 (Tex. 1995), the Court stated that any future determination of unconstitutionality "would not, however, affect the district's authority to levy the taxes necessary to retire previously issued bonds, but would instead require the Legislature to cure the system's unconstitutionality in a way that is consistent with the Contract Clauses of the U.S. and Texas Constitutions" (collectively, the "Contract Clauses"), which prohibit the enactment of laws that impair prior obligations of contracts.

Although, as a matter of law, the Bonds, upon issuance and delivery, will be entitled to the protections afforded previously existing contractual obligations under the Contract Clauses, the District can make no representations or predictions concerning the effect of future legislation, or any litigation that may be associated with such legislation, on the District's financial condition, revenues or operations. While the enactment of future legislation to address school funding in Texas could adversely affect the financial condition, revenues or operations of the District, the District does not anticipate that the security for payment of the Bonds, specifically, the District's obligation to levy an unlimited debt service tax and any Permanent School Fund guarantee of the Bonds would be adversely affected by any such legislation. See "CURRENT PUBLIC SCHOOL FINANCE SYSTEM".

#### **CURRENT PUBLIC SCHOOL FINANCE SYSTEM**

# Overview

The following language constitutes only a summary of the Finance System. The information contained under the captions "CURRENT PUBLIC SCHOOL FINANCE SYSTEM" and "TAX RATE LIMITATIONS" is subject to change, and only reflects the District's understanding based on information available to the District as of the date of this Official Statement. For a more complete description of school finance and fiscal management in the State, reference is made to Chapters 43 through 49 of the Texas Education Code, as amended. Additionally, prospective investors are encouraged to review the Property Tax Code (as defined herein) for definitive requirements for the levy and collection of ad valorem taxes and the calculation of the defined tax rates.

Local funding is derived from collections of ad valorem taxes levied on property located within each school district's boundaries. School districts are authorized to levy two types of property taxes: a maintenance and operations ("M&O") tax to pay current expenses and an interest and sinking fund ("I&S") tax to pay debt service on bonds. School districts may not increase their M&O tax rate for the purpose of creating a surplus to pay debt service on bonds. School districts are prohibited from levying an M&O tax rate for the purpose of creating a surplus in M&O tax revenues to pay the district's debt service. Current law also requires school districts to demonstrate their ability to pay debt service on outstanding bonded indebtedness through the levy of an I&S tax at a rate not to exceed \$0.50 per \$100 of taxable value at the time bonds are issued. Once bonds are issued, however, school districts generally may levy an I&S tax sufficient to pay debt service on such bonds unlimited as to rate or amount (see "TAX RATE LIMITATIONS – I&S Tax Rate Limitations" herein). Because property values vary widely among school districts, the amount of local funding generated by school districts with the same I&S tax rate and M&O tax rate is also subject to wide variation; however, rate.

# 2025 Legislative Session

In close proximity to the closing of the Bonds, the 89<sup>th</sup> Texas legislative session will commence on January 14, 2025 and continue to June 2, 2025. During this time, the Texas Legislature may enact laws that materially affect the District and its finances. The District can make no prediction as to the outcome of this legislative session but intends to monitor applicable legislation related thereto.

# 2023 Regular and Special Legislative Sessions

The regular session of the 88th Texas Legislature began on January 10, 2023 and adjourned on May 29, 2023. The Texas Legislature (the "Legislature") meets in regular session in odd numbered years for 140 days. During the 88th Regular Session, the Legislature considered a general appropriations act and legislation affecting the Finance System and ad valorem taxation

procedures and exemptions, and investments, among other legislation affecting school districts and the administrative agencies that oversee school districts. Legislation enacted by the Legislature fully-funded the Foundation School Program for the 2023-2024 State fiscal biennium and increased the state guaranteed yield on the first \$0.08 cents of tax effort beyond a school district's Maximum Compressed Tax Rate (as defined herein) to \$126.21 per penny of tax effort per student in WADA (as defined herein) in 2024 (from \$98.56 in 2023) and \$129.52 per penny of tax effort per student in WADA in 2025. See "— State Funding for School Districts — Tier Two." The Legislature also provided for an increase in funding for the school safety allotment to \$10.00 (from \$9.72 in the prior year) per ADA (as defined herein) and \$15,000 per campus. The Legislature set aside approximately \$4,000,000,000 in additional funding for public education contingent on certain legislation passing in future special sessions. However, the Legislature did not take action on such funding during either the first, second or third called special sessions of the 88th Texas Legislature.

When the Legislature is not in session, the Governor may call one or more special sessions, at the Governor's discretion, each lasting no more than 30 days, and for which the Governor sets the agenda. The Governor has called and the Legislature has concluded four special sessions during the 88th Texas Legislature (such special sessions, together with the 88th Regular Session, the "2023 Legislative Sessions"). During the second called special session, legislation was passed, and at an election held in the State on November 7, 2023, voters approved a State constitutional amendment that (i) reduced the Maximum Compressed Tax Rate for school districts by approximately \$0.107 for the 2023-2024 school year; (ii) increased the amount of the mandatory school district general residential homestead exemption from ad valorem taxation from \$40,000 to \$100,000 and to hold districts harmless from certain M&O and I&S tax revenue losses associated with the increase in the mandatory homestead exemption; (iii) adjusted the amount of the limitation on school district ad valorem taxes imposed on the residence homesteads of the elderly or disabled to reflect increases in exemption amounts; (iv) prohibited school districts, cities and counties from repealing or reducing an optional homestead exemption that was granted in tax year 2022 (the prohibition expires on December 31, 2027); (v) established a three-year pilot program limiting growth in the taxable assessed value of non-residence homestead property valued at \$5,000,000 or less to 20 percent (school districts are not held harmless for any negative revenue impacts associated with such limits); (vi) excepted certain appropriations to pay for ad valorem tax relief from the constitutional limitation on the rate of growth of appropriations; and (vii) expanded the size of the governing body of an 15 appraisal district in a county with a population of more than 75,000 by adding elected directors and authorizing the Legislature to provide for a four-year term of office for a member of

The proclamation for the fourth called special session included the consideration of (i) "legislation relating to primary and secondary education, including the establishment of an education savings account program, the certification, compensation, and health coverage of certain public school employees, the public school finance system, special education in public schools, measures to support the education of public school students that include certain educational grant programs, reading instruction, and early childhood education, the provision of virtual education, and public school accountability;" and (ii) "legislation related to school safety measures and related state funding mechanisms." The session adjourned on December 5, 2023 without any action on these items. The Governor may call additional special sessions. During any additional called special session, the Legislature may enact laws that materially change current law as it relates to the funding of public schools, including the District. The District can make no representations or predictions regarding the scope of additional legislation that may be considered during any additional called special sessions or the potential impact of such legislation at this time.

#### **Local Funding for School Districts**

A school district's M&O tax rate is composed of two distinct parts: the "Tier One Tax Rate", which is the local M&O tax rate required for a school district to receive any part of the basic level of State funding (referred to herein as "Tier One") under the Foundation School Program, as further described below, and the "Enrichment Tax Rate", which is any local M&O tax effort in excess of its Tier One Tax Rate. Formulas for the State Compression Percentage and Maximum Compressed Tax Rate (each as described below) are designed to compress M&O tax rates in response to year-over-year increases in property values across the State and within a school district, respectively. The discussion in this subcaption "Local Funding For School Districts" is generally intended to describe funding provisions applicable to all school districts; however, there are distinctions in the funding formulas for school districts that generate local M&O tax revenues in excess of the school districts' funding entitlements, as further discussed under the subcaption "CURRENT PUBLIC SCHOOL FINANCE SYSTEM – Local Revenue Level In Excess of Entitlement" herein.

# State Compression Percentage

The State Compression Percentage is a statutorily-defined percentage of the rate of \$1.00 per \$100 that is used to determine a school district's Maximum Compressed Tax Rate (described below). The State Compression Percentage is the lesser of three alternative calculations: (1) 93% or a lower percentage set by appropriation for a school year; (2) a percentage determined by formula if the estimated total taxable property value of the State (as submitted annually to the State Legislature by the State Comptroller) has increased by at least 2.5% over the prior year; and (3) the prior year State Compression Percentage. For any year, the maximum State Compression Percentage is 93%. For the State fiscal year ending in 2024, the State Compression Percentage is set at 68.80%.

# Maximum Compressed Tax Rate

The Maximum Compressed Tax Rate (the "MCR") is the tax rate per \$100 of valuation of taxable property at which a school district must levy its Tier One Tax Rate to receive the full amount of the Tier One funding to which the school district is entitled. The MCR is equal to the lesser of two alternative calculations: (1) the school district's prior year MCR; or (2) a percentage determined by formula if the school district experienced a year-over-year increase in property value of at least 2.5% (if the increase in property value is less than 2.5%, then MCR is equal to the prior year MCR). However, each year the TEA shall evaluate the MCR for each school district in the State, and for any given year, if a school district's MCR is calculated to be less than 90% of any other school district's MCR for the current year, then the school district's MCR is instead equal to the school district's prior year MCR, until TEA determines that the difference between the school district's MCR and any other school district's MCR is not more than 10%. These compression formulas are intended to more closely equalize local generation of Tier One funding among districts with disparate tax bases and generally reduce the Tier One Tax Rates of school districts as property values increase. During the 2023 Legislative Session, took action to reduce the maximum MCR for the 2023-2024 school year. It established \$0.6680 as the maximum rate and \$0.6192 as the floor. The MCR for the 2024-2025 school year is \$0.6855 and the floor is \$0.6169.

# Tier One Tax Rate

A school district's Tier One Tax Rate is defined as a school district's M&O tax rate levied that does not exceed the school district's MCR.

#### Enrichment Tax Rate

The Enrichment Tax Rate is the number of cents a school district levies for M&O in excess of the Tier One Tax Rate, up to an additional \$0.17. The Enrichment Tax Rate is divided into two components: (i) "Golden Pennies" which are the first \$0.08 of tax effort in excess of a school district's Tier One Tax Rate; and (ii) "Copper Pennies" which are the next \$0.09 in excess of a school district's Tier One Tax Rate plus Golden Pennies.

School districts may levy an Enrichment Tax Rate at a level of their choice, subject to the limitations described under "TAX RATE LIMITATIONS – Public Hearing and Voter-Approval Tax Rate"; however to levy any of the Enrichment Tax Rate in a given year, a school district must levy a Tier One Tax Rate equal to the school district's MCR. Additionally, a school district's levy of Copper Pennies is subject to compression if the guaranteed yield (i.e., the guaranteed level of local tax revenue and State aid generated for each cent of tax effort) of Copper Pennies is increased from one year to the next (see "CURRENT PUBLIC SCHOOL FINANCE SYSTEM – State Funding for School Districts – Tier Two").

# State Funding for School Districts

State funding for school districts is provided through the two-tiered Foundation School Program, which guarantees certain levels of funding for school districts in the State. School districts are entitled to a legislatively appropriated guaranteed yield on their Tier One Tax Rate and Enrichment Tax Rate. When a school district's Tier One Tax Rate and Enrichment Tax Rate generate tax revenues at a level below the respective entitlement, the State will provide "Tier One" funding or "Tier Two" funding, respectively, to fund the difference between the school district's entitlements and the actual M&O revenues generated by the school district's respective M&O tax rates.

The first level of funding, Tier One, is the basic level of funding guaranteed to all school districts based on a school district's Tier One Tax Rate. Tier One funding may then be "enriched" with Tier Two funding. Tier Two provides a guaranteed entitlement for each cent of a school district's Enrichment Tax Rate, allowing a school district increase or decrease its Enrichment Tax Rate to supplement Tier One funding at a level of the school district's own choice. While Tier One funding may be used for the payment of debt service (except for school districts subject to the recapture provisions of Chapter 49 of the Texas Education Code, as discussed herein), and in some instances is required to be used for that purpose (see "TAX RATE LIMITATIONS – I&S Tax Rate Limitations"), Tier Two funding may not be used for the payment of debt service or capital outlay.

The current public school finance system also provides an Existing Debt Allotment ("EDA") to subsidize debt service on eligible outstanding school district bonds, an Instructional Facilities Allotment ("IFA") to subsidize debt service on newly issued bonds, and a New Instructional Facilities Allotment ("NIFA") to subsidize operational expenses associated with the opening of a new instructional facility. IFA primarily addresses the debt service needs of property-poor school districts. For the 2024-2025 State fiscal biennium, the State Legislature appropriated funds in the amount of \$1,072,511,740 for the EDA, IFA, and NIFA.

Tier One and Tier Two allotments represent the State's share of the cost of M&O expenses of school districts, with local M&O taxes representing the school district's local share. EDA and IFA allotments supplement a school district's local I&S taxes levied for debt service on eligible bonds issued to construct, acquire and improve facilities, provided that a school district qualifies for such funding and that the State Legislature makes sufficient appropriations to fund the allotments for a State fiscal biennium. Tier One and Tier Two allotments and existing EDA and IFA allotments are generally required to be funded each year by the State Legislature.

#### Tier One

Tier One funding is the basic level of funding guaranteed to a school district, consisting of a State-appropriated baseline level of funding (the "Basic Allotment") for each student in "Average Daily Attendance" (being generally calculated as the sum of student attendance for each State-mandated day of instruction divided by the number of State-mandated days of instruction, defined herein as "ADA"). The Basic Allotment is revised downward if a school district's Tier One Tax Rate is less than the State-determined threshold. The Basic Allotment is supplemented by additional State funds, allotted based upon the unique school district characteristics and demographics of students in ADA, to make up most of a school district's Tier One entitlement under the Foundation School Program.

The Basic Allotment for school districts with a Tier One Tax Rate equal to the school district's MCR, is \$6,160 for each student in ADA and is revised downward for school districts with a Tier One Tax Rate lower than the school district's MCR. The Basic Allotment is then supplemented for all school districts by various weights to account for differences among school districts and their student populations. Such additional allotments include, but are not limited to, increased funds for students in ADA who: (i) attend a qualified special education program, (ii) are diagnosed with dyslexia or a related disorder, (iii) are economically disadvantaged, or (iv) have limited English language proficiency. Additional allotments to mitigate differences among school districts include, but are not limited to: (i) a transportation allotment for mileage associated with transporting students who reside two miles or more from their home campus, (ii) a fast growth allotment (for school districts in the top 25% of enrollment growth relative to other school districts), (iii) a college, career and military readiness allotment to further Texas' goal of increasing the number of students who attain a post-secondary education or workforce credential, and (iv) a teacher incentive allotment to increase teacher compensation retention in disadvantaged or rural school districts. A school district's total Tier One funding, divided by \$6,160, is a school district's measure of students in "Weighted Average Daily Attendance" ("WADA"), which serves to calculate Tier Two funding.

The fast growth allotment weights change to 0.48 for districts in the top 40% of school districts for growth, 0.33 for districts in the middle 30% of school districts for growth and 0.18 for districts in the bottom 30% of school districts for growth. The fast growth allotment is limited to \$315 million for the 2023-2024 school year and \$320 million for the 2024-2025 school year.

#### Tier Two

Tier Two supplements Tier One funding and provides two levels of enrichment with different guaranteed yields (i.e., Golden Pennies and Copper Pennies) depending on the school district's Enrichment Tax Rate. Golden Pennies generate a guaranteed yield equal to the greater of (i) the local revenue per student in WADA per cent of tax effort available to a school district at the ninety-sixth (96th) percentile of wealth per student in WADA, or (ii) the Basic Allotment (or a greater amount as may be provided by appropriation) multiplied by 0.016. For the 2024-2025 State fiscal biennium, school districts are guaranteed a yield of \$126.21 per student in WADA in 2024 and \$129.52 per student WADA in 2025 for each Golden Penny levied. Copper Pennies generate a guaranteed yield per student in WADA equal to the school district's Basic Allotment (or a greater amount as may be provided by appropriation) multiplied by 0.008. For the 2024-2025 State fiscal biennium, school districts are guaranteed a yield of \$49.28 per student in WADA for each Copper Penny levied. For any school year in which the guaranteed yield of Copper Pennies per student in WADA exceeds the guaranteed yield of Copper Pennies per student in WADA for the preceding school year, a school district is required to reduce its Copper Pennies levied so as to generate no more revenue per student in WADA than was available to the school district for the preceding year.

# Existing Debt Allotment, Instruction Facilities Allotment, and New Instructional Facilities Allotment

The Foundation School Program also includes facilities funding components consisting of the IFA and the EDA, subject to legislative appropriation each State fiscal biennium. To the extent funded for a biennium, these programs assist school districts in funding facilities by, generally, equalizing a school district's I&S tax effort. The IFA guarantees each awarded school district a specified amount per student (the "IFA Yield") in State and local funds for each cent of I&S tax levied to pay the principal of and interest on eligible bonds issued to construct, acquire, renovate or improve instructional facilities. The IFA Yield has been \$35 since this program first began in 1997. New awards of IFA are only available if appropriated funds are allocated for such purpose by the State Legislature. To receive an IFA award, in years where new IFA awards are available, a school district must apply to the Commissioner in accordance with rules adopted by the TEA before issuing the bonds to be paid with IFA State assistance. The total amount of debt service assistance over a biennium for which a school district may be awarded is limited to the lesser of (1) the

actual debt service payments made by the school district in the biennium in which the bonds are issued; or (2) the greater of (a) \$100,000 or (b) \$250 multiplied by the number of students in ADA. The IFA is also available for lease-purchase agreements and refunding bonds meeting certain prescribed conditions. Once a school district receives an IFA award for bonds, it is entitled to continue receiving State assistance for such bonds without reapplying to the Commissioner. The guaranteed level of State and local funds per student percent of local tax effort applicable to the bonds may not be reduced below the level provided for the year in which the bonds were issued. For the 2024-2025 State fiscal biennium, the State Legislature did not appropriate any funds for new IFA awards; however, awards previously granted in years the State Legislature did appropriate funds for new IFA awards will continue to be funded.

State financial assistance is provided for certain existing eligible debt issued by school districts through the EDA program. The EDA guaranteed yield (the "EDA Yield") is the lesser of (i) \$40 per student in ADA or a greater amount for any year provided by appropriation; or (ii) the amount that would result in a total additional EDA of \$60 million more than the EDA to which school districts would have been entitled to if the EDA Yield were \$35. The portion of a school district's local debt service rate that qualifies for EDA assistance is limited to the first \$0.29 of its I&S tax rate (or a greater amount for any year provided by appropriation by the State Legislature). In general, a school district's bonds are eligible for EDA assistance if (i) the school district made payments on the bonds during the final fiscal year of the preceding State fiscal biennium, or (ii) the school district levied taxes to pay the principal of and interest on the bonds for that fiscal year. Each biennium, access to EDA funding is determined by the debt service taxes collected in the final year of the preceding biennium. A school district may not receive EDA funding for the principal and interest on a series of otherwise eligible bonds for which the school district receives IFA funding.

Since future-year IFA awards were not funded by the State Legislature for the 2024-2025 State fiscal biennium and debt service assistance on school district bonds that are not yet eligible for EDA is not available, debt service payments during the 2024-2025 State fiscal biennium on new bonds issued by school districts in the 2024-2025 State fiscal biennium to construct, acquire and improve facilities must be funded solely from local I&S taxes, except to the extent the bonds of a school district are eligible for hold harmless funding from the State for local tax revenue lost as a result of an increase in the mandatory homestead exemption from \$40,000 to \$100,000. Hold harmless applies only to bonds authorized by voters prior to September 1, 2023.

A school district may also qualify for a NIFA allotment, which provides assistance to school districts for operational expenses associated with opening new instructional facilities. In the 2023 Legislative Sessions, the State Legislature appropriated funds in the amount of \$100,000,000 for each fiscal year of the 2024-2025 State fiscal biennium for NIFA allotments.

# Tax Rate and Funding Equity

The Commissioner may proportionally reduce the amount of funding a school district receives under the Foundation School Program and the ADA calculation if the school district operates on a calendar that provides less than the State-mandated minimum instruction time in a school year. The Commissioner may also adjust a school district's ADA as it relates to State funding where disaster, flood, extreme weather or other calamity has a significant effect on a school district's attendance.

Furthermore, "property-wealthy" school districts that received additional State funds under the public school finance system prior to the enactment of the 2019 Legislation are entitled to an equalized wealth transition grant on an annual basis, which will be phased out in the 2023-2024 school year in an amount equal to the amount of additional revenue such school district would have received under former Texas Education Code Sections 41.002(e) through (g), as those sections existed on January 1, 2019. Additionally, school districts and open-enrollment charter schools may be entitled to receive an allotment in the form of a formula transition grant, but they will not be entitled to an allotment beginning with the 2024-2025 school year. This grant is meant to ensure a smooth transition into the funding formulas enacted by the 86th State Legislature. Furthermore, if the total amount of allotments to which school districts and open enrollment charter schools are entitled for a school year exceeds \$400 million, the Commissioner shall proportionately reduce each district's or school's allotment. The reduction in the amount to which a district or school is entitled may not result in an amount that is less than zero.

For the 2023-2024 school year, school districts will be held harmless and entitled to additional state aid to the extent that state and local revenue used to service eligible debt is less than the state and local revenue that would have been available to the district under state law providing for state aid to districts to account for increases in the general residence homestead exemption and the elderly or disabled tax ceiling as such state law existed on September 1, 2022, if any increase in a residence homestead exemption under the Texas Constitution, and any additional limitation on tax increases under the elderly or disabled tax ceiling had not occurred.

# **Local Revenue Level in Excess of Entitlement**

A school district that has sufficient property wealth per student in ADA to generate local revenues on the school district's Tier One Tax Rate and Copper Pennies in excess of the school district's respective funding entitlements (a "Chapter 49 school district"), is subject to the local revenue reduction provisions contained in Chapter 49 of Texas Education Code, as amended ("Chapter 49"). Additionally, in years in which the amount of State funds appropriated specifically excludes the amount necessary to provide the guaranteed yield for Golden Pennies, local revenues generated on a school district's Golden Pennies in excess of the school district's respective funding entitlement are subject to the local revenue reduction provisions of Chapter 49. To reduce local revenue, Chapter 49 school districts are generally subject to a process known as "recapture", which requires a Chapter 49 school district to exercise certain options to remit local M&O tax revenues collected in excess of the Chapter 49 school district's funding entitlements to the State (for redistribution to other school districts) or otherwise expending the respective M&O tax revenues for the benefit of students in school districts that are not Chapter 49 school districts, as described in the subcaption "Options for Local Revenue Levels in Excess of Entitlement". Chapter 49 school districts receive their allocable share of funds distributed from the constitutionally-prescribed Available School Fund, but are generally not eligible to receive State aid under the Foundation School Program, although they may continue to receive State funds for certain competitive grants and certain programs that remain outside the Foundation School Program.

Recapture is measured by the "local revenue level" (being the M&O tax revenues generated in a school district) in excess of the entitlements appropriated by the State Legislature each fiscal biennium. Therefore, school districts are now guaranteed that recapture will not reduce revenue below their statutory entitlement.

# Options for Local Revenue Levels in Excess of Entitlement

Under Chapter 49, a school district has six options to reduce local revenues to a level that does not exceed the school district's respective entitlements: (1) a school district may consolidate by agreement with one or more school districts to form a consolidated school district; all property and debt of the consolidating school districts vest in the consolidated school district; (2) a school district may detach property from its territory for annexation by a property-poor school district; (3) a school district may purchase attendance credits from the State; (4) a school district may contract to educate nonresident students from a property-poor school district by sending money directly to one or more property-poor school districts; (5) a school district may execute an agreement to provide students of one or more other school districts with career and technology education through a program designated as an area program for career and technology education; or (6) a school district may consolidate by agreement with one or more school districts to form a consolidated taxing school district solely to levy and distribute either M&O taxes or both M&O taxes and I&S

taxes. A Chapter 49 school district may also exercise any combination of these remedies. Options (3), (4) and (6) require prior approval by the Chapter 49 school district's voters.

Furthermore, a school district may not adopt a tax rate until its effective local revenue level is at or below the level that would produce its guaranteed entitlement under the Foundation School Program. If a school district fails to exercise a permitted option, the Commissioner must reduce the school district's local revenue level to the level that would produce the school district's guaranteed entitlement, by detaching certain types of property from the school district and annexing the property to a property-poor school district or, if necessary, consolidate the school district with a property-poor school district. Provisions governing detachment and annexation of taxable property by the Commissioner do not provide for assumption of any of the transferring school district's existing debt.

#### CURRENT PUBLIC SCHOOL FINANCE SYSTEM AS APPLIED TO THE DISTRICT

For the 2024-2025 school year, the District was not designated as an "excess local revenue" Chapter 49 school district by TEA. Accordingly, the District has not been required to exercise one of the wealth equalization options permitted under applicable State law. As a district with local revenue less than the maximum permitted level, the District may benefit in the future by agreeing to accept taxable property or funding assistance from or agreeing to consolidate with, a property-rich district to enable such district to reduce its wealth per student to the permitted level.

A district's "excess local revenues" must be tested for each future school year and, if it exceeds the maximum permitted level, the District must reduce its wealth per student by the exercise of one of the permitted wealth equalization options. Accordingly, if the District's wealth per student should exceed the maximum permitted value in future school years, it will be required to exercise one or more of the permitted wealth equalization options. If the District were to consolidate (or consolidate its tax base for all purposes) with a property-poor district, the outstanding debt of each district could become payable from the consolidated district's combined property tax base, and the District's ration of taxable property to debt could become diluted. If the District were to detach property voluntarily, a portion of its outstanding debt (including the Bonds) could be assumed by the district to which the property is annexed, in which case timely payment of the Bonds could become dependent in part on the financial performance of an annexing district.

For a detailed discussion of State funding for school district see "CURRENT PUBLIC SCHOOL FINANCE SYSTEM - State Funding for School Districts."

# **AD VALOREM TAX PROCEDURES**

The following is a summary of certain provisions of State law as it relates to ad valorem taxation and is not intended to be complete. Prospective investors are encouraged to review Title I of the Texas Tax Code, as amended (the "Property Tax Code"), for identification of property subject to ad valorem taxation, property exempt or which may be exempted from ad valorem taxation if claimed, the appraisal of property for ad valorem tax purposes, and the procedures and limitations applicable to the levy and collection of ad valorem taxes.

# Valuation of Taxable Property

The Property Tax Code provides for countywide appraisal and equalization of taxable property values and establishes in each county of the State an appraisal district and an appraisal review board (the "Appraisal Review Board") responsible for appraising property for all taxing units within the county. The appraisal of property within the District is the responsibility of the Smith County Appraisal District and the Cherokee County Appraisal District (collectively, the "Appraisal District"). Except as generally described below, the Appraisal District is required to appraise all property within the Appraisal District on the basis of 100% of its market value and is prohibited from applying any assessment ratios. In determining market value of property, the Appraisal District is required to consider the cost method of appraisal, the income method of appraisal and the market data comparison method of appraisal, and use the method the chief appraiser of the Appraisal District considers most appropriate. The Property Tax Code requires appraisal districts to reappraise all property in its jurisdiction at least once every three (3) years. A taxing unit may require annual review at its own expense, and is entitled to challenge the determination of appraised value of property within the taxing unit by petition filed with the Appraisal Review Board.

State law requires the appraised value of an owner's principal residence ("homestead" or "homesteads") to be based solely on the property's value as a homestead, regardless of whether residential use is considered to be the highest and best use of the property. State law further limits the appraised value of a homestead to the lesser of (1) the market value of the property or (2) 110% of the appraised value of the property for the preceding tax year plus the market value of all new improvements to the property.

Effective January 1, 2024, an appraisal district is prohibited from increasing the appraised value of real property during the 2024 tax year on certain non-homestead properties (the "Subjected Property") whose appraised values are not more than \$5 million dollars (the "maximum property value") to an amount not to exceed the lesser of: (1) the market value of the Subjected Property for the most recent tax year that the market value was determined by the appraisal office or (2) the sum of: (a) 20 percent of the appraised value of the Subjected Property for the preceding tax year; and (c) the market value of all new improvements to the Subjected Property (collectively, the "Appraisal Cap"). After the 2024 tax year, through December 31, 2026 unless extended by the State Legislature, the maximum property value may be increased or decreased by the product of the preceding state fiscal year's increase or decrease in the consumer price index, as applicable, to the maximum property value. The Appraisal Cap took effect on January 1, 2024.

State law provides that eligible owners of both agricultural land and open-space land, including open-space land devoted to farm or ranch purposes or open-space land devoted to timber production, may elect to have such property appraised for property taxation on the basis of its productive capacity. The same land may not be qualified as both agricultural and open-space land.

The appraisal values set by the Appraisal District are subject to review and change by the Appraisal Review Board. The appraisal rolls, as approved by the Appraisal Review Board, are used by taxing units, such as the District, in establishing their tax rolls and tax rates (see "AD VALOREM TAX PROCEDURES – District and Taxpayer Remedies").

# **State Mandated Homestead Exemptions**

State law grants, with respect to each school district in the State, (1) a \$100,000 exemption (as described below) of the appraised value of all homesteads, (2) a \$10,000 exemption of the appraised value of the homesteads of persons sixty-five (65) years of age or older and the disabled, and (3) various exemptions for disabled veterans and their families, surviving spouses of members of the armed services killed in action and surviving spouses of first responders killed or fatally wounded in the line of duty. On November 2, 2021, the Texas Constitution was amended to provide that the surviving spouse of an individual who received a limitation on the school district property taxes on the person's residence homestead on the basis of disability continued to receive that limitation while the property remained the spouse's residence homestead if the spouse was at least 55 years old. Senate Bill 1,

which was also passed during the Third Special Session of the 87th Texas Legislature makes provisions for additional state aid to hold school districts harmless for tax revenue losses resulting from the increased homestead exemption.

Additional legislation concerning the required homestead exemption was passed in the 2nd Special Session of the 88th Texas Legislature. See "CURRENT PUBLIC SCHOOL FINANCE SYSTEM – 2023 Legislative Sessions" herein.

#### **Local Option Homestead Exemptions**

The governing body of a taxing unit, including a city, county, school district, or special district, at its option may grant: (1) an exemption of up to 20% of the appraised value of all homesteads (but not less than \$5,000) and (2) an additional exemption of at least \$3,000 of the appraised value of the homesteads of persons sixty-five (65) years of age or older and the disabled. Each taxing unit decides if it will offer the local option homestead exemptions and at what percentage or dollar amount, as applicable. The exemption described in (2), above, may also be created, increased, decreased or repealed at an election called by the governing body of a taxing unit upon presentment of a petition for such creation, increase, decrease, or repeal of at least 20% of the number of qualified voters who voted in the preceding election of the taxing unit. Cities, counties, and school districts are prohibited from repealing or reducing an optional homestead exemption that was granted in tax year 2022 through December 31, 2027. See "Appendix A – Financial Information of the District – Assessed Valuation" for the reduction in taxable valuation, if any, attributable to local option homestead exemptions.

#### State Mandated Freeze on School District Taxes

Except for increases attributable to certain improvements, a school district is prohibited from increasing the total ad valorem tax on the homestead of persons sixty-five (65) years of age or older or of disabled persons above the amount of tax imposed in the year such homestead qualified for such exemption. This freeze is transferable to a different homestead if a qualifying taxpayer moves and, under certain circumstances, is also transferable to the surviving spouse of persons sixty-five (65) years of age or older, but not the disabled. See "Appendix A – Financial Information of the District – Assessed Valuation" for the reduction in taxable valuation attributable to the freeze on taxes for the elderly and disabled.

#### **Personal Property**

Tangible personal property (furniture, machinery, supplies, inventories, etc.) used in the "production of income" is taxed based on the property's market value. Taxable personal property includes income-producing equipment and inventory. Intangibles such as goodwill, accounts receivable, and proprietary processes are not taxable. Tangible personal property not held or used for production of income, such as household goods, automobiles or light trucks, and boats, is exempt from ad valorem taxation unless the governing body of a taxing unit elects to tax such property.

#### Freeport and Goods-In-Transit Exemptions

Certain goods that are acquired in or imported into the State to be forwarded outside the State, and are detained in the State for 175 days or less for the purpose of assembly, storage, manufacturing, processing or fabrication ("Freeport Property") are exempt from ad valorem taxation unless a taxing unit took official action to tax Freeport Property before April 1, 1990 and has not subsequently taken official action to exempt Freeport Property. Decisions to continue taxing Freeport Property may be reversed in the future; decisions to exempt Freeport Property are not subject to reversal.

Certain goods, that are acquired in or imported into the State to be forwarded to another location within or without the State, stored in a location that is not owned by the owner of the goods and are transported to another location within or without the State within 175 days ("Goods-in-Transit"), are generally exempt from ad valorem taxation; however, the Property Tax Code permits a taxing unit, on a local option basis, to tax Goods-in-Transit if the taxing unit takes official action, after conducting a public hearing, before January 1 of the first tax year in which the taxing unit proposes to tax Goods-in-Transit. Goods-in-Transit and Freeport Property do not include oil, natural gas or petroleum products, and Goods-in-Transit does not include aircraft or special inventories such as manufactured housing inventory, or a dealer's motor vehicle, boat, or heavy equipment inventory.

A taxpayer may receive only one of the Goods-in-Transit or Freeport Property exemptions for items of personal property. See "Appendix A – Financial Information of the District – Assessed Valuation" for the reduction in taxable valuation, if any, attributable to Goods-in-Transit or Freeport Property exemptions.

# Other Exempt Property

Other major categories of exempt property include property owned by the State or its political subdivisions if used for public purposes, property exempt by federal law, property used for pollution control, farm products owned by producers, property of nonprofit corporations used for scientific research or educational activities benefitting a college or university, designated historic sites, solar and wind-powered energy devices, and certain classes of intangible personal property.

# Temporary Exemption for Qualified Property Damaged by a Disaster

The Property Tax Code entitles the owner of certain qualified (i) tangible personal property used for the production of income, (ii) improvements to real property, and (iii) manufactured homes located in an area declared by the Governor to be a disaster area following a disaster and is at least 15 percent damaged by the disaster, as determined by the chief appraiser, to an exemption from taxation of a portion of the appraised value of the property. The amount of the exemption ranges from 15 percent to 100 percent based upon the damage assessment rating assigned by the chief appraiser. For tax years beginning on or after January 1, 2022, the governing body of the taxing unit is not required to take any action in order for the taxpayer to be eligible for the exemption. If a taxpayer qualifies for the exemption after the beginning of the tax year, the amount of the exemption is prorated based on the number of days left in the tax year following the day on which the Governor declares the area to be a disaster area. For more information on the exemption, reference is made to Section 11.35 of the Tax Code, as amended.

#### **Tax Increment Reinvestment Zones**

A city or county, by petition of the landowners or by action of its governing body, may create one or more tax increment reinvestment zones ("TIRZ") within its boundaries. At the time of the creation of the TIRZ, a "base value" for the real property in the TIRZ is established and the difference between any increase in the assessed valuation of taxable real property in the TIRZ in excess of the base value is known as the "tax increment". During the existence of the TIRZ, all or a portion of the taxes levied against the tax increment by a city or county, and all other overlapping taxing units that elected to participate, are restricted to paying only planned project and financing costs within the TIRZ and are not available for the payment of other obligations of such taxing units.

Until September 1, 1999, school districts were able to reduce the value of taxable property reported to the State to reflect any taxable value lost due to TIRZ participation by the school district. The ability of the school district to deduct the taxable value of the tax increment that it contributed prevented the school district from being negatively affected in terms of state school funding. However, due to a change in law, local M&O tax rate revenue contributed to a TIRZ created on or after May 31, 1999 will count toward a school district's Tier One entitlement (reducing Tier One State funds for eligible school districts) and will not be considered in calculating any school district's Tier Two entitlement (see "CURRENT PUBLIC SCHOOL FINANCE SYSTEM – State Funding for School Districts").

# **Tax Limitation Agreements**

The Texas Economic Development Act (Chapter 313, Texas Tax Code, as amended) allowed school districts to grant limitations on appraised property values to certain corporations and limited liability companies to encourage economic development within the school district. Generally, during the last eight (8) years of the ten-year term of a tax limitation agreement, a school district could only levy and collect M&O taxes on the agreed-to limited appraised property value. For the purposes of calculating its Tier One and Tier Two entitlements, the portion of a school district's property that is not fully taxable is excluded from the school district's taxable property values. Therefore, a school district will not be subject to a reduction in Tier One or Tier Two State funds as a result of lost M&O tax revenues due to entering into a tax limitation agreement (see "CURRENT PUBLIC SCHOOL FINANCE SYSTEM – State Funding for School Districts"). The 87<sup>th</sup> Texas Legislature did not vote to extend this program, which expired by its terms effective December 31, 2022.

In the 88th Legislative Session, House Bill 5 ("HB 5" or "The Texas Jobs, Energy, Technology, and Innovation Act") was adopted to create an economic development program, subject to state oversight, which would attract jobs and investment to Texas through school district property tax abatement agreements with businesses. The effective date of HB 5 was January 1, 2024 and the District is currently monitoring the State's implementation of this new economic development program.

For a discussion of how the various exemptions described above are applied by the District, see "THE PROPERTY TAX CODE AS APPLIED TO THE DISTRICT" herein.

#### **Tax Abatement Agreements**

Taxing units may also enter into tax abatement agreements to encourage economic development. Under the agreements, a property owner agrees to construct certain improvements on its property. The taxing unit, in turn, agrees not to levy a tax on all or part of the increased value attributable to the improvements until the expiration of the agreement. The abatement agreement could last for a period of up to 10 years.

For a discussion of how the various exemptions described above are applied by the District, see "THE PROPERTY TAX CODE AS APPLIED TO THE DISTRICT" herein.

# **District and Taxpayer Remedies**

Under certain circumstances, taxpayers and taxing units, including the District, may appeal the determinations of the Appraisal District by timely initiating a protest with the Appraisal Review Board. Additionally, taxing units such as the District may bring suit against the Appraisal District to compel compliance with the Property Tax Code.

Owners of certain property with a taxable value in excess of the current year "minimum eligibility amount", as determined by the State Comptroller, and situated in a county with a population of one million or more, may protest the determinations of an appraisal district directly to a three-member special panel of the appraisal review board, appointed by the chairman of the appraisal review board, consisting of highly qualified professionals in the field of property tax appraisal. The minimum eligibility amount is set at \$59,562,331 for the 2024 tax year and is adjusted annually by the State Comptroller to reflect the inflation rate.

The Property Tax Code sets forth notice and hearing procedures for certain tax rate increases by the District and provides for taxpayer referenda that could result in the repeal of certain tax increases (see "TAX RATE LIMITATIONS – Public Hearing and Voter-Approval Tax Rate"). The Property Tax Code also establishes a procedure for providing notice to property owners of reappraisals reflecting increased property value, appraisals which are higher than renditions, and appraisals of property not previously on an appraisal roll.

# Levy and Collection of Taxes

The District is responsible for the collection of its taxes, unless it elects to transfer such functions to another governmental entity. Taxes are due October 1, or when billed, whichever comes later, and become delinquent after January 31 of the following year. A delinquent tax incurs a penalty of six percent (6%) of the amount of the tax for the first calendar month it is delinquent, plus one percent (1%) for each additional month or portion of a month the tax remains unpaid prior to July 1 of the year in which it becomes delinquent. If the tax is not paid by July 1 of the year in which it becomes delinquent, the tax incurs a total penalty of twelve percent (12%) regardless of the number of months the tax has been delinquent and incurs an additional penalty of up to twenty percent (20%) if imposed by the District. The delinquent tax also accrues interest at a rate of one percent (1%) for each month or portion of a month it remains unpaid. The Property Tax Code also makes provision for the split payment of taxes, discounts for early payment and the postponement of the delinquency date of taxes for certain taxpayers. Furthermore, the District may provide, on a local option basis, for the split payment, partial payment, and discounts for early payment of taxes under certain circumstances. The Property Tax Code permits taxpayers owning homes or certain businesses located in a disaster area and damaged as a direct result of the declared disaster to pay taxes imposed in the year following the disaster in four equal installments without penalty or interest, commencing on February 1 and ending on August 1. See "AD VALOREM TAX PROCEDURES — Temporary Exemption for Qualified Property Damaged by a Disaster" for further information related to a discussion of the applicability of this section of the Property Tax Code.

# District's Rights in the Event of Tax Delinquencies

Taxes levied by the District are a personal obligation of the owner of the property. On January 1 of each year, a tax lien attaches to property to secure the payment of all state and local taxes, penalties, and interest ultimately imposed for the year on the property. The lien exists in favor of each taxing unit, including the District, having power to tax the property. The District's tax lien is on a parity with tax liens of such other taxing units. A tax lien on real property takes priority over the claim of most creditors and other holders of liens on the property encumbered by the tax lien, whether or not the debt or lien existed before the attachment of the tax lien; however, whether a lien of the United States is on a parity with or takes priority over a tax lien of the District is determined by applicable federal law. Personal property, under certain circumstances, is subject to seizure and sale for the payment of delinquent taxes, penalty, and interest.

At any time after taxes on property become delinquent, the District may file suit to foreclose the lien securing payment of the tax, to enforce personal liability for the tax, or both. In filing a suit to foreclose a tax lien on real property, the District must join other taxing units that have claims for delinquent taxes against all or part of the same property.

Collection of delinquent taxes may be adversely affected by the amount of taxes owed to other taxing units, adverse market conditions, taxpayer redemption rights, or bankruptcy proceedings which restrain the collection of a taxpayer's debt.

Federal bankruptcy law provides that an automatic stay of actions by creditors and other entities, including governmental units, goes into effect with the filing of any petition in bankruptcy. The automatic stay prevents governmental units from foreclosing on property and prevents liens for post-petition taxes from attaching to property and obtaining secured creditor status unless, in either case, an order lifting the stay is obtained from the bankruptcy court. In many cases, post-petition taxes are paid as an administrative expense of the estate in bankruptcy or by order of the bankruptcy court.

#### TAX RATE LIMITATIONS

#### **M&O Tax Rate Limitations**

A school district is authorized to levy maintenance and operation ("M&O") taxes subject to approval of a proposition submitted to district voters under Section 45.003(d) of the Texas Education Code, as amended. The maximum M&O tax rate that may be levied by a district cannot exceed the voted maximum rate or the maximum rate described in the next succeeding paragraph. The maximum voted M&O tax rate for the District is \$1.50 per \$100 of assessed valuation as approved by the voters at an election held on June 7, 1958, pursuant to Article 2784e-1, Texas Revised Civil Statutes Annotated, as amended ("Article 27484e-1").

The maximum maintenance tax rate per \$100 of taxable value that may be adopted by an independent school district is the sum of \$0.17 and the school district's MCR. The District's MCR is, generally, inversely proportional to the change in taxable property values both within the District and the State and is subject to recalculation annually. For any year, highest possible MCR for an independent school district is \$0.93.

Furthermore, a school district cannot annually increase its tax rate in excess of the school district's Voter-Approval Tax Rate without submitting such tax rate to an election and a majority of the voters voting at such election approving the adopted rate. See "TAX RATE LIMITATIONS – Public Hearing and Voter-Approval Tax Rate" herein.

#### **I&S Tax Rate Limitations**

A school district is also authorized to issue bonds and levy taxes for payment of bonds subject to voter approval of one or more propositions submitted to the voters under Section 45.003(b)(1), Texas Education Code, as amended, which provides a tax unlimited as to rate or amount for the support of school district bonded indebtedness (see "THE BONDS – Security").

Section 45.0031 of the Texas Education Code, as amended, requires a school district to demonstrate to the Texas Attorney General that it has the prospective ability to pay its maximum annual debt service on a proposed issue of bonds and all previously issued bonds, other than bonds approved by voters of a school district at an election held on or before April 1, 1991 and issued before September 1, 1992 (or debt issued to refund such bonds, collectively, "exempt bonds"), from a tax levied at a rate of \$0.50 per \$100 of assessed valuation before bonds may be issued (the "50-cent Test"). In demonstrating the ability to pay debt service at a rate of \$0.50, a school district may take into account EDA and IFA allotments to the school district, which effectively reduces the school district's local share of debt service, and may also take into account Tier One funds allotted to the school district. If a school district exercises this option, it may not adopt an I&S tax until it has credited to the school district's I&S fund an amount equal to all State allotments provided solely for payment of debt service and any Tier One funds needed to demonstrate compliance with the threshold tax rate test and which is received or to be received in that year. Additionally, a school district may demonstrate its ability to comply with the 50-cent Test by applying the \$0.50 tax rate to an amount equal to 90% of projected future taxable value of property in the school district, as certified by a registered professional appraiser, anticipated for the earlier of the tax year five (5) years after the current tax year or the tax year in which the final payment for the bonds is due. However, if a school district uses projected future taxable values to meet the 50-cent Test and subsequently imposes a tax at a rate greater than \$0.50 per \$100 of valuation to pay for bonds subject to the test, then for subsequent bond issues, the Texas Attorney General must find that the school district has the projected ability to pay principal and interest on the proposed bonds and all previously issued bonds subject to the 50-cent Test from a tax rate of \$0.45 per \$100 of valuation. Once the prospective ability to pay such tax has been shown and the bonds are issued, a school district may levy an unlimited tax to pay debt service. Refunding bonds issued pursuant to Chapter 1207, Texas Government Code ("Chapter 1207"), are not subject to the 50-cent Test; however, taxes levied to pay debt service on such bonds (other than bonds issued to refund exempt bonds) are included in maximum annual debt service for calculation of the 50-cent Test when applied to subsequent bond issues that are subject to the 50-cent Test. The Bonds are issued as refunding bonds pursuant to Chapter 1207 and are, therefore, not subject to the 50-cent Test; however, taxes levied to pay debt service on the Bonds are included in the calculation of the 50-cent Test as applied to subsequent issues of "new debt". In connection with prior bond issues, the District has not used State assistance other than EDA or IFA allotment funding or projected property values to satisfy this threshold test.

# Public Hearing and Voter-Approval Tax Rate

A school district's total tax rate is the combination of the M&O tax rate and the I&S tax rate. Generally, the highest rate at which a school district may levy taxes for any given year without holding an election to approve the tax rate is the "Voter-Approval Tax Rate", as described below.

A school district is required to adopt its annual tax rate before the later of September 30 or the sixtieth (60th) day after the date the certified appraisal roll is received by the taxing unit, except that a tax rate that exceeds the Voter-Approval Tax Rate must be adopted not later than the seventy-first (71st) day before the next occurring November uniform election date. A school district's failure to adopt a tax rate equal to or less than the Voter-Approval Tax Rate by September 30 or the sixtieth (60th) day after receipt of the certified appraisal roll, will result in the tax rate for such school district for the tax year to be the lower of the "nonew-revenue tax rate" calculated for that tax year or the tax rate adopted by the school district for the preceding tax year. A school district's failure to adopt a tax rate in excess of the Voter-Approval Tax Rate on or prior to the seventy-first (71st) day before the next occurring November uniform election date, will result in the school district adopting a tax rate equal to or less than its Voter-Approval Tax Rate by the later of September 30 or the sixtieth (60th) day after receipt of the certified appraisal roll. "No-new-revenue tax rate" means the rate that will produce the prior year's total tax levy from the current year's total taxable values are not included in the calculation of the prior year's taxable values and new values are not included in the current year's taxable values.

The Voter-Approval Tax Rate for a school district is the sum of (i) the school district's MCR; (ii) the greater of (a) the school district's Enrichment Tax Rate for the preceding year, less any amount by which the school district is required to reduce its current year Enrichment Tax Rate pursuant to Section 48.202(f), Education Code, as amended, or (b) the rate of \$0.05 per \$100 of taxable value; and (iii) the school district's current I&S tax rate. A school district's M&O tax rate may not exceed the rate equal to the sum of (i) \$0.17 and (ii) the school district's MCR (see "CURRENT PUBLIC SCHOOL FINANCE SYSTEM" herein, for more information regarding the State Compression Percentage, MCR, and the Enrichment Tax Rate).

The governing body of a school district generally cannot adopt a tax rate exceeding the school district's Voter-Approval Tax Rate without approval by a majority of the voters approving the higher rate at an election to be held on the next uniform election date. Further, subject to certain exceptions for areas declared disaster areas, State law requires the board of trustees of a school district to conduct an efficiency audit before seeking voter approval to adopt a tax rate exceeding the Voter-Approval Tax Rate and sets certain parameters for conducting and disclosing the results of such efficiency audit. An election is not required for a tax increase to address increased expenditures resulting from certain natural disasters in the year following the year in which such disaster occurs; however, the amount by which the increased tax rate exceeds the school district's Voter-Approval Tax Rate for such year may not be considered by the school district in the calculation of its subsequent Voter-Approval Tax Rate.

The calculation of the Voter-Approval Tax Rate does not limit or impact the District's ability to set an I&S tax rate in each year sufficient to pay debt service on all of the District's tax-supported debt obligations, including the Bonds.

Before adopting its annual tax rate, a public meeting must be held for the purpose of adopting a budget for the succeeding year. A notice of public meeting to discuss the school district's budget and proposed tax rate must be published in the time, format and manner prescribed in Section 44.004 of the Texas Education Code. Section 44.004(e) of the Texas Education Code provides that a person who owns taxable property in a school district is entitled to an injunction restraining the collection of taxes by the school district if the school district has not complied with such notice requirements or the language and format requirements of such notice as set forth in Section 44.004(b), (c), (c-1), (c-2), and (d), and, if applicable, subsection (i), and if such failure to comply was not in good faith. Section 44.004(e) further provides the action to enjoin the collection of taxes must be filed before the date the school district delivers substantially all of its tax bills. A school district that elects to adopt a tax rate before the adoption of a budget for the fiscal year that begins in the current tax year may adopt a tax rate for the current tax year before receipt of the certified appraisal roll, so long as the chief appraiser of the appraisal district in which the school district participates has certified to the assessor for the school district an estimate of the taxable value of property in the school district. If a school district adopts its tax rate prior to the adoption of its budget, both the no-new-revenue tax rate and the Voter-Approval Tax Rate of the school district shall be calculated based on the school district's certified estimate of taxable value. A school district that adopts a tax rate before adopting its budget must hold a public hearing on the proposed tax rate followed by another public hearing on the proposed budget rather than holding a single hearing on the two items.

A school district must annually calculate and prominently post on its internet website and submit to the county tax assessor-collector for each county in which all or part of the school district is located, its Voter-Approval Tax Rate in accordance with forms prescribed by the State Comptroller.

# THE PROPERTY TAX CODE AS APPLIED TO THE DISTRICT

Each Appraisal District has the responsibility for appraising property in the District as well as other taxing units in the respective county. Each Appraisal District is governed by a board of directors appointed by members of the governing bodies of various political subdivisions within the respective county.

Property within the District is assessed as of January 1 of each year, taxes become due October 1 of the same year and become delinquent on February 1 of the following year.

The District does not grant a local exemption of 20% of the market value of all residence homesteads.

The District has not granted a local option, additional exemption for persons who are 65 years of age or older and disabled persons above the amount of the State mandated exemption.

The District does not tax personal property not used in the production of income, such as personal automobiles.

The District does not collect an additional 20% penalty to defray attorney costs in the collection of delinquent taxes over and above the penalty automatically assessed under the Tax Code.

The District's taxes are collected by Smith County Tax Assessor.

The District does not allow split payments and does not give discounts for early payment of taxes.

The District does not participate in a tax increment financing zone. The District has not granted any tax abatements.

The District has not taken action to tax "goods-in-transit".

The District has not granted the freeport exemption.

# EMPLOYEES' RETIREMENT PLAN AND OTHER POST-EMPLOYMENT BENEFITS

The District's employees participate in a retirement plan (the "Plan") with the State. The Plan is administered by the Teacher Retirement System of Texas ("TRS"). State contributions are made to cover costs of the TRS retirement plan up to certain statutory limits. The District is obligated for a portion of TRS costs relating to employee salaries that exceed the statutory limit. Aside from the District's contribution to TRS, the District has no pension fund expenditures or liabilities. For fiscal year ended August 31, 2023, the District made a contribution to TRS on a portion of their employee's salaries that exceeded the statutory minimum. For a discussion of the TRS retirement plan, see "Note I. Pension Plan" in the audited financial statements of the District that are attached hereto as Appendix D (the "Financial Statements").

In addition to its participation in TRS, the District contributes to the Texas Public School Retired Employees Group Insurance Program (the "TRS-Care Retired Plan"), a cost-sharing multiple-employer defined benefit post-employment health care plan. The TRS-Care Retired Plan provides health care coverage for certain persons (and their dependents) who retired under the Teacher Retirement System of Texas. Contribution requirements are not actuarially determined but are legally established each biennium by the Texas Legislature. For more detailed information concerning the District's funding policy and contributions in connection with the TRS-Care Retired Plan, see "Note J. Defined Other Post-Employment Benefit Plans" in the audited financial statements of the District that are attached hereto as Appendix D (the "Financial Statements").

As a result of its participation in TRS and the TRS-Care Retired Plan and having no other post-retirement benefit plans, the District has no obligations for other post-employment benefits within the meaning of Governmental Accounting Standards Board Statement 45.

Formal collective bargaining agreements relating directly to wages and other conditions of employment are prohibited by State law, as are strikes by teachers. There are various local, state and national organized employee groups who engage in efforts to better terms and conditions of employment of school employees. Some districts have adopted a policy to consult with employer groups with respect to certain terms and conditions of employment. Some examples of these groups are the Texas State Teachers Association, the Texas Classroom Teachers Association of Texas Professional Educators and the National Education Association.

#### **RATING**

The Bonds are rated "Aaa" by Moody's Investors Service ("Moody's") based upon the guaranteed repayment thereof under the Permanent School Fund Guarantee Program of the Texas Education Agency (see "APPENDIX E - THE PERMANENT SCHOOL FUND GUARANTEE PROGRAM" herein). The District's unenhanced, underlying rating, including the Bonds, is "Aa3" by Moody's.

An explanation of the significance of such rating may be obtained from Moody's. The rating of the Bonds by Moody's reflects only the view of said company at the time the rating is given, and the District makes no representations as to the appropriateness of the rating. There is no assurance that the rating will continue for any given period of time, or that the rating will not be revised downward or withdrawn entirely by Moody's, if, in the judgment of Moody's circumstances so warrant.

The above rating is not a recommendation to buy, sell or hold the Bonds, and such rating may be subject to revision or withdrawal at any time by Moody's. Any downward revision or withdrawal of the rating may have an adverse effect on the market price or marketability of the Bonds.

#### **LEGAL MATTERS**

The delivery of the Bonds is subject to the approval of the Attorney General of Texas, who will deliver its opinion, to the effect that the Bonds are valid and legally binding obligations of the District payable from the proceeds of an annual ad valorem tax levied, without legal limit as to rate or amount, upon all taxable property in the District, and based upon examination of such transcript of proceedings, the approving legal opinion of McCall, Parkhurst & Horton L.L.P., Bond Counsel to the District ("Bond Counsel"), to like effect and to the effect that the interest on the Bonds will be excludable from gross income for federal income tax purposes under section 103(a) of the Internal Revenue Code, subject to the matters described under "TAX MATTERS" herein. The form of Bond Counsel's opinion is attached hereto as Appendix C. The District intends to pay the legal fee of Bond Counsel for services rendered in connection with the issuance of the Bonds from proceeds of the Bonds.

Bond Counsel represents the Financial Advisor and purchasers of school district bonds from time to time in matters unrelated to the issuance of the Bonds, but Bond Counsel has been engaged by and only represents the District in the issuance of the Bonds. McCall, Parkhurst & Horton L.L.P. also advises the TEA in connection with its disclosure obligations under the Federal securities laws, but such firm has not passed upon any TEA disclosures contained in this Official Statement. Bond Counsel was not requested to participate, and did not take part, in the preparation of the Official Statement, and such firm has not assumed any responsibility with respect thereto or undertaken independently to verify any of the information contained herein, except that, in its capacity as Bond Counsel, such firm has reviewed the information describing the Bonds in the Official Statement to verify that such description conforms to the provisions of the Order.

The various legal opinions to be delivered concurrently with the delivery of the Bonds express the professional judgment of the attorneys rendering the opinions as to the legal issues explicitly addressed therein. In rendering a legal opinion, the attorney does not become an insurer or guarantor of the expression of professional judgment, of the transaction opined upon, or of the future performance of the parties to the transaction. Nor does the rendering of an opinion guarantee the outcome of any legal dispute that may arise out of the transaction.

# **TAX MATTERS**

# **Opinion**

On the date of initial delivery of the Bonds, McCall, Parkhurst & Horton L.L.P., Dallas, Texas, Bond Counsel to the District, will render its opinion that, in accordance with statutes, regulations, published rulings and court decisions existing on the date thereof ("Existing Law"), (1) interest on the Bonds for federal income tax purposes will be excludable from the "gross income" of the holders thereof and (2) the Bonds will not be treated as "specified private activity bonds" the interest on which would be included as an alternative minimum tax preference item under section 57(a)(5) of the Internal Revenue Code of 1986 (the "Code"). Except as stated above, Bond Counsel will express no opinion as to any other federal, state or local tax consequences of the purchase, ownership or disposition of the Bonds. See Appendix C - Form of Legal Opinion of Bond Counsel.

In rendering its opinion, Bond Counsel will rely upon (a) the District's federal tax certificate, (b) covenants of the District with respect to arbitrage and the use of the proceeds of the Bonds and the Refunded Bonds and the property financed or refinanced therewith, (c) the certificate with respect to arbitrage by the Commissioner of Education regarding the allocation and investment of certain investments in the Permanent School Fund, and (d) the Sufficiency Certificate certifying as to the sufficiency of the deposit to the escrow fund. Failure by the District to observe the aforementioned representations or covenants could cause the interest on the Bonds to become taxable retroactively to the date of issuance.

The Code and the regulations promulgated thereunder contain a number of requirements that must be satisfied subsequent to the issuance of the Bonds in order for interest on the Bonds to be, and to remain, excludable from gross income for federal income tax purposes. Failure to comply with such requirements may cause interest on the Bonds to be included in gross income retroactively to the date of issuance of the Bonds. The opinion of Bond Counsel is conditioned on compliance by the District with such requirements, and Bond Counsel has not been retained to monitor compliance with these requirements subsequent to the issuance of the Bonds.

Bond Counsel's opinion represents its legal judgment based upon its review of Existing Law and the reliance on the aforementioned information, representations and covenants. Existing Law is subject to change by the Congress and to subsequent judicial and administrative interpretation by the courts and the Department of the Treasury. There can be no assurance that Existing Law or the interpretation thereof will not be changed in a manner which would adversely affect the tax treatment of the purchase, ownership or disposition of the Bonds.

A ruling was not sought from the Internal Revenue Service by the District with respect to the Bonds or the property financed or refinanced with proceeds of the Bonds or the Refunded Bonds. Bond Counsel's opinion represents its legal judgment based upon its review of Existing Law and the representations of the Issuer that it deems relevant to render such opinion and is not a guarantee of a result. No assurances can be given as to whether the Internal Revenue Service will commence an audit of the Bonds, or as to whether the Internal Revenue Service would agree with the opinion of Bond Counsel. If an Internal Revenue Service audit is commenced, under current procedures the Internal Revenue Service is likely to treat the District as the taxpayer and the Bondholders may have no right to participate in such procedure. No additional interest will be paid upon any determination of taxability.

# Federal Income Tax Accounting Treatment of Original Issue Discount

The initial public offering price to be paid for one or more maturities of the Bonds may be less than the maturity amount thereof or one or more periods for the payment of interest on the Bonds may not be equal to the accrual period or be in excess of one year (the "Original Issue Discount Bonds"). In such event, the difference between (i) the "stated redemption price at maturity" of each Original Issue Discount Bond, and (ii) the initial offering price to the public of such Original Issue Discount Bond would constitute original issue discount. The "stated redemption price at maturity" means the sum of all payments to be made on the Bonds less the amount of all periodic interest payments. Periodic interest payments are payments which are made during equal accrual periods (or during any unequal period if it is the initial or final period) and which are made during accrual periods which do not exceed one year.

Under Existing Law, any owner who has purchased such Original Issue Discount Bond in the initial public offering is entitled to exclude from gross income (as defined in section 61 of the Code) an amount of income with respect to such Original Issue Discount Bond equal to that portion of the amount of such original issue discount allocable to the accrual period. For a discussion of certain collateral federal tax consequences, see the discussion set forth below.

In the event of the redemption, sale or other taxable disposition of such Original Issue Discount Bond prior to stated maturity, however, the amount realized by such owner in excess of the basis of such Original Issue Discount Bond in the hands of such owner (adjusted upward by the portion of the original issue discount allocable to the period for which such Original Issue Discount Bond was held by such initial owner) is includable in gross income.

Under Existing Law, the original issue discount on each Original Issue Discount Bond is accrued daily to the stated maturity thereof (in amounts calculated as described below for each six-month period ending on the date before the semiannual anniversary dates of the date of the Bonds and ratably within each such six-month period) and the accrued amount is added to an initial owner's basis for such Original Issue Discount Bond for purposes of determining the amount of gain or loss recognized by such owner upon the redemption, sale or other disposition thereof. The amount to be added to basis for each accrual period is equal to (a) the sum of the issue price and the amount of original issue discount accrued in prior periods multiplied by the yield to stated maturity (determined on the basis of compounding at the close of each accrual period and properly adjusted for the length of the accrual period) less (b) the amounts payable as current interest during such accrual period on such Original Issue Discount Bond.

The federal income tax consequences of the purchase, ownership, redemption, sale or other disposition of Original Issue Discount Bonds which are not purchased in the initial offering at the initial offering price may be determined according to rules which differ from those described above. All owners of Original Issue Discount Bonds should consult their own tax advisors with respect to the determination for federal, state and local income tax purposes of the treatment of interest accrued upon redemption, sale or other disposition of such Original Issue Discount Bonds and with respect to the federal, state, local and foreign tax consequences of the purchase, ownership, redemption, sale or other disposition of such Original Issue Discount Bonds.

# **Collateral Federal Income Tax Consequences**

The following discussion is a summary of certain collateral federal income tax consequences resulting from the purchase, ownership or disposition of the Bonds. This discussion is based on Existing Law, which is subject to change or modification, retroactively.

The following discussion is applicable to investors, other than those who are subject to special provisions of the Code, such as financial institutions, property and casualty insurance companies, life insurance companies, individual recipients of Social Security or Railroad Retirement benefits, individuals allowed an earned income credit, certain S corporations with Subchapter C earnings and profits, foreign corporations subject to the branch profits tax, taxpayers qualifying for the health insurance premium assistance credit and taxpayers who may be deemed to have incurred or continued indebtedness to purchase tax-exempt obligations.

THE DISCUSSION CONTAINED HEREIN MAY NOT BE EXHAUSTIVE. INVESTORS, INCLUDING THOSE WHO ARE SUBJECT TO SPECIAL PROVISIONS OF THE CODE, SHOULD CONSULT THEIR OWN TAX ADVISORS AS TO THE TAX TREATMENT WHICH MAY BE ANTICIPATED TO RESULT FROM THE PURCHASE, OWNERSHIP AND DISPOSITION OF TAX-EXEMPT OBLIGATIONS BEFORE DETERMINING WHETHER TO PURCHASE THE BONDS.

Under section 6012 of the Code, holders of tax-exempt obligations, such as the Bonds, may be required to disclose interest received or accrued during each taxable year on their returns of federal income taxation.

Interest on the Bonds may be includable in certain corporations' "adjusted financial statement income" determined under Section 56A of the Code to calculate the alternative minimum tax imposed by section 55 of the Code.

Section 1276 of the Code provides for ordinary income tax treatment of gain recognized upon the disposition of a tax-exempt obligation, such as the Bonds, if such obligation was acquired at a "market discount" and if the fixed maturity of such obligation is equal to, or exceeds, one year from the date of issue. Such treatment applies to "market discount bonds" to the extent such gain does not exceed the accrued market discount of such bonds; although for this purpose, a de minimis amount of market discount is ignored. A "market discount bond" is one which is acquired by the holder at a purchase price which is less than the stated redemption price at maturity or, in the case of a bond issued at an original issue discount, the "revised issue price" (i.e., the issue price plus accrued original issue discount). The "accrued market discount" is the amount which bears the same ratio to the market discount as the number of days during which the holder holds the obligation bears to the number of days between the acquisition date and the final maturity date.

# **Future and Proposed Legislation**

Tax legislation, administrative actions taken by tax authorities, or court decisions, whether at the Federal or state level, may adversely affect the tax-exempt status of interest on the Bonds under Federal or state law and could affect the market price or marketability of the Bonds. Any such proposal could limit the value of certain deductions and exclusions, including the exclusion for tax-exempt interest. The likelihood of any such proposal being enacted cannot be predicted. Prospective purchasers of the Bonds should consult their own tax advisors regarding the foregoing matters.

# State, Local and Foreign Taxes

Investors should consult their own tax advisors concerning the tax implications of the purchase, ownership or disposition of the Bonds under applicable state or local laws. Foreign investors should also consult their own tax advisors regarding the tax consequences unique to investors who are not United States persons.

# Information Reporting and Backup Withholding

Subject to certain exceptions, information reports describing interest income, including original issue discount, with respect to the Bonds will be sent to each registered holder and to the Internal Revenue Service. Payments of interest and principal may be subject to backup withholding under section 3406 of the Code if a recipient of the payments fails to furnish to the payor such owner's social security number or other taxpayer identification number ("TIN"), furnishes an incorrect TIN, or otherwise fails to establish an exemption from the backup withholding tax. Any amounts so withheld would be allowed as a credit against the recipient's federal income tax. Special rules apply to partnerships, estates and trusts, and in certain circumstances, and in respect of foreign investors, certifications as to foreign status and other matters may be required to be provided by partners and beneficiaries thereof.

#### **INVESTMENT POLICIES**

#### Investments

The District invests its funds in investments authorized by Texas law in accordance with investment policies approved by the Board of the District. Both State law and the District's investment policies are subject to change.

# **Legal Investments**

Under State law, the District is authorized to invest in: (1) obligations, including letters of credit, of the United States or its agencies and instrumentalities, including the Federal Home Loan Banks; (2) direct obligations of the State or its agencies and agencies and instrumentalities; (3) collateralized mortgage obligations issued by a federal agency or instrumentality of the United States, the underlying security for which is guaranteed by an agency or instrumentality of the United States; (4) other obligations, the principal and interest of which are unconditionally guaranteed or insured by, or backed by the full faith and credit of, the State or the United States or their respective agencies and instrumentalities, including obligations that are fully guaranteed or insured by the Federal Deposit Insurance Corporation (the "FDIC") or by the explicit full faith and credit of the United States; (5) obligations of states, agencies, counties, cities, and other political subdivisions of any state rated as to investment quality by a nationally recognized investment rating firm not less than A or its equivalent; (6) bonds issued, assumed, or guaranteed by the State of Israel; (7) interest-bearing banking deposits that are guaranteed or insured by the FDIC or the National Credit Union Share Insurance Fund (the "NCUSIF") or their respective successors; (8) interest-bearing banking deposits, other than those described in clause (7), that (i) are invested through a broker or institution with a main office or branch office in this state and selected by the District in compliance with the PFIA, (ii) the broker or institution arranges for the deposit of the funds in one or more federally insured depository institutions, wherever located, for the District's account, (iii) the full amount of the principal and accrued interest of the banking deposits is insured by the United States or an instrumentality of the United States, and (iv) the District appoints as its custodian of the banking deposits, in compliance with the PFIA, the institution in clause (8)(i) above, a bank, or a broker-dealer; (9) certificates of deposit and share certificates meeting the requirements of the PFIA (i) that are issued by an institution that has its main office or a branch office in the State and are guaranteed or insured by the FDIC or the NCUSIF, or their respective successors, or are secured as to principal by obligations described in clauses (1) through (8), above, or secured in accordance with Chapter 2257, Texas Government Code, or in any other manner and amount provided by law for District deposits, or (ii) where (a) the funds are invested by the District through a broker or institution that has a main office or branch office in the State and selected by the District in compliance with the PFIA, (b) the broker or institution arranges for the deposit of the funds in one or more federally insured depository institutions, wherever located, for the account of the District, (c) the full amount of the principal and accrued interest of each of the certificates of deposit is insured by the United States or an instrumentality of the United States; and (d) the District appoints, in compliance with the PFIA, the institution in clause (9)(ii)(a) above, a bank, or broker-dealer as custodian for the District with respect to the certificates of deposit; (10) fully collateralized repurchase agreements that have a defined termination date, are secured by a combin in clause (7), that (i) are invested through a broker or institution with a main office or branch office in this state and selected by repurchase agreements that have a defined termination date, are secured by a combination of cash and obligations described by clauses (1) or (12), which are pledged to the District, held in the District's name, and deposited at the time the investment is made with the District or with a third party selected and approved by the District, and are placed through a primary government securities dealer, as defined by the Federal Reserve, or a financial institution doing business in the State; (11) certain bankers' securities dealer, as defined by the Federal Reserve, or a financial institution doing business in the State; (11) certain bankers acceptances with a stated maturity of 270 days or less, if the short-term obligations of the accepting bank, or of the holding company of which the bank is the largest subsidiary, are rated not less than A-1 or P-1 or the equivalent by at least one nationally recognized credit rating agency; (12) commercial paper with a stated maturity of 365 days or less that is rated at least A-1 or P-1 or an equivalent by either (i) two nationally recognized credit rating agencies, or (ii) one nationally recognized credit rating agencies, or (ii) one nationally recognized credit rating agency if the commercial paper is fully secured by an irrevocable letter of credit issued by a United States or state bank; (13) no-load money market mutual funds registered with and regulated by the Securities and Exchange Commission and complies with Securities and Exchange Commission Rule 2a-7; (14) no-load mutual funds that are registered and regulated by the Securities and exchange Commission that have a weighted maturity of less than two years and either (i) have a duration of one year or more and are invested exclusively in obligations approved in this paragraph, or (ii) have a duration of less than one year and the investment portfolio is limited to investment grade securities, excluding asset backed securities; (15) guaranteed investment contracts that have a defined termination date and are secured by obligations described in clause (1), excluding obligations which the District is explicitly prohibited from investing in, and in an amount at least equal to the amount of bond proceeds invested under such contract; (16) aggregate repurchase agreement transactions entered into by an investing entity in conformity with the provisions of subsections (a-1), (f), and (g) of Section 2256.011 of the PFIA; and (17) securities lending programs if (i) the securities loaned under the program are 100% collateralized, in recognized investment rating firm at not less than A or its equivalent, or (c) cash invested in obligations described in clauses (1) through (8) above, clauses (12) through (14) above, or an authorized investment pool, (iv) the terms of a loan made under the program require that the securities being held as collateral be pledged to the District, held in the District's name, and deposited at the time the investment is made with the District or with a third party designated by the District, (v) a loan made under the program is placed through either a primarry government securities dealer or a financial institution doing business in the State, and (vi) the agreement to lend securities has a term of one year or less

The District may invest in such obligations directly or through government investment pools that invest solely in such obligations provided that the pools are rated no lower than "AAA" or "AAAm" or an equivalent by at least one nationally recognized rating service.

The District is specifically prohibited from investing in: (1) obligations whose payment represents the coupon payments on the outstanding principal balance of the underlying mortgage-backed security collateral and pays no principal; (2) obligations whose payment represents the principal stream of cash flow from the underlying mortgage-backed security and bears no interest; (3) collateralized mortgage obligations that have a stated final maturity of greater than 10 years; and (4) collateralized mortgage obligations the interest rate of which is determined by an index that adjusts opposite to the changes in a market index.

Under State law, the District may contract with an investment management firm registered under the Investment Advisers Act of 1940 (15 U.S.C. Section 80b-1 et seq.) or with the State Securities Board to provide for the investment and management of its public funds or other funds under its control for a term of up to two years, but the District retains ultimate responsibility as

fiduciary of its assets. In order to renew or extend such a contract, the District must do so by order, ordinance or resolution. The District has not contracted with, and has no present intention of contracting with, any such investment management firm or the Texas Securities Board to provide such services.

#### **Investment Policies**

Under State law, the District is required to invest its funds under written investment policies that primarily emphasize safety of principal and liquidity; that address investment diversification, yield, maturity, and the quality and capability of investment management; and that includes a list of authorized investments for District funds, maximum allowable stated maturity of any individual investment owned by the District and the maximum average dollar-weighted maturity allowed for pooled fund groups. All District funds must be invested consistent with a formally adopted "Investment Strategy Statement" that specifically addresses each fund's investment. Each Investment Strategy Statement will describe its objectives concerning: (1) suitability of investment type, (2) preservation and safety of principal, (3) liquidity, (4) marketability of each investment, (5) diversification of the portfolio, and (6) yield.

State law also requires that District investments must be made "with judgment and care, under prevailing circumstances, that a person of prudence, discretion, and intelligence would exercise in the management of the person's own affairs, not for speculation, but for investment, considering the probable safety of capital and the probable income to be derived". At least quarterly the investment officers of the District shall submit an investment report detailing: (1) the investment position of the District, (2) that all investment officers jointly prepared and signed the report, (3) the beginning market value, any additions and changes to market value and the ending value of each pooled fund group, (4) the book value and market value of each separately listed asset at the beginning and end of the reporting period, (5) the maturity date of each separately invested asset, (6) the account or fund or pooled fund group for which each individual investment was acquired, and (7) the compliance of the investment portfolio as it relates to: (a) adopted investment strategy statements and (b) State law. No person may invest District funds without express written authority from the Board.

#### **Additional Provisions**

Under State law, the District is additionally required to: (1) annually review its adopted policies and strategies, (2) adopt a rule, order, ordinance or resolution stating that it has reviewed its investment policy and investment strategies and records any changes made to either its investment policy or investment strategy in the respective rule, order, ordinance or resolution, (3) require any investment officers with personal business relationships or relatives with firms seeking to sell securities to the entity to disclose the relationship and file a statement with the Texas Ethics Commission and the Board; (4) require the qualified representative of firms offering to engage in an investment transaction with the District to: (a) receive and review the District's investment policy, (b) acknowledge that reasonable controls and procedures have been implemented to preclude investment transactions conducted between the District and the business organization that are not authorized by the District's investment policy (except to the extent that this authorization is dependent on an analysis of the makeup of the District's entire portfolio or requires an interpretation of subjective investment standards), and (c) deliver a written statement in a form acceptable to the District and the business organization attesting to these requirements; (5) perform an annual audit of the management controls on investments and adherence to the District's investment policy; (6) provide specific investment training for the Treasurer, Chief Financial Officer and investment officers; (7) restrict reverse repurchase agreements to not more than 90 days and restrict the investment in no-load mutual funds in the aggregate to no more than 15% of the District's monthly average fund balance, excluding bond proceeds and reserves and other funds held for debt service; (9) require local government investment pools to conform to the new disclosure, rating, net asset value, yield calculation, and advisory board requirements, and (10) at least annu

#### **Current Investments**

As of August 31, 2024, the District had approximately \$49,822,303 (unaudited) invested in Lone Star Investment Pool (which operates as money market equivalents) and \$34,474,007 (unaudited) invested at the local depository bank. The market value of such investments (as determined by the District by reference to published quotations, dealer bids, and comparable information) is approximately 100% of the book value. No funds of the District are invested in derivative securities; i.e., securities whose rate of return is determined by reference to some other instrument, index, or commodity.

# REGISTRATION AND QUALIFICATION OF BONDS FOR SALE

No registration statement relating to the Bonds has been filed with the SEC under the United States Securities Act of 1933, as amended, in reliance upon the exemption provided thereunder by Section 3(a)(2). The Bonds have not been approved or disapproved by the SEC, nor has the SEC passed upon the accuracy or adequacy of the Official Statement. The Bonds have not been registered or qualified under the Securities Act of Texas in reliance upon various exemptions contained therein; nor have the Bonds been registered or qualified under the securities acts of any other jurisdiction. The District assumes no responsibility for registration or qualification of the Bonds under the securities laws of any jurisdiction in which the Bonds may be sold, assigned, pledged, hypothecated or otherwise transferred. This disclaimer of responsibility for registration or qualification for sale or other disposition of the Bonds shall not be construed as an interpretation of any kind with regard to the availability of any exemption from securities registration or qualification provisions.

It is the obligation of the Purchaser to register or qualify the sale of the Bonds under the securities laws of any jurisdiction which so requires. The District agrees to cooperate, at the Purchaser's written request and sole expense, in registering or qualifying the Bonds or in obtaining an exemption from registration or qualification in any state where such action is necessary; provided, however, that the District shall not be required to qualify as a foreign corporation or to execute a general or special consent to service of process in any jurisdiction.

# CYBERSECURITY RISK MANAGEMENT

The District's operations are increasingly dependent on information technologies and services, which are exposed to cybersecurity risks and cyber incidents or attacks. While the District continually assesses and monitors its cybersecurity risks, the District may be subject to cyber-attacks from time to time. In response to such assessments and monitoring, the District takes actions it deems appropriate in response to cybersecurity risks, including, but not limited to, implementing cybersecurity training programs, obtaining technology improvements to mitigate cybersecurity risks, and taking other similar measures. To date, the District has not been the victim of any cyber-attack that has had a material adverse effect on its operations or financial condition. However, no assurance can be given that the District will fully prevent or successfully remediate the operational and/or financial impact of any cybersecurity incursions or incidents arising from events wholly or partially beyond the District's control, including electrical telecommunications outages, natural disasters or cyber-attacks initiated by criminal activities of individuals or organizations. Any such occurrence could materially and adversely affect the District's operations and/or financial condition.

#### FINANCIAL ADVISOR

SAMCO Capital Markets, Inc. is employed as Financial Advisor to the District to assist in the issuance of the Bonds. In this capacity, the Financial Advisor has compiled certain data relating to the Bonds that is contained in this Official Statement. The Financial Advisor has not independently verified any of the data contained herein or conducted a detailed investigation of the affairs of the District to determine the accuracy or completeness of this Official Statement. Because of their limited participation, the Financial Advisor assumes no responsibility for the accuracy or completeness of any of the information contained herein. The fee of the Financial Advisor for services with respect to the Bonds is contingent upon the issuance and sale of the Bonds. In the normal course of business, the Financial Advisor may from time to time sell investment securities to the District for the investment of bond proceeds or other funds of the District upon the request of the District.

The Financial Advisor has provided the following sentence for inclusion in this Official Statement. The Financial Advisor has reviewed the information in this Official Statement in accordance with, and as part of, its responsibilities to the District and, as applicable, to investors under the federal securities laws as applied to the facts and circumstances of this transaction, but the Financial Advisor does not guarantee the accuracy or completeness of such information.

# LEGAL INVESTMENTS AND ELIGIBILITY TO SECURE PUBLIC FUNDS IN TEXAS

Section 1201.041 of the Public Securities Procedures Act (Chapter 1201, Texas Government Code) provides that the Bonds are negotiable instruments governed by Chapter 8, Texas Business and Commerce Code, and are legal and authorized investments for insurance companies, fiduciaries, and trustees, and for the sinking funds of municipalities or other political subdivisions or public agencies of the State. With respect to investment in the Bonds by municipalities or other political subdivisions or public agencies of the State, the Public Funds Investment Act, Chapter 2256, Texas Government Code, requires that the Bonds be assigned a rating of not less than "A" or its equivalent as to investment quality by a national rating agency. See "RATING" herein. In addition, various provisions of the Texas Finance Code provide that, subject to a prudent investor standard, the Bonds are legal investments for state banks, savings banks, trust companies with at least \$1 million of capital, and savings and loan associations. The Bonds are eligible to secure deposits of any public funds of the State, its agencies, and its political subdivisions, and are legal security for those deposits to the extent of their market value.

The District has made no investigation of other laws, rules, regulations or investment criteria which might apply to such institutions or entities or which might limit the suitability of the Bonds for any of the foregoing purposes or limit the authority of such institutions or entities to purchase or invest in the Bonds for such purposes. The District has made no review of laws in other states to determine whether the Bonds are legal investments for various institutions in those states.

# CONTINUING DISCLOSURE OF INFORMATION

In the Order, the District has made the following agreement for the benefit of the holders and beneficial owners of the Bonds. The District is required to observe the agreement for so long as it remains obligated to advance funds to pay the Bonds. Under the agreement, the District will be obligated to provide certain updated financial information and operating data annually and timely notice of specified events to the MSRB. The information provided to the MSRB will be available to the public free of charge via the EMMA system at www.emma.msrb.org. See "APPENDIX E - THE PERMANENT SCHOOL FUND GUARANTEE PROGRAM" for a description of the TEA's continuing disclosure undertaking to provide certain updated financial information and operating data annually with respect to the Permanent School Fund and the State, as the case may be, and to provide timely notice of certain specified events related to the guarantee, to the MSRB.

# **Annual Reports**

The District will provide certain updated financial information and operating data annually to the MSRB. The information to be updated includes financial information and operating data with respect to the District of the general type included in this Official Statement in Appendix A (such information being the "Annual Operating Report"). The District will additionally provide financial statements of the District (the "Financial Statements"), that will be (i) prepared in accordance with the accounting principles described in Appendix D or such other accounting principles as the District may be required to employ from time to time pursuant to State law or regulation and shall be in substantially the form included in Appendix D and (ii) audited, if the District commissions an audit of such Financial Statements and the audit is completed within the period during which they must be provided. The District will update and provide the Annual Operating Report within six months after the end of each fiscal year and the Financial Statements within 12 months of the end of each fiscal year, in each case beginning with the fiscal year ending in and after 2024. The District may provide the Financial Statements earlier, including at the time it provides its Annual Operating Report, but if the audit of such Financial Statements is not complete within 12 months after any such fiscal year end, then the District shall file unaudited Financial Statements within such 12-month period and audited Financial Statements for the applicable fiscal year, when and if the audit report on such Financial Statements becomes available.

The District may provide updated information in full text or may incorporate by reference certain other publicly available documents, as permitted by Rule 15c2-12.

The District's current fiscal year end is August 31. Accordingly, the Annual Operating Report must be provided by the last day of February in each year, and the Financial Statements must be provided by August 31 of each year, unless the District changes its fiscal year. If the District changes its fiscal year, it will notify the MSRB of the change.

# **Notice of Certain Events**

The District will also provide timely notices of certain events to the MSRB. The District will provide notice of any of the following events with respect to the Bonds to the MSRB in a timely manner (but not in excess of ten business days after the occurrence of the event): (1) principal and interest payment delinquencies; (2) non-payment related defaults, if material; (3) unscheduled draws on debt service reserves reflecting financial difficulties; (4) unscheduled draws on credit enhancements reflecting financial difficulties; (5) substitution of credit or liquidity providers, or their failure to perform; (6) adverse tax opinions, the issuance by the IRS of proposed or final determinations of taxability, Notices of Proposed Issue (IRS Form 5701-TEB), or other material notices or determinations with respect to the tax status of the Bonds, or other material events affecting the tax status of the Bonds; (7) modifications to rights of holders of the Bonds, if material; (8) Bond calls, if material, and tender offers; (9) defeasances; (10) release, substitution, or sale of property securing repayment of the Bonds, if material; (11) rating changes; (12) bankruptcy, insolvency, receivership, or similar event of the District, which shall occur as described below; (13) the consummation of a merger, consolidation, or acquisition involving the District or the sale of all or substantially all of its assets, other than in the ordinary course of business, the entry into of a definitive agreement to undertake such an action or the termination of a definitive agreement relating to any such actions, other than pursuant to its terms, if material; (14) appointment of a successor or additional trustee or the change of name of a trustee, if material; and (15) incurrence of a financial obligation of the District, any of which affect security

holders, if material; and (16) default, event of acceleration, termination event, modification of terms, or others similar events under the terms of a financial obligation of the District, any of which reflect financial difficulties. In addition, the District will provide timely notice of any failure by the District to provide annual financial information in accordance with their agreement described above under "Annual Reports". The District will provide each notice described in this paragraph to the MSRB. Neither the Bonds nor the Order make any provision for a bond trustee, debt service reserves, credit enhancement (except for the Permanent School Fund guarantee), or liquidity enhancement.

For these purposes, (a) an event described in clause (12) of in the immediately preceding paragraph is considered to occur when any of the following occur: the appointment of a receiver, fiscal agent, or similar officer for the District in a proceeding under the United States Bankruptcy Code or in any other proceeding under state or federal law in which a court or governmental authority has assumed jurisdiction over substantially all of the assets or business of the District, or if such jurisdiction has been assumed by leaving the existing governing body and officials or officers in possession but subject to the supervision and orders of a court or governmental authority, or the entry of an order confirming a plan of reorganization, arrangement, or liquidation by a court or governmental authority having supervision or jurisdiction over substantially all of the assets or business of the District. For the purposes of the above describe event notices (15) and (16), the term "financial obligation" means a (i) debt obligation, (ii) derivative instrument entered into in connection with, or pledged as security or a source of payment for, an existing or planned debt obligation, or (iii) a guarantee of (i) or (ii); provided however, that a "financial obligation" shall not include municipal securities as to which a final official statement (as defined in Rule 15c2-12) has been provided to the MSRB consistent with the Rule 15c2-12.

#### **Availability of Information**

All information and documentation filing required to be made by the District in accordance with its undertaking made for the Bonds will be made with the MSRB in electronic format in accordance with MSRB guidelines. Access to such filings will be provided, without charge to the general public, by the MSRB through EMMA at www.emma.msrb.org.

#### **Limitations and Amendments**

The District has agreed to update information and to provide notices of events only as described above. The District has not agreed to provide other information that may be relevant or material to a complete presentation of its financial results of operations, condition, or prospects or agreed to update any information that has been provided except as described above. The District makes no representation or warranty concerning such information or concerning its usefulness to a decision to invest in or sell Bonds at any future date. The District disclaims any contractual or tort liability for damages resulting in whole or in part from any breach of its continuing disclosure agreement or from any statement made pursuant to its agreement, although holders of Bonds may seek a writ of mandamus to compel the District to comply with its agreement. Nothing in this paragraph is intended or shall act to disclaim, waive or limit the District's duties under federal or state securities laws.

The District may amend its continuing disclosure agreement to adapt to changed circumstances that arise from a change in legal requirements, a change in law, or a change in the identity, nature, status, or type of operations of the District, if, but only if, (1) the agreement, as so amended, would have permitted underwriters to purchase or sell Bonds in the initial primary offering in compliance with Rule 15c2-12, taking into account any amendments or interpretations of Rule 15c2-12 to the date of such amendment, as well as such changed circumstances, and (2) either (a) the holders of a majority in aggregate principal amount of the outstanding Bonds consent or (b) any qualified person unaffiliated with the District (such as nationally recognized bond counsel) determines that the amendment will not materially impair the interests of the holders and beneficial owners of the Bonds. The District may also amend or repeal the provisions of this continuing disclosure agreement if the SEC amends or repeals the applicable provision of Rule 15c2-12 or a court of final jurisdiction enters judgment that such provisions of Rule 15c2-12 are invalid, but only if and to the extent that the provisions of this sentence would not prevent an underwriter from lawfully purchasing or selling Bonds in the primary offering of the Bonds. If the District amends its agreement, it has agreed to include with the financial information and operating data next provided, in accordance with its agreement described above under "Annual Reports" an explanation, in narrative form, of the reasons for the amendment and of the impact of any change in the type of information and operating data so provided.

# **Compliance with Prior Undertakings**

During the past five years, the District has complied in all material respects with all continuing disclosure agreements made by it in accordance with the Rule 15c2-12.

#### LITIGATION

In the opinion of District officials, except as may be described in this Official Statement, the District is not a party to any litigation or other proceeding pending or to their knowledge threatened, in any court, agency or other administrative body (either state or federal) which, if decided adversely to the District, would have a material adverse effect on the financial condition of the District.

# **FORWARD-LOOKING STATEMENTS**

The statements contained in this Official Statement, and in any other information provided by the District, that are not purely historical, are forward-looking statements, including statements regarding the District's expectations, hopes, intentions, or strategies regarding the future. Readers should not place undue reliance on forward-looking statements. All forward-looking statements included in this Official Statement are based on information available to the District on the date hereof, and the District assumes no obligation to update any such forward-looking statements. It is important to note that the District's actual results could differ materially from those in such forward-looking statements.

The forward-looking statements herein are necessarily based on various assumptions and estimates and are inherently subject to various risks and uncertainties, including risks and uncertainties relating to the possible invalidity of the underlying assumptions and estimates and possible changes or developments in social, economic, business, industry, market, legal and regulatory circumstances and conditions and actions taken or omitted to be taken by third parties, including customers, suppliers, business partners and competitors, and legislative, judicial and other governmental authorities and officials. Assumptions related to the foregoing involve judgments with respect to, among other things, future economic, competitive, and market conditions and future business decisions, all of which are difficult or impossible to predict accurately and many of which are beyond the control of the District. Any of such assumptions could be inaccurate and, therefore, there can be no assurance that the forward-looking statements included in this Official Statement would prove to be accurate.

# **WINNING BIDDER**

On October 28, 2024, the Bonds were awarded to an investment bank or group of investment banks managed by J.P. Morgan Securities LLC (the "Purchaser") to purchase the Bonds at the interest rates shown on page ii of this Official Statement at a price of par, plus a reoffering premium of \$2,059,249.45, plus accrued interest on the Bonds from their Dated Date to their date of

initial delivery. The initial reoffering yields for the Bonds were supplied to the District by the Purchaser. The initial reoffering yields shown on page ii hereof will produce compensation to the Purchaser of approximately \$49,212.80.

#### NO LITIGATION AND OFFICIAL STATEMENT CERTIFICATION

At the time of payment for and delivery of the Initial Bond, the Purchaser will be furnished a certificate, executed by proper officials of the District, acting in their official capacities, to the effect that to the best of their knowledge and belief: (a) the descriptions and statements of or pertaining to the District contained in its Official Statement, and any addenda, supplement or amendment thereto, for the Bonds, on the date of such Official Statement, on the date of sale of said Bonds and the acceptance of the best bid therefor, and on the date of initial delivery of the Bonds, were and are true and correct in all material respects; (b) insofar as the District and its affairs, including its financial affairs, are concerned, such Official Statement did not and does not contain an untrue statement of a material fact or omit to state a material fact required to be stated therein or necessary to make the statements therein, in the light of the circumstances under which they were made, not misleading; (c) insofar as the descriptions and statements including financial data, of or pertaining to entities, other than the District, and their activities contained in such Official Statement are concerned, such statements and data have been obtained from sources which the District believes to be reliable and the District has no reason to believe that they are untrue in any material respect; (d) except as may be otherwise described in the Official Statement, there has been no material adverse change in the financial condition of the District, since August 31, 2023, the date of the last financial statements of the District appearing in the Official Statement; and (e) no litigation of any nature has been filed or is pending, as of the date hereof, to restrain or enjoin the issuance or delivery of the Bonds.

# **CONCLUDING STATEMENT**

No person has been authorized to give any information or to make any representations other than those contained in this Official Statement, and if given or made, such other information or representations must not be relied upon as having been authorized by the District. This Official Statement does not constitute an offer to sell or solicitation of an offer to buy in any state in which such offer or solicitation is not authorized or in which the person making such offer or solicitation is not qualified to do so or to any person to whom it is unlawful to make such offer of solicitation.

The information set forth herein has been obtained from the District's records, audited financial statements and other sources which the District considers to be reliable. There is no guarantee that any of the assumptions or estimates contained herein will ever be realized. All of the summaries of the statutes, documents and the Order contained in this Official Statement are made subject to all of the provisions of such statutes, documents, and the Order. These summaries do not purport to be complete statements of such provisions and reference is made to such summarized documents for further information. Reference is made to official documents in all respects.

The Bond Order authorized the Pricing Officer to approve the form and content of this Official Statement and any addenda, supplement or amendment thereto and authorized its further use in the re-offering of the Bonds by the Purchaser. This Official Statement has been approved by the Pricing Officer of the District for distribution in accordance with the provisions of Rule 15c2-12.

/s/ Dr. Jack Lee
Pricing Officer

# **BULLARD INDEPENDENT SCHOOL DISTRICT**

# Schedule I - Schedule of Refunded Bonds

# **Unlimited Tax Refunding Bonds, Series 2014**

Maturities Being Redeemed	Original CUSIP		Principal Amount Outstanding	Interest Rate	 Principal Amount Being Refunded	Call Date	An	ncipal nount efunded
2/15/2026	120214NB3	\$	1,425,000.00	4.000%	\$ 1,425,000.00	February 15, 2025		_
2/15/2027	120214NC1		1,475,000.00	4.000%	1,475,000.00	February 15, 2025		-
2/15/2028	120214ND9		1,520,000.00	4.000%	1,520,000.00	February 15, 2025		-
2/15/2029	120214NE7		1,570,000.00	4.000%	1,570,000.00	February 15, 2025		-
2/15/2030	120214NF4		1,635,000.00	4.000%	1,635,000.00	February 15, 2025		-
		-	7,625,000.00		7,625,000.00		\$	-

# Unlimited Tax School Building & Refunding Bonds, Series 2015

Maturities Being Redeemed	Original CUSIP	Principal Amount Outstanding	Interest Rate	Principal Amount Being Refunded	Call Date	Principal Amount Unrefunded
2/15/2026	120214PL9	\$ 880,000.00	4.000%	\$ 880,000.00	February 15, 2025	-
2/15/2027	120214PM7	925,000.00	4.000%	925,000.00	February 15, 2025	-
2/15/2028	120214PN5	980,000.00	4.000%	980,000.00	February 15, 2025	-
2/15/2029	120214PP0	1,035,000.00	5.000%	1,035,000.00	February 15, 2025	-
2/15/2030	120214PQ8	1,090,000.00	5.000%	1,090,000.00	February 15, 2025	-
2/15/2031	120214PR6	1,435,000.00	5.000%	1,435,000.00	February 15, 2025	-
2/15/2032	120214PS4	490,000.00	3.250%	490,000.00	February 15, 2025	-
2/15/2033	120214PT2	510,000.00	3.375%	510,000.00	February 15, 2025	-
2/15/2034	120214PU9	525,000.00	3.500%	525,000.00	February 15, 2025	-
2/15/2035	120214PV7	2,025,000.00	5.000%	2,025,000.00	February 15, 2025	-
2/15/2036	120214PW5	2,130,000.00	5.000%	2,130,000.00	February 15, 2025	-
2/15/2037	120214PX3	2,235,000.00	5.000%	2,235,000.00	February 15, 2025	-
2/15/2038	120214PY1	2,350,000.00	5.000%	2,350,000.00	February 15, 2025	-
2/15/2039	120214PZ8	2,470,000.00	5.000%	2,470,000.00	February 15, 2025	-
2/15/2040	120214QA2	2,600,000.00	5.000%	2,600,000.00	February 15, 2025	-
		\$ 21,680,000.00		\$ 21,680,000.00		\$ -



# APPENDIX A FINANCIAL INFORMATION OF THE DISTRICT



# **BULLARD INDEPENDENT SCHOOL DISTRICT**

#### **Financial Information**

# ASSESSED VALUATION (1)

2024/25 Total Valuation		\$ 3,253,623,768
Less Exemptions & Deductions (2):		
State Homestead Exemption	\$ 424,304,972	
State Over-65 Exemption	17,232,182	
Disabled Exemption	46,035,160	
Veterans Exemption	1,699,429	
Surviving Spouse Disabled Veteran Exemption	1,800,199	
Solar / Wind Power Exemption Loss	25,186	
Prorations & Other Partial Exemptions	85,378	
Productivity Loss	490,688,609	
Homestead Cap Loss	199,759,661	
Non-Homestead (23.231) Cap Loss	41,219,563	
` ' '	\$ 1,222,850,339	
2024/25 Certified Net Taxable Valuation		\$ 2,030,773,429

<sup>(1)</sup> Source: Certified Values from the Cherokee and Smith County Appraisal Districts as of July 2024. The passage of a Texas constitutional amendment on November 7, 2023 increased the homestead exemption from \$40,000 to \$100,000. See "AD VALOREM TAX PROCEDURES — Residential Homestead Exemptions" in this Official Statement.
(2) Excludes the values on which property taxes are frozen for persons 65 years of age or older and disabled taxpayers, which totaled \$183,584,775 for 2023/24.

#### **VOTED GENERAL OBLIGATION DEBT**

Unlimited Tax Bonds Outstanding <sup>(1)</sup> Less: The Refunded Bonds Plus: The Bonds Total Unlimited Tax Bonds <sup>(1)</sup>		\$ 152,800,000 (29,305,000) 27,825,000 151,320,000
Less: Estimated Interest & Sinking Fund Balance (As of August 31, 2024) (2) Net General Obligation Debt		\$ (3,900,000) 147,420,000
Ratio of Net G.O. Debt to Net Taxable Valuation (3)	7.26%	

2025 Population Estimate (4) 13,556 Per Capita Net Taxable Valuation \$149,806 Per Capita Net G.O. Debt \$10,875

# PROPERTY TAX RATES AND COLLECTIONS

	Net							
	Taxable				% Co			
Fiscal Year	 Valuation		Tax Rate	_	Current (7)		Total (7)	
2006/07	\$ 005,125,097	(1)	\$ 1.4870	(8)	96.74%		99.70%	
2007/08	660,230,707	(1)	1.4700	(8)	96.60%		99.54%	
2008/09	120,101,000	(1)	1.4700		97.51%		100.02%	
2009/10	759,424,879	(1)	1.4700		96.89%		100.27%	
2010/11	773,450,138	(1)	1.4700		96.59%		98.93%	
2011/12	816,375,246	(1)	1.4700		96.54%		99.39%	
2012/13	817,630,444	(1)	1.4700		96.78%		99.41%	
2013/14	851,357,814	(1)	1.4700		96.95%		99.44%	
2014/15	902,714,317	(1)	1.4700		97.05%		99.42%	
2015/16	919,026,100	(1) (2)	1.6700		97.42%		101.02%	
2016/17	1,004,576,010	(1) (2)	1.6700		97.90%		100.34%	
2017/18	1,082,465,806	(1) (2)	1.6700		98.07%		99.88%	
2018/19	1,140,436,464	(1) (2)	1.6300		98.17%		99.82%	
2019/20	1,207,193,380	(1) (2)	1.4700	(9)	98.17%		99.99%	
2020/21	1,328,705,464	(1) (2)	1.3753		98.38%		100.31%	
2021/22	1,440,671,408	(1) (2)	1.3563		98.35%		100.18%	
2022/23	1,675,430,399	(1) (3)	1.4346		98.21%		99.44%	
2023/24	1,817,492,432	(1) (4)	1.2492		92.00%	(10)	92.00%	(1
2024/25	2,030,773,429	(4) (5)	1.2469		(In Proces	s of C	Collection)	

<sup>(1)</sup> Excludes interest accreted on outstanding capital appreciation bonds.
(2) Source: Bullard ISD Estimate.
(3) The ratio of Net G.O. Debt to Net Taxable Valuation above does not include Maintenance Tax Notes which are payable solely from the limited maintenance and operations tax or other lawfully available funds of the District. See "CURRENT PUBLIC SCHOOL FINANCE SYSTEM," "DEBT SERVICE REQUIREMENTS," "MAINTENANCE TAX OBLIGATIONS DEBT SERVICE REQUIREMENTS" and the "Audited Financial Report Fiscal Year Ended August 31, 2023" in Appendix D for more information relative to the District's long-term obligations other than unlimited tax bonds.

(4) Source: The Municipal Advisory Council of Texas.

<sup>(1)</sup> Source: Comptroller of Public Accounts - Property Tax Division.
(2) The passage of a Texas constitutional amendment on November 3, 2015 increased the homestead exemption from \$15,000 to \$25,000.
(3) The passage of a Texas constitutional amendment on May 7, 2022 increased the homestead exemption from \$25,000 to \$40,000.
(4) The passage of a Texas constitutional amendment on November 7, 2023 increased the homestead exemption from \$40,000 to \$100,000.
(5) Source: Certified Values from the Cherokee and Smith County Appraisal Districts as of July 2024.
(6) Source: Bullard ISD Audited Financial Statements.

<sup>(</sup>o) Source. Bullard ISD Adulter Prilarical Statements.

(7) Excludes penalties and interest.

(8) The decline in the District's Maintenance & Operation Tax from the 2006/07 fiscal year to the 2007/08 fiscal year is a function of House Bill 1 adopted by the Texas Legislature in May 2006. See "STATE AND LOCAL FUNDING OF SCHOOL DISTRICTS IN TEXAS" and "CURRENT PUBLIC SCHOOL FINANCE SYSTEM" in this Official Statement.

(9) The decline in the District's Maintenance & Operation Tax from the 2018/19 fiscal year to the 2019/20 fiscal year is a function of House Bill 3 adopted by the Texas Legislature in June 2019. See "CURRENT PUBLIC SCHOOL FINANCE SYSTEM-Local Funding for School Districts" in this Official Statement.

(10) Source: Bullard ISD Estimate.

# TAX RATE DISTRIBUTION (1)

	2020/21	2021/22	2022/23	2023/24	2024/25
Maintenance & Operations (2)	\$0.9953	\$0.9520	\$0.9346	\$0.7492	\$0.7469
Debt Service	\$0.3800	\$0.4043	\$0.5000	\$0.5000	\$0.5000
Total Tax Rate	\$1.3753	\$1.3563	\$1.4346	\$1.2492	\$1.2469

<sup>(1)</sup> On September 18, 2010, the District successfully held a tax ratification election at which the voters of the District approved a maintenance and operations tax not to exceed \$1.17. (2) The decline in the District's Maintenance & Operations Tax from the 2020/21 fiscal year to the 2024/25 fiscal year is a function of House Bill 3 adopted by the Texas Legislature in June 2019

# **VALUATION AND FUNDED DEBT HISTORY**

Fiscal Year	Net Taxable Valuation	Bond Debt Outstanding (1)	Ratio Debt to A.V. (2)
2006/07	\$ 605,123,697	\$ 41,008,412	6.78%
2007/08	660,230,707	40,143,458	6.08%
2008/09	723,134,335	39,169,028	5.42%
2009/10	759,424,879	38,065,112	5.01%
2010/11	773,450,138	37,502,012	4.85%
2011/12	816,375,246	36,677,061	4.49%
2012/13	817,630,444	36,160,986	4.42%
2013/14	851,357,814	35,654,833	4.19%
2014/15	902,714,317	72,271,324	8.01%
2015/16	919,026,100	70,505,533	7.67%
2016/17	1,004,576,010	68,695,533	6.84%
2017/18	1,082,465,806	66,185,533	6.11%
2018/19	1,140,436,464	64,290,533	5.64%
2019/20	1,207,193,380	62,345,533	5.16%
2020/21	1,328,705,464	60,350,533	4.54%
2021/22	1,440,671,408	138,245,000	9.60%
2022/23	1,675,430,399	155,570,000	9.29%
2023/24	1,817,492,432	152,800,000	8.41%
2024/25	2,030,773,429 <sup>(3)</sup>	148,615,000 <sup>(4)</sup>	7.32%

# **ESTIMATED OVERLAPPING DEBT STATEMENT**

Taxing Body		Amount	Percent Overlapping	Amount Overlapping		
Bullard, City of	\$	4,480,000	100.00%	\$	4,480,000	
Cherokee County		-	16.03%		-	
Smith County		217,740,000	5.17%		11,257,158	
Total Overlapping Debt <sup>(1)</sup>				\$	15,737,158	
Bullard Independent School District (2)					147,420,000	
Total Direct & Overlapping Debt (1) (2)				\$	163,157,158	
Ratio of Net Direct & Overlapping Debt to Net Ta	axable Valu	ation	8.03%			

<sup>(1)</sup> Equals gross debt less self-supporting debt.

Per Capita Direct & Overlapping Debt

Source: Municipal Advisory Council of Texas. The District has not independently verified the accuracy or completeness of such information (except for the amounts relating to the District), and no person should rely upon such information as being accurate or complete.

\$12,036

<sup>(1)</sup> At fiscal year end. Excludes interest accreted on outstanding capital appreciation bonds.
(2) See "CURRENT PUBLIC SCHOOL FINANCE SYSTEM" in this Official Statement, "DEBT SERVICE REQUIREMENTS" and "MAINTENANCE TAX OBLIGATIONS DEBT SERVICE REQUIREMENTS" in this Appendix and see the "Audited Financial Report Fiscal Year Ended August 31, 2023" in Appendix D for more information.

<sup>(3)</sup> Source: Certified Values from the Cherokee and Smith County Appraisal Districts as of July 2024.

<sup>(4)</sup> Includes the Bonds and excludes the Refunded Bonds.

<sup>(2)</sup> Includes the Bonds and excludes the Refunded Bonds. Excludes the interest accreted on outstanding capital appreciation bonds.

# 2024/25 Top Ten Taxpayers (1)

				% of Net	
Name of Taxpayer	Type of Business	T	axable Value	Valuation	
Helmerich & Payne	Oil & Gas	\$	51,412,443	2.53%	
Oncor Electric Delivery Co	Electric Utility		10,030,990	0.49%	
Residence Papillon LLC	Residential Land		9,087,745	0.45%	
Gladney Properties LLC	Real Estate		8,950,000	0.44%	
Eagles Bluff Club LLC	Country Club		6,179,492	0.30%	
Smith Property Revocable Living Trust	Trust		6,121,069	0.30%	
Poseidon Chino Corporate Center LLC	Convenience Store		4,758,510	0.23%	
Jacobus Cornelis Family LP	Residential		4,374,800	0.22%	
Brookeshire Grocery	Grocery Retail		4,103,520	0.20%	
Bullard Ranch Series	Ranch		3,545,257	0.17%	
		\$	108,563,826	5.35%	

# 2023/24 Top Ten Taxpayers (2)

% of Net Name of Taxpayer Type of Business Taxable Value Valuation \$ Helmerich & Payne Oil & Gas 37,433,930 2.06% Oncor Electric Delivery Co **Electric Utility** 10,179,230 0.56% Gladney Properties LLC Real Estate 8,411,136 0.46% Residence Papillon LLC Residential Land 8,162,534 0.45% Eagles Bluff Club LLC Country Club 6,215,640 0.34% Smith Property Revocable Living Trust Trust 5,981,303 0.33% Poseidon Chino Corporate Center LLC Convenience Store 4,537,130 0.25% Brookshire Grocery Co Grocery Retail 4,333,882 0.24% Jacobus Cornelis Family LP Residential 4,144,060 0.23% **Bullard Ranch Series** Ranch 3,617,167 0.20% 93,016,012 5.12%

# 2022/23 Top Ten Taxpayers (2)

% of Net

				70 OI 11CL	
Name of Taxpayer	Type of Business	T	Taxable Value		
Helmerich & Payne	Oil & Gas	\$	43,593,610	2.60%	
Gladney Properties LLC	Real Estate		10,051,082	0.60%	
Jason Campbell Custom Homes 5 LP	Home Builder		9,989,684	0.60%	
Oncor Electric Delivery Co	Electric Utility		8,875,156	0.53%	
Jacobus Cornelis Family LP	Residential		6,144,760	0.37%	
Eagles Bluff Club LLC	Country Club		5,594,740	0.33%	
Smith Property Revocable Living Trust	Trust		5,026,787	0.30%	
7E TX 655 S Doctor M. Roper Pkwy Bullard LLC	Convenience Store		4,631,000	0.28%	
Brookshire Grocery Co	Grocery Retail		4,230,978	0.25%	
Cherokee County Electric Co-Op	Electric Utility		4,107,635	0.25%	
		\$	102,245,432	6.10%	

<sup>(1)</sup> Source: The Cherokee and Smith County Appraisal Districts.

<sup>(2)</sup> Source: Comptroller of Public Accounts - Property Tax Division.

Category		2024/25 (1)	% of <u>Total</u>		<u>2023/24</u> <sup>(2)</sup>	% of <u>Total</u>		<u>2022/23</u> <sup>(2)</sup>	% of <u>Total</u>
Real, Residential, Single-Family	\$	2,100,250,414	64.55%	\$	1,924,096,672	67.05%	\$	1,455,245,098	63.10%
Real, Residential, Multi-Family		38,894,523	1.20%		29,094,694	1.01%		18,130,735	0.79%
Real, Vacant Lots/Tracts		82,351,285	2.53%		61,994,726	2.16%		71,998,579	3.12%
Real, Qualified Land & Improvements		500,559,945	15.38%		362,152,140	12.62%		343,846,916	14.91%
Real, Non-Qualified Land & Improvements		319,036,359	9.81%		304,801,703	10.62%		243,619,612	10.56%
Real, Commercial & Industrial		91,866,765	2.82%		78,577,713	2.74%		71,567,834	3.10%
Oil & Gas		2,764,760	0.08%		2,341,187	0.08%		2,795,105	0.12%
Utilities		21,479,578	0.66%		21,233,374	0.74%		20,622,295	0.89%
Tangible Personal, Commercial & Industrial		78,078,766	2.40%		62,620,931	2.18%		65,243,904	2.83%
Tangible Personal, Mobile Homes & Other		12,031,552	0.37%		13,896,534	0.48%		10,240,565	0.44%
Tangible Personal, Residential Inventory		5,958,008	0.18%		8,557,163	0.30%		2,579,086	0.11%
Tangible Personal, Special Inventory		351,813	0.01%		357,359	0.01%		337,417	0.01%
Total Appraised Value	\$	3,253,623,768	100.00%	\$	2,869,724,196	100.00%	\$	2,306,227,146	100.00%
Less:									
Homestead Cap Adjustment	\$	199,759,661		\$	249,950,385		\$	90,632,727	
Non-Homestead (23.231) Cap Adjustment		41,219,563			-			-	
Productivity Loss		490,688,609	(0)		351,532,434	(0)		333,952,833	400
Exemptions	_	491,182,506	(3)	_	450,748,945	(3)	_	206,211,187	(4)
Total Exemptions/Deductions <sup>(6)</sup>	\$	1,222,850,339		\$	1,052,231,764		\$	630,796,747	
Net Taxable Assessed Valuation	\$	2,030,773,429		\$	1,817,492,432		\$	1,675,430,399	
Category		<u>2021/22</u> <sup>(2)</sup>	% of <u>Total</u>		2020/21 <sup>(2)</sup>	% of <u>Total</u>		2019/20 <sup>(2)</sup>	% of <u>Total</u>
	\$		<u>Total</u>	\$		<u>Total</u>	\$		<u>Total</u>
Real, Residential, Single-Family	\$	1,173,424,226	<u>Total</u> 60.37%	\$	1,067,626,307	<u>Total</u> 60.45%	\$	978,264,087	<b>Total</b> 59.97%
	\$	1,173,424,226 15,342,735	Total 60.37% 0.79%	\$	1,067,626,307 13,562,181	Total 60.45% 0.77%	\$		Total 59.97% 0.78%
Real, Residential, Single-Family Real, Residential, Multi-Family	\$	1,173,424,226	<u>Total</u> 60.37%	\$	1,067,626,307	<u>Total</u> 60.45%	\$	978,264,087 12,710,748	<b>Total</b> 59.97%
Real, Residential, Single-Family Real, Residential, Multi-Family Real, Vacant Lots/Tracts	\$	1,173,424,226 15,342,735 45,991,337	Total 60.37% 0.79% 2.37%	\$	1,067,626,307 13,562,181 42,381,219	Total 60.45% 0.77% 2.40%	\$	978,264,087 12,710,748 43,026,151	Total 59.97% 0.78% 2.64%
Real, Residential, Single-Family Real, Residential, Multi-Family Real, Vacant Lots/Tracts Real, Qualified Land & Improvements	\$	1,173,424,226 15,342,735 45,991,337 345,272,544	Total 60.37% 0.79% 2.37% 17.76%	\$	1,067,626,307 13,562,181 42,381,219 304,101,483	Total 60.45% 0.77% 2.40% 17.22%	\$	978,264,087 12,710,748 43,026,151 304,171,791	Total 59.97% 0.78% 2.64% 18.65%
Real, Residential, Single-Family Real, Residential, Multi-Family Real, Vacant Lots/Tracts Real, Qualified Land & Improvements Real, Non-Qualified Land & Improvements	\$	1,173,424,226 15,342,735 45,991,337 345,272,544 202,189,974	Total 60.37% 0.79% 2.37% 17.76% 10.40%	\$	1,067,626,307 13,562,181 42,381,219 304,101,483 178,233,954	Total 60.45% 0.77% 2.40% 17.22% 10.09%	\$	978,264,087 12,710,748 43,026,151 304,171,791 163,506,771	Total 59.97% 0.78% 2.64% 18.65% 10.02%
Real, Residential, Single-Family Real, Residential, Multi-Family Real, Vacant Lots/Tracts Real, Qualified Land & Improvements Real, Non-Qualified Land & Improvements Real, Commercial & Industrial	\$	1,173,424,226 15,342,735 45,991,337 345,272,544 202,189,974 68,003,778	Total 60.37% 0.79% 2.37% 17.76% 10.40% 3.50%	\$	1,067,626,307 13,562,181 42,381,219 304,101,483 178,233,954 58,216,336	Total 60.45% 0.77% 2.40% 17.22% 10.09% 3.30%	\$	978,264,087 12,710,748 43,026,151 304,171,791 163,506,771 48,069,985	59.97% 0.78% 2.64% 18.65% 10.02% 2.95%
Real, Residential, Single-Family Real, Residential, Multi-Family Real, Vacant Lots/Tracts Real, Qualified Land & Improvements Real, Non-Qualified Land & Improvements Real, Commercial & Industrial Oil & Gas	\$	1,173,424,226 15,342,735 45,991,337 345,272,544 202,189,974 68,003,778 1,350,572	Total 60.37% 0.79% 2.37% 17.76% 10.40% 3.50% 0.07%	\$	1,067,626,307 13,562,181 42,381,219 304,101,483 178,233,954 58,216,336 2,093,753	Total 60.45% 0.77% 2.40% 17.22% 10.09% 3.30% 0.12%	\$	978,264,087 12,710,748 43,026,151 304,171,791 163,506,771 48,069,985 2,168,455	Total 59.97% 0.78% 2.64% 18.65% 10.02% 2.95% 0.13%
Real, Residential, Single-Family Real, Residential, Multi-Family Real, Vacant Lots/Tracts Real, Qualified Land & Improvements Real, Non-Qualified Land & Improvements Real, Commercial & Industrial Oil & Gas Utilities	\$	1,173,424,226 15,342,735 45,991,337 345,272,544 202,189,974 68,003,778 1,350,572 18,991,068	Total 60.37% 0.79% 2.37% 17.76% 10.40% 3.50% 0.07% 0.98%	\$	1,067,626,307 13,562,181 42,381,219 304,101,483 178,233,954 58,216,336 2,093,753 18,453,919	Total 60.45% 0.77% 2.40% 17.22% 10.09% 3.30% 0.12% 1.04%	\$	978,264,087 12,710,748 43,026,151 304,171,791 163,506,771 48,069,985 2,168,455 17,148,647	Total 59.97% 0.78% 2.64% 18.65% 10.02% 2.95% 0.13% 1.05%
Real, Residential, Single-Family Real, Residential, Multi-Family Real, Vacant Lots/Tracts Real, Qualified Land & Improvements Real, Non-Qualified Land & Improvements Real, Commercial & Industrial Oil & Gas Utilities Tangible Personal, Commercial & Industrial	\$	1,173,424,226 15,342,735 45,991,337 345,272,544 202,189,974 68,003,778 1,350,572 18,991,068 52,806,928	Total 60.37% 0.79% 2.37% 17.76% 10.40% 3.50% 0.07% 0.98% 2.72%	\$	1,067,626,307 13,562,181 42,381,219 304,101,483 178,233,954 58,216,336 2,093,753 18,453,919 60,069,277	Total  60.45% 0.77% 2.40% 17.22% 10.09% 3.30% 0.12% 1.04% 3.40%	\$	978,264,087 12,710,748 43,026,151 304,171,791 163,506,771 48,069,985 2,168,455 17,148,647 48,158,148	Total 59.97% 0.78% 2.64% 18.65% 10.02% 2.95% 0.13% 1.05% 2.95%
Real, Residential, Single-Family Real, Residential, Multi-Family Real, Vacant Lots/Tracts Real, Qualified Land & Improvements Real, Non-Qualified Land & Improvements Real, Commercial & Industrial Oil & Gas Utilities Tangible Personal, Commercial & Industrial Tangible Personal, Mobile Homes & Other	\$	1,173,424,226 15,342,735 45,991,337 345,272,544 202,189,974 68,003,778 1,350,572 18,991,068 52,806,928 7,492,282	Total  60.37% 0.79% 2.37% 17.76% 10.40% 3.50% 0.07% 0.98% 2.72% 0.39%	\$	1,067,626,307 13,562,181 42,381,219 304,101,483 178,233,954 58,216,336 2,093,753 18,453,919 60,069,277 5,724,001	Total  60.45% 0.77% 2.40% 17.22% 10.09% 3.30% 0.12% 1.04% 3.40% 0.32%	\$	978,264,087 12,710,748 43,026,151 304,171,791 163,506,771 48,069,985 2,168,455 17,148,647 48,158,148 4,482,728	Total 59.97% 0.78% 2.64% 18.65% 10.02% 2.95% 0.13% 1.05% 2.95% 0.27%
Real, Residential, Single-Family Real, Residential, Multi-Family Real, Vacant Lots/Tracts Real, Qualified Land & Improvements Real, Non-Qualified Land & Improvements Real, Commercial & Industrial Oil & Gas Utilities Tangible Personal, Commercial & Industrial Tangible Personal, Mobile Homes & Other Tangible Personal, Residential Inventory	\$	1,173,424,226 15,342,735 45,991,337 345,272,544 202,189,974 68,003,778 1,350,572 18,991,068 52,806,928 7,492,282 12,449,976	Total  60.37% 0.79% 2.37% 17.76% 10.40% 3.50% 0.07% 0.98% 2.72% 0.39% 0.64%	\$	1,067,626,307 13,562,181 42,381,219 304,101,483 178,233,954 58,216,336 2,093,753 18,453,919 60,069,277 5,724,001 15,350,459	Total  60.45% 0.77% 2.40% 17.22% 10.09% 3.30% 0.12% 1.04% 3.40% 0.32% 0.87%	\$	978,264,087 12,710,748 43,026,151 304,171,791 163,506,771 48,069,985 2,168,455 17,148,647 48,158,148 4,482,728 9,229,577	Total 59.97% 0.78% 2.64% 18.65% 10.02% 2.95% 0.13% 1.05% 2.95% 0.27% 0.57%
Real, Residential, Single-Family Real, Residential, Multi-Family Real, Vacant Lots/Tracts Real, Qualified Land & Improvements Real, Non-Qualified Land & Improvements Real, Commercial & Industrial Oil & Gas Utilities Tangible Personal, Commercial & Industrial Tangible Personal, Mobile Homes & Other Tangible Personal, Residential Inventory Tangible Personal, Special Inventory	_	1,173,424,226 15,342,735 45,991,337 345,272,544 202,189,974 68,003,778 1,350,572 18,991,068 52,806,928 7,492,282 12,449,976 383,436	Total  60.37% 0.79% 2.37% 17.76% 10.40% 3.50% 0.07% 0.98% 2.72% 0.39% 0.64% 0.02%	_	1,067,626,307 13,562,181 42,381,219 304,101,483 178,233,954 58,216,336 2,093,753 18,453,919 60,069,277 5,724,001 15,350,459 298,178	Total  60.45% 0.77% 2.40% 17.22% 10.09% 3.30% 0.12% 1.04% 3.40% 0.32% 0.87% 0.02%		978,264,087 12,710,748 43,026,151 304,171,791 163,506,771 48,069,985 2,168,455 17,148,647 48,158,148 4,482,728 9,229,577 277,517	59.97% 0.78% 2.64% 18.65% 10.02% 2.95% 0.13% 1.05% 2.95% 0.27% 0.57% 0.02%
Real, Residential, Single-Family Real, Residential, Multi-Family Real, Vacant Lots/Tracts Real, Qualified Land & Improvements Real, Non-Qualified Land & Improvements Real, Commercial & Industrial Oil & Gas Utilities Tangible Personal, Commercial & Industrial Tangible Personal, Mobile Homes & Other Tangible Personal, Residential Inventory Tangible Personal, Special Inventory  Total Appraised Value	_	1,173,424,226 15,342,735 45,991,337 345,272,544 202,189,974 68,003,778 1,350,572 18,991,068 52,806,928 7,492,282 12,449,976 383,436	Total  60.37% 0.79% 2.37% 17.76% 10.40% 3.50% 0.07% 0.98% 2.72% 0.39% 0.64% 0.02%	_	1,067,626,307 13,562,181 42,381,219 304,101,483 178,233,954 58,216,336 2,093,753 18,453,919 60,069,277 5,724,001 15,350,459 298,178	Total  60.45% 0.77% 2.40% 17.22% 10.09% 3.30% 0.12% 1.04% 3.40% 0.32% 0.87% 0.02%		978,264,087 12,710,748 43,026,151 304,171,791 163,506,771 48,069,985 2,168,455 17,148,647 48,158,148 4,482,728 9,229,577 277,517	59.97% 0.78% 2.64% 18.65% 10.02% 2.95% 0.13% 1.05% 2.95% 0.27% 0.57% 0.02%
Real, Residential, Single-Family Real, Residential, Multi-Family Real, Vacant Lots/Tracts Real, Qualified Land & Improvements Real, Non-Qualified Land & Improvements Real, Commercial & Industrial Oil & Gas Utilities Tangible Personal, Commercial & Industrial Tangible Personal, Mobile Homes & Other Tangible Personal, Residential Inventory Tangible Personal, Special Inventory  Total Appraised Value  Less:	\$	1,173,424,226 15,342,735 45,991,337 345,272,544 202,189,974 68,003,778 1,350,572 18,991,068 52,806,928 7,492,282 12,449,976 383,436	Total  60.37% 0.79% 2.37% 17.76% 10.40% 3.50% 0.07% 0.98% 2.72% 0.39% 0.64% 0.02%	\$	1,067,626,307 13,562,181 42,381,219 304,101,483 178,233,954 58,216,336 2,093,753 18,453,919 60,069,277 5,724,001 15,350,459 298,178	Total  60.45% 0.77% 2.40% 17.22% 10.09% 3.30% 0.12% 1.04% 3.40% 0.32% 0.87% 0.02%	\$	978,264,087 12,710,748 43,026,151 304,171,791 163,506,771 48,069,985 2,168,455 17,148,647 48,158,148 4,482,728 9,229,577 277,517	59.97% 0.78% 2.64% 18.65% 10.02% 2.95% 0.13% 1.05% 2.95% 0.27% 0.57% 0.02%
Real, Residential, Single-Family Real, Residential, Multi-Family Real, Vacant Lots/Tracts Real, Qualified Land & Improvements Real, Non-Qualified Land & Improvements Real, Commercial & Industrial Oil & Gas Utilities Tangible Personal, Commercial & Industrial Tangible Personal, Mobile Homes & Other Tangible Personal, Residential Inventory Tangible Personal, Special Inventory  Total Appraised Value  Less: Homestead Cap Adjustment	\$	1,173,424,226 15,342,735 45,991,337 345,272,544 202,189,974 68,003,778 1,350,572 18,991,068 52,806,928 7,492,282 12,449,976 383,436	Total  60.37% 0.79% 2.37% 17.76% 10.40% 3.50% 0.07% 0.98% 2.72% 0.39% 0.64% 0.02%	\$	1,067,626,307 13,562,181 42,381,219 304,101,483 178,233,954 58,216,336 2,093,753 18,453,919 60,069,277 5,724,001 15,350,459 298,178	Total  60.45% 0.77% 2.40% 17.22% 10.09% 3.30% 0.12% 1.04% 3.40% 0.32% 0.87% 0.02%	\$	978,264,087 12,710,748 43,026,151 304,171,791 163,506,771 48,069,985 2,168,455 17,148,647 48,158,148 4,482,728 9,229,577 277,517	59.97% 0.78% 2.64% 18.65% 10.02% 2.95% 0.13% 1.05% 2.95% 0.27% 0.57% 0.02%
Real, Residential, Single-Family Real, Residential, Multi-Family Real, Vacant Lots/Tracts Real, Qualified Land & Improvements Real, Non-Qualified Land & Improvements Real, Commercial & Industrial Oil & Gas Utilities Tangible Personal, Commercial & Industrial Tangible Personal, Mobile Homes & Other Tangible Personal, Residential Inventory Tangible Personal, Special Inventory  Total Appraised Value  Less: Homestead Cap Adjustment Non-Homestead (23.231) Cap Adjustment	\$	1,173,424,226 15,342,735 45,991,337 345,272,544 202,189,974 68,003,778 1,350,572 18,991,068 52,806,928 7,492,282 12,449,976 383,436 1,943,698,856	Total  60.37% 0.79% 2.37% 17.76% 10.40% 3.50% 0.07% 0.98% 2.72% 0.39% 0.64% 0.02%	\$	1,067,626,307 13,562,181 42,381,219 304,101,483 178,233,954 58,216,336 2,093,753 18,453,919 60,069,277 5,724,001 15,350,459 298,178 1,766,111,067	Total  60.45% 0.77% 2.40% 17.22% 10.09% 3.30% 0.12% 1.04% 3.40% 0.32% 0.87% 0.02%	\$	978,264,087 12,710,748 43,026,151 304,171,791 163,506,771 48,069,985 2,168,455 17,148,647 48,158,148 4,482,728 9,229,577 277,517 1,631,214,605	59.97% 0.78% 2.64% 18.65% 10.02% 2.95% 0.13% 1.05% 2.95% 0.27% 0.57% 0.02%
Real, Residential, Single-Family Real, Residential, Multi-Family Real, Vacant Lots/Tracts Real, Qualified Land & Improvements Real, Non-Qualified Land & Improvements Real, Commercial & Industrial Oil & Gas Utilities Tangible Personal, Commercial & Industrial Tangible Personal, Mobile Homes & Other Tangible Personal, Residential Inventory Tangible Personal, Special Inventory  Total Appraised Value  Less: Homestead Cap Adjustment Non-Homestead (23.231) Cap Adjustment Productivity Loss	\$	1,173,424,226 15,342,735 45,991,337 345,272,544 202,189,974 68,003,778 1,350,572 18,991,068 52,806,928 7,492,282 12,449,976 383,436 1,943,698,856 28,833,798	Total  60.37% 0.79% 2.37% 17.76% 10.40% 3.50% 0.07% 0.98% 2.72% 0.39% 0.64% 0.02%	\$	1,067,626,307 13,562,181 42,381,219 304,101,483 178,233,954 58,216,336 2,093,753 18,453,919 60,069,277 5,724,001 15,350,459 298,178 1,766,111,067	Total  60.45% 0.77% 2.40% 17.22% 10.09% 3.30% 0.12% 1.04% 3.40% 0.32% 0.87% 0.02%	\$	978,264,087 12,710,748 43,026,151 304,171,791 163,506,771 48,069,985 2,168,455 17,148,647 48,158,148 4,482,728 9,229,577 277,517 1,631,214,605 4,111,370	59.97% 0.78% 2.64% 18.65% 10.02% 2.95% 0.13% 1.05% 2.95% 0.27% 0.57% 0.02%

Source: Certified Values from the Cherokee and Smith County Appraisal Districts as of July 2024.
 Source: Comptroller of Public Accounts - Property Tax Division.
 The passage of a Texas constitutional amendment on November 7, 2023 increased the homestead exemption from \$40,000 to \$100,000.
 The passage of a Texas constitutional amendment on May 7, 2022 increased the homestead exemption from \$25,000 to \$40,000.
 The passage of a Texas constitutional amendment on November 3, 2015 increased the homestead exemption from \$15,000 to \$25,000.
 Excludes values on which property taxes are frozen for persons 65 years of age or older and disabled taxpayers.

# PRINCIPAL REPAYMENT SCHEDULE

			Less:	Plus:		Bonds	Percent of
Fiscal Year	Outstanding	The	Refunded	The		Unpaid	Principal
Ending 8/31	Bonds (1)		Bonds	Bonds	Total (1)	At Year End (1)	Retired
2025	\$ 2,405,000.00	\$	-	\$ 300,000.00	\$ 2,705,000.00	\$ 148,615,000.00	1.79%
2026	3,030,000.00	2	,305,000.00	2,145,000.00	2,870,000.00	145,745,000.00	3.68%
2027	3,145,000.00	2	,400,000.00	2,255,000.00	3,000,000.00	142,745,000.00	5.67%
2028	3,280,000.00	2	,500,000.00	2,375,000.00	3,155,000.00	139,590,000.00	7.75%
2029	3,425,000.00	2	,605,000.00	2,495,000.00	3,315,000.00	136,275,000.00	9.94%
2030	3,585,000.00	2	,725,000.00	2,625,000.00	3,485,000.00	132,790,000.00	12.25%
2031	3,755,000.00	1	,435,000.00	1,335,000.00	3,655,000.00	129,135,000.00	14.66%
2032	3,915,000.00		490,000.00	390,000.00	3,815,000.00	125,320,000.00	17.18%
2033	4,060,000.00		510,000.00	415,000.00	3,965,000.00	121,355,000.00	19.80%
2034	4,210,000.00		525,000.00	435,000.00	4,120,000.00	117,235,000.00	22.53%
2035	4,385,000.00	2	,025,000.00	1,930,000.00	4,290,000.00	112,945,000.00	25.36%
2036	4,595,000.00	2	,130,000.00	2,030,000.00	4,495,000.00	108,450,000.00	28.33%
2037	4,810,000.00	2	,235,000.00	2,130,000.00	4,705,000.00	103,745,000.00	31.44%
2038	5,035,000.00	2	,350,000.00	2,230,000.00	4,915,000.00	98,830,000.00	34.69%
2039	5,270,000.00	2	,470,000.00	2,320,000.00	5,120,000.00	93,710,000.00	38.07%
2040	5,520,000.00	2	,600,000.00	2,415,000.00	5,335,000.00	88,375,000.00	41.60%
2041	5,765,000.00		-	-	5,765,000.00	82,610,000.00	45.41%
2042	6,005,000.00		-	-	6,005,000.00	76,605,000.00	49.38%
2043	6,260,000.00		-	-	6,260,000.00	70,345,000.00	53.51%
2044	6,545,000.00		-	-	6,545,000.00	63,800,000.00	57.84%
2045	6,840,000.00		-	-	6,840,000.00	56,960,000.00	62.36%
2046	7,150,000.00		-	-	7,150,000.00	49,810,000.00	67.08%
2047	7,480,000.00		-	-	7,480,000.00	42,330,000.00	72.03%
2048	7,805,000.00		-	-	7,805,000.00	34,525,000.00	77.18%
2049	8,120,000.00		-	-	8,120,000.00	26,405,000.00	82.55%
2050	8,455,000.00		-	-	8,455,000.00	17,950,000.00	88.14%
2051	8,795,000.00		-	-	8,795,000.00	9,155,000.00	93.95%
2052	 9,155,000.00			 	 9,155,000.00	-	100.00%
Total	\$ 152,800,000.00	\$ 29	,305,000.00	\$ 27,825,000.00	\$ 151,320,000.00		

<sup>(1)</sup> Excludes the accreted value of outstanding capital appreciation bonds.

# MAINTENANCE TAX OBLIGATIONS DEBT SERVICE REQUIREMENTS (1)

Fiscal Year	 Mainte	nance <sup>-</sup>	Гах Notes, Serie	s 2022	2		intenance Tax lotes Unpaid	Percent of Principal		
Ending 8/31	 Principal	Interest		Total			At Year End	Retired		
2025	\$ 85,000.00	\$	23,836.80	\$	108,836.80	\$	679,000.00	11.13%		
2026	88,000.00		21,184.80		109,184.80		591,000.00	22.64%		
2027	91,000.00	18,439.20			109,439.20		500,000.00	34.55%		
2028	94,000.00		15,600.00		109,600.00		406,000.00	46.86%		
2029	97,000.00		12,667.20		109,667.20		309,000.00	59.55%		
2030	100,000.00		9,640.80		109,640.80		209,000.00	72.64%		
2031	103,000.00		6,520.80		109,520.80	106,000.00		86.13%		
2032	 106,000.00		3,307.20		109,307.20	-		100.00%		
	\$ 764,000.00	\$	111,196.80	\$	875,196.80					

<sup>(1)</sup> Maintenance Tax Obligations are payable solely from the limited maintenance and operations tax or other lawfully available funds of the District.

Fiscal Year		Outstanding		Less: Refunded				Plus: The Bonds <sup>(3)</sup>				Combined
Ending 8/31	De	ebt Service (1)(2)		Debt Service		Principal		Interest		Total		Total (1) (2) (3) (4)
2025	\$	9,058,862.50	\$	1,336,412.50	\$	300,000.00	\$	1,035,095.56	\$	1,335,095.56	\$	9,057,545.56
2026	•	9,356,537.50	•	3,595,312.50	*	2,145,000.00	*	1,252,975.00	•	3,397,975.00	•	9,159,200.00
2027		9,340,687.50		3,596,212.50		2,255,000.00		1,142,975.00		3,397,975.00		9,142,450.00
2028		9,339,562.50		3,598,212.50		2,375,000.00		1,027,225.00		3,402,225.00		9,143,575.00
2029		9,337,287.50		3,595,937.50		2,495,000.00		905,475.00		3,400,475.00		9,141,825.00
2030		9,338,062.50		3,598,712.50		2,625,000.00		777,475.00		3,402,475.00		9,141,825.00
2031		9,339,237.50		2,212,887.50		1,335,000.00		678,475.00		2,013,475.00		9,139,825.00
2032		9,341,025.00		1,224,050.00		390,000.00		635,350.00		1,025,350.00		9,142,325.00
2033		9,341,231.25		1,227,481.25		415,000.00		615,225.00		1,030,225.00		9,143,975.00
2034		9,340,012.50		1,224,687.50		435,000.00		593,975.00		1,028,975.00		9,144,300.00
2035		9,337,350.00		2,664,875.00		1,930,000.00		534,850.00		2,464,850.00		9,137,325.00
2036		9,341,650.00		2,666,000.00		2,030,000.00		435,850.00		2,465,850.00		9,141,500.00
2037		9,341,100.00		2,661,875.00		2,130,000.00		331,850.00		2,461,850.00		9,141,075.00
2038		9,340,375.00		2,662,250.00		2,230,000.00		234,000.00		2,464,000.00		9,142,125.00
2039		9,338,975.00		2,661,750.00		2,320,000.00		143,000.00		2,463,000.00		9,140,225.00
2040		9,341,300.00		2,665,000.00		2,415,000.00		48,300.00		2,463,300.00		9,139,600.00
2041		9,340,750.00		-		-		-		-		9,340,750.00
2042		9,341,850.00		-		-		-		-		9,341,850.00
2043		9,338,800.00		-		-		-		=		9,338,800.00
2044		9,341,525.00		-		-		-		=		9,341,525.00
2045		9,341,300.00		-		-		-		=		9,341,300.00
2046		9,339,850.00		-		-		-		=		9,339,850.00
2047		9,341,250.00		-		-		-		-		9,341,250.00
2048		9,342,100.00		-		-		-		-		9,342,100.00
2049		9,338,600.00		-		-		-		=		9,338,600.00
2050		9,342,100.00		-		-		-		-		9,342,100.00
2051		9,337,100.00		-		-		-		-		9,337,100.00
2052		9,338,100.00				-						9,338,100.00
	\$	261,256,581.25	\$	41,191,656.25	\$	27,825,000.00	\$	10,392,095.56	\$	38,217,095.56	\$	258,282,020.56

# TAX ADEQUACY WITH RESPECT TO THE DISTRICT'S BONDS

Projected Maximum Debt Service Requirement (1)	\$ 9,342,100.00
Projected State Financial Assistance for Hold Harmless of Increased Homestead Exemption (2)	 1,295,000.00
Projected Net Debt Service Requirement	\$ 8,047,100.00
\$0.40026 Tax Rate @ 99% Collections Produces	\$ 8,047,100.00
2024/25 Certified Net Taxable Valuation (3)	\$ 2.030.773.429

<sup>(1)</sup> Includes the Bonds and excludes the Refunded Bonds. Includes the accreted value of outstanding capital appreciation bonds.

# **AUTHORIZED BUT UNISSUED BONDS**

<sup>(1)</sup> Includes the accreted value of outstanding capital appreciation bonds.
(2) Interest on the Series 2022 Adjustable Rate Bonds is calculated at the Initial Rate of 2.75%, through August 14, 2025, and for purposes of illustration, assumed to be at 4.00% thereafter through stated maturity which is consistent with the District's planning estimate. The Highest Rate that the bond interest rate could reset to, commencing on or after August 15, 2025, is 8.00%. (3) Includes accrued interest in the amount of \$91,777.78.

<sup>(4)</sup> Based on its wealth per student, the District does not expect to receive Instructional Facilities Allotment nor Existing Debt Allotment state financial assistance for the payment of debt service for the fiscal year 2024/25, but will receive additional state aid for the increase in the homestead exemption which took effect in 2015/16, 2022/23 and 2023/24. The amount of state financial assistance for debt service, if any, may differ substantially each year depending on a variety of factors, including the amount, if any, appropriated for that purpose by the state legislature and a school district's wealth per student. See "CURRENT PUBLIC SCHOOL FINANCE SYSTEM" in this Official Statement.

<sup>(2)</sup> The amount of state financial assistance for debt service, if any, may differ substantially each year depending on a variety of factors, including the amount, if any, appropriated for that purpose by the state legislature and a school district's wealth per student. See "CURRENT PUBLIC SCHOOL FINANCE SYSTEM" in this Official Statement. The District will not receive any Instructional Facilities Allotment nor Existing Debt Allotment state aid in 2024/25, but will receive additional state aid for the increase in the homestead exemption which took effect in 2015/16, 2022/23 and 2023/24

<sup>(3)</sup> Source: Certified Values from the Cherokee and Smith County Appraisal Districts as of July 2024.

The District does not have any authorized but unissued ad valorem tax bonds. The District may incur other financial obligations payable from its collection of taxes and other sources of revenue, including maintenance tax notes payable from its collection of maintenance taxes, public property finance contractual obligations, delinquent tax notes, and leases for various purposes payable from State appropriations and surplus maintenance taxes.

	Fiscal Year Ending August 31									
		2019	2020 2021 20			2022 2023				
Beginning Fund Balance	\$	6,497,916	\$	7,042,247	\$	7,924,996	\$	9,441,832	\$	10,293,708
Revenues:										
Local and Intermediate Sources	\$	13,083,923	\$	12,607,268	\$	13,559,264	\$	13,912,923	\$	15,968,317
State Sources		9,956,793		12,895,286		13,490,781		13,529,566		13,054,479
Federal Sources & Other		440,194		299,239		542,921		332,498		278,735
Total Revenues	\$	23,480,910	\$	25,801,793	\$	27,592,966	\$	27,774,987	\$	29,301,531
Expenditures:										
Instruction	\$	12,459,580	\$	13,600,089	\$	14,212,161	\$	15,224,706	\$	16,781,886
Instructional Resources & Media Services		206,455		212,574		213,517		238,605		238,614
Curriculum & Instructional Staff Development		250,564		256,228		524,209		599,598		613,285
Instructional Leadership		349,363		365,175		395,818		373,051		436,974
School Leadership		1,322,978		1,369,389		1,360,866		537,791		823,106
Guidance, Counseling & Evaluation Services		743,341		902,127		1,044,426		1,079,701		1,334,077
Health Services		247,800		274,126		297,507		380,458		369,165
Student (Pupil) Transportation		924,572		895,828		1,074,988		2,116,530		1,490,898
Food Services		971		2,226		4,195		3,603		13,662
Cocurricular/Extracurricular Activities		1,154,934		1,134,117		1,266,763		1,587,948		1,451,082
General Administration		1,394,440		901,994		1,057,731		1,167,605		1,169,283
Plant Maintenance and Operations		2,596,653		2,900,700		3,356,110		3,027,233		3,619,868
Security and Monitoring Services		222,452		281,041		313,501		432,103		403,021
Data Processing Services		565,945		578,221		726,659		612,726		690,631
Community Services		160		399		46		456		621
Debt Service - Principal on Long Term Debt		_		-		-		69,103		174,324
Debt Service - Interest on Long Term Debt		_		-		-		5,226		41,846
Bond Issuance Cost and Fees		_		_		-		5,750		-
Capital Outlay		450,578		893,685		543,119		197,300		197,300
Payments to Juvenile Justice Alternative Programs		793		416		985		1,435		707
Other Intergovernmental Charges		_		322,409		308,529		305,083		327,947
Total Expenditures	\$	22,891,579	\$	24,890,744	\$	26,701,130	\$	27,966,011	\$	30,178,297
Excess (Deficiency) of Revenues		, ,		, ,		, ,		, ,		, ,
over Expenditures	\$	589,331	\$	911,049	\$	891,836	\$	(191,024)	\$	(876,766)
Other Resources and (Uses):	•	,		,		,		, ,		, , ,
Operating Transfers Out	\$	(45,000)	\$	(28,300)	\$	-	\$	_	\$	-
Other Resources	,	-	·	-	·	_	,	_	·	22,643
Issuance of Right to Use Leased Assets		_		_		_		_		61,640
Issuance of Non-Current Debt		_		_		_		1,042,900		-
Sale of Real or Personal Property		_		_		625,000		.,0.2,000		18,643
Total Other Resources (Uses)	\$	(45,000)	\$	(28,300)	\$	625,000	\$	1,042,900	\$	102,926
Excess (Deficiency) of	•	(10,000)	•	(=0,000)	•	0_0,000	•	.,,	*	,
Revenues and Other Sources										
over Expenditures and Other Uses	\$	544,331	\$	882,749	\$	1,516,836	\$	851,876	\$	(773,840)
Ending Fund Balance <sup>(2)</sup>	\$	7,042,247	\$	7,924,996	\$	9,441,832	\$	10,293,708	\$	9,519,868

<sup>(1)</sup> See "MANAGEMENT'S DISCUSSION AND ANALYSIS - Economic Factors and Next Year's Budgets and Rates" in Appendix D hereto for a discussion of the 2024/25 budget and "CURRENT PUBLIC SCHOOL FINANCE SYSTEM - Possible Effects of Wealth Transfer Provisions on the District's Financial Condition" in this Official Statement.
(2) The District anticipates the General Fund balance as of August 31, 2024 to be approximately \$8,800,000.

	Fiscal Year Ending August 31							
		2019		2020		2021	 2022	2023
Revenues:								
Program Revenues:								
Charges for Services	\$	1,317,269	\$	1,004,863	\$	1,159,490	\$ 1,195,316	\$ 1,613,544
Operating Grants and Contributions		4,690,195		3,621,321		3,892,944	6,247,339	5,706,796
General Revenues:								
Property Taxes Levied for General Purposes		12,509,081		12,167,268		12,749,133	13,205,115	14,922,680
Property Taxes Levied for Debt Service		4,914,210		4,712,402		4,849,389	5,601,583	7,961,683
State Aid - Formula Grants		8,860,492		-		-	-	-
Grants and Contributions Not Restricted		486,992		12,423,725		12,298,311	10,287,064	10,539,159
Investment Earnings		316,306		184,897		36,129	216,513	4,589,957
Miscellaneous		(945,701)		40,993		456,057	197,833	130,551
Gain (Loss) on Disposal of Assets				(654,728)		541,374		(14,588)
Total Revenue	\$	32,148,844	\$	33,500,741	\$	35,982,827	\$ 36,950,763	\$ 45,449,782
Expenses:								
Instruction	\$	16,001,703	\$	17,509,468	\$	16,547,409	\$ 16,643,262	\$ 18,065,196
Instruction Resources & Media Services		244,851		253,681		239,597	243,510	249,323
Curriculum & Staff Development		342,092		391,205		783,717	765,112	936,184
Instructional Leadership		385,064		444,262		447,309	379,375	458,278
School Leadership		1,572,374		1,662,655		1,719,708	1,738,909	1,970,590
Guidance, Counseling & Evaluation Services		1,153,798		1,399,330		1,555,034	1,508,708	1,877,226
Health Services		332,605		328,171		335,642	381,392	385,251
Social Work Services		191		210		-	-	-
Student Transportation		1,023,213		952,538		1,083,913	1,108,412	1,227,276
Food Service		1,124,822		832,293		911,873	1,026,917	1,212,969
Cocurricular/Extracurricular Activities		1,998,193		1,825,591		1,922,307	2,251,351	2,333,539
General Administration		1,529,944		1,073,391		1,185,358	1,195,913	1,234,295
Plant Maintenance & Operations		3,048,144		3,237,486		3,644,911	3,158,103	3,747,547
Security and Monitoring Services		288,521		374,560		344,394	319,463	432,895
Data Processing Services		665,427		677,401		762,755	658,164	710,615
Community Services		8,477		442		51	498	6,871
Interest on Long-term Debt		2,397,723		2,357,779		2,198,056	2,286,811	5,051,356
Bond Issuance Costs and Fees		4,426		9,400		133,716	552,093	428,825
Payments to Fiscal Agent/Member Districts of SSA		2,206		-		-	-	-
Payments to Juvenile Justice Alternative Ed. Program		793		416		985	1,435	707
Other Intergovernmental Charges				322,409		308,529	 305,083	 327,947
Total Expenses	\$	32,124,567	\$	33,652,688	\$	34,125,264	\$ 34,524,511	\$ 40,656,890
Change in Net Position	\$	24,277	\$	(151,947)	\$	1,857,563	\$ 2,426,252	\$ 4,792,892
Beginning Net Position	\$	8,723,408	\$	8,747,685	\$	8,718,319	\$ 10,575,881	\$ 13,002,133
Prior Period Adjustment	\$	-	\$	122,581	(2) \$	-	\$ -	\$ -
Ending Net Position	\$	8,747,685	\$	8,718,319	\$	10,575,882	\$ 13,002,133	\$ 17,795,025

<sup>(1)</sup> The foregoing information represents government-wide financial information provided in accordance with GASB 34.
(2) Prior Period Adjustment of \$122,581 to remove the prior year recognition of unavailable revenue-property taxes as a deferred inflow.

#### **APPENDIX B**

GENERAL INFORMATION REGARDING THE DISTRICT AND ITS ECONOMY



#### **General and Economic Information**

Bullard Independent School District (the "District") is an agricultural area that includes the City of Bullard, a residential community located on U.S. Highway 69, 15 miles south of Tyler. Bullard ISD is located in Smith County with a portion extending into Cherokee County. Local manufacturers produce lumber products and molded plastic products. Many residents of the District are employed in Tyler. The eastern shoreline of Lake Palestine lies within the District and is being developed as Emerald Bay, a county club community of homes. The current estimated population of the District is 13,556.

Source: Texas Municipal Report for Bullard ISD

#### **Enrollment Statistics**

Year Ending 8/31	Enrollment
2013	2,177
2014	2.310
2015	2.450
2016	2,483
2017	2,544
2018	2,556
2019	2,580
2020	2,659
2021	2,662
2022	2,773
2023	2,866
2024	2,917
Current	2,909

#### **District Staff**

Teachers		221
Teachers' Aides & Secretaries		89
Auxiliary Personnel		104
Administrators		29
Other		52
	Total	495

#### **Facilities**

		Current			Year of Addition/
<u>Campus</u>	<u>Grades</u>	<b>Enrollment</b>	<u>Capacity</u>	Year Built	<u>Renovation</u>
Early Childhood	PK-K	239	350	1986	1995/2016
Primary	1-2	411	620	2016	N/A
Elementary	3-4	422	620	2008	N/A
Intermediate	5-6	450	528	1957	2008/2016
Middle	7-8	472	540	1982	2000/2015/2019
High School	9-12	915	1,065	2002	2008/2016

#### **Principal Employers within the District**

	Type of	Number of
Name of Company	<u>Business</u>	<u>Employees</u>
Bullard ISD	Public School	495
Brookshires	Retail – Grocery	83
Emerald Bay	Country Club	46
City of Bullard	Municipality	24
Maxwell Lumber	Saw Mill	15
Helmerich and Payne	Oil Field	15

#### **Unemployment Rates**

	September <u>2022</u>	September <u>2023</u>	September <u>2024</u>
Smith County	3.6%	3.7%	3.8%
State of Texas	3.8%	3.9%	4.1%
Source: Taxas Workforce Commission	n		

Source: Texas Workforce Commission



### APPENDIX C

FORM OF LEGAL OPINION OF BOND COUNSEL







#### **Proposed Form of Opinion of Bond Counsel**

An opinion in substantially the following form will be delivered by McCall, Parkhurst & Horton L.L.P., Bond Counsel, upon the delivery of the Bonds, assuming no material changes in facts or law.

BULLARD INDEPENDENT SCHOOL DISTRICT UNLIMITED TAX REFUNDING BONDS, SERIES 2024 IN THE AGGREGATE PRINCIPAL AMOUNT OF \$27,825,000

AS BOND COUNSEL FOR THE ISSUER (the "Issuer") of the Bonds described above (the "Bonds"), we have examined into the legality and validity of the Bonds, which are payable, bear interest and are subject to further provisions, all in accordance with the terms and conditions stated in the text of the Bonds.

WE HAVE EXAMINED the Constitution and laws of the State of Texas, certified copies of the proceedings of the Issuer and other documents authorizing and relating to the issuance of said Bonds, including the executed Bonds.

BASED ON SAID EXAMINATION, IT IS OUR OPINION that said Bonds have been authorized, issued and duly delivered in accordance with law; and that except as may be limited by governmental immunity, bankruptcy, insolvency, reorganization, moratorium liquidation and other similar laws now or hereafter enacted relating to creditor's rights generally or by principles of equity which permit the exercise of judicial discretion, the Bonds constitute valid and legally binding obligations of the Issuer; and that ad valorem taxes sufficient to provide for the payment of the interest on and principal of said Bonds have been levied and pledged for such purpose, without legal limit as to rate or amount.

IT IS FURTHER OUR OPINION, except as discussed below, that the interest on the Bonds is excludable from the gross income of the owners thereof for federal income tax purposes under the statutes, regulations, published rulings and court decisions existing on the date of this opinion. We are further of the opinion that the Bonds are not "specified private activity bonds" and that, accordingly, interest on the Bonds will not be included as an individual alternative minimum tax preference item under section 57(a)(5) of the Internal Revenue Code of 1986 (the "Code"). In expressing the aforementioned opinions, we have relied on, and assume compliance by the Issuer with, certain covenants regarding the use and investment of the proceeds of the Bonds and the use of the property financed and refinanced therewith, the report or certificate verifying the sufficiency of the amounts deposited in the escrow fund to pay the principal of and interest on the refunded bonds and the certificate with respect to arbitrage by the Commissioner of Education regarding the allocation and investment of certain investments in the Permanent School Fund. We call your attention to the fact that if such representations are determined to be inaccurate or upon failure by the Issuer to comply with such covenants, interest on the Bonds may become includable in gross income retroactively to the date of issuance of the Bonds.

EXCEPT AS STATED ABOVE, we express no opinion as to any other federal, state or local tax consequences of acquiring, carrying, owning or disposing of the Bonds, including the



amount, accrual or receipt of interest on, the Bonds. Owners of the Bonds should consult their tax advisors regarding the applicability of any collateral tax consequences of owning the Bonds.

WE CALL YOUR ATTENTION TO THE FACT that the interest on tax-exempt obligations, such as the Bonds, may be includable in a corporation's adjusted financial statement income for purposes of determining the alternative minimum tax imposed on certain corporations by section 55 of the Code.

WE EXPRESS NO OPINION as to any insurance policies issued with respect to the payments due for the principal of and interest on the Bonds, nor as to any such insurance policies issued in the future.

OUR SOLE ENGAGEMENT in connection with the issuance of the Bonds is as Bond Counsel for the Issuer, and, in that capacity, we have been engaged by the Issuer for the sole purpose of rendering an opinion with respect to the legality and validity of the Bonds under the Constitution and laws of the State of Texas, and with respect to the exclusion from gross income of the interest on the Bonds for federal income tax purposes, and for no other reason or purpose. The foregoing opinions represent our legal judgment based upon a review of existing legal authorities that we deem relevant to render such opinions and are not a guarantee of a result. We have not been requested to investigate or verify, and have not independently investigated or verified any records, data, or other material relating to the financial condition or capabilities of the Issuer, or the disclosure thereof in connection with the sale of the Bonds, and have not assumed any responsibility with respect thereto. We express no opinion and make no comment with respect to the marketability of the Bonds and have relied solely on certificates executed by officials of the Issuer as to the current outstanding indebtedness of, and assessed valuation of taxable property within the Issuer. Our role in connection with the Issuer's Official Statement prepared for use in connection with the sale of the Bonds has been limited as described therein.

OUR OPINIONS ARE BASED ON EXISTING LAW, which is subject to change. Such opinions are further based on our knowledge of facts as of the date hereof. We assume no duty to update or supplement our opinions to reflect any facts or circumstances that may thereafter come to our attention or to reflect any changes in any law that may thereafter occur or become effective. Moreover, our opinions are not a guarantee of a result and are not binding on the Internal Revenue Service (the "Service"). Rather, our opinions represent our legal judgment based upon our review of existing law and in reliance upon the representations and covenants referenced above that we deem relevant to such opinions. The Service has an ongoing audit program to determine compliance with rules that relate to whether interest on state or local obligations is includable in gross income for federal income tax purposes. No assurance can be given as to whether or not the Service will commence an audit of the Bonds. If an audit is commenced, in accordance with its current published procedures the Service is likely to treat the Issuer as the taxpayer. We observe that the Issuer has covenanted not to take any action, or omit to take any action within its control, that if taken or omitted, respectively, might result in the treatment of interest on the Bonds as includable in gross income for federal income tax purposes.

Respectfully,

#### APPENDIX D

AUDITED FINANCIAL REPORT FISCAL YEAR ENDED AUGUST 31, 2023



ANNUAL FINANCIAL REPORT FOR THE YEAR ENDED AUGUST 31, 2023



### Bullard Independent School District Annual Financial Report For The Year Ended August 31, 2023


#### TABLE OF CONTENTS

		Page	Exhibit
11	NTRODUCTORY SECTION		
	Certificate of Board	1	
F	INANCIAL SECTION		
	Independent Auditors' Report	2	
	Management's Discussion and Analysis (Required Supplementary Information)		
	Basic Financial Statements		
	Government-wide Financial Statements:		
	Statement of Net Position	11	A-1
	Statement of Activities	12	B-1
	Fund Financial Statements:		
	Balance Sheet - Governmental Funds	13	C-1
	Reconciliation of the Governmental Funds		
	Balance Sheet to the Statement of Net Position	15	C-1R
	Statement of Revenues, Expenditures, and Changes in		
	Fund Balances - Governmental Funds	16	C-2
	Reconciliation of the Statement of Revenues, Expenditures, and Changes in		
	Fund Balances of Governmental Funds to the Statement of Activities	18	C-3
	Statement of Net Position - Proprietary Funds	19	D-1
	Statement of Revenues, Expenses, and Changes in		
	Fund Net Position - Proprietary Funds	20	D-2
	Statement of Cash Flows - Proprietary Funds	21	D-3
	Statement of Fiduciary Net Position - Fiduciary Funds	22	E-1
	Statement of Changes in Fiduciary Net Position - Fiduciary Funds		E-2
	Notes to the Financial Statements		
	Required Supplementary Information		
	Budgetary Comparison Schedules:		
	General Fund	51	G-1
	Schedule of the District's Proportionate Share of the		
	Net Pension Liability - Teacher Retirement System Of Texas	53	G-2
	Schedule of District's Contributions - Teacher Retirement System Of Texas	54	G-3
	Schedule of the District's Proportionate Share of the	54	Q-5
	Net OPEB Liability - OPEB Plan	55	G-4
	Schedule of District's Contributions - OPEB Plan	56	G-5
	Notes to Required Supplementary Information	57	40
	Supplementary Information:		
	Special Revenue Funds:		0.5
	Combining Balance Sheet - Nonmajor Special Revenue Funds	59	H-1
	Combining Statement of Revenues, Expenditures and Changes		11.6
	in Fund Balances - Nonmajor Special Revenue Funds	63	H-2

### Bullard Independent School District Annual Financial Report For The Year Ended August 31, 2023


#### TABLE OF CONTENTS

	Page	Exhibit
Capital Projects Funds:		
Budgetary Comparison Schedule:		
Capital Projects Fund	67	H-3
Schedule of Delinquent Taxes Receivable	68	J-1
Fund Balance and Cash Flow Calculation Worksheet (Unaudited)-General Fund	70	J-2
Use of Funds Report - Select State Allotment Program	71	J-3
Budgetary Comparison Schedules Required by the Texas Education Agency:		
National School Breakfast and Lunch Program	72	J-4
Debt Service Fund	73	J-5
Report on Internal Control over Financial Reporting and on Compliance and Other Matters Based on an Audit of Financial Statements Performed in Accordance with Government Auditing Standards	74	
Control over Compliance Required by the Uniform Guidance	76	
Schedule of Findings and Questioned Costs	79	
Summary Schedule of Prior Audit Findings		
Corrective Action Plan	81	
Schedule of Expenditures of Federal Awards	82	K-1
Notes to the Schedule of Expenditures of Federal Awards	84	1000
OTHER INFORMATION		
Schedule of Required Responses to Selected School First Indicators	85	K-2



#### CERTIFICATE OF BOARD

Bullard Independent School District	Smith	212-902
Name of School District	County	CoDist. Number
We, the undersigned, certify that the attache	d annual financial reports of the	ne above named school district
	oveddisapproved for the	
at a meeting of the board of trustees of such so	hool district on the 17th day of	DECGUSER 2023
Shephanis Sh	2	2.2
Signature of Board Secretary	Signature	of Board President
If the board of trustees disapproved of the audit (attach list as necessary)	ors' report, the reason(s) for disa	pproving it is (are):



## ANDERSON, MARX & BOHL, P.C.

CERTIFIED PUBLIC ACCOUNTANTS

FRANK MARX, III, CPA DORI BOHL, CPA & CFE CALEB MARX, CPA

#### Independent Auditors' Report

To the Board of Trustees Bullard Independent School District 1426B S Houston St Bullard, Texas 75757

#### Report on the Audit of the Financial Statements

#### **Opinions**

We have audited the financial statements of the governmental activities, each major fund, and the aggregate remaining fund information of the Bullard Independent School District ("the District"), as of and for the year ended August 31, 2023, and the related notes to the financial statements, which collectively comprise the Bullard Independent School District's basic financial statements as listed in the table of contents.

In our opinion, the accompanying financial statements present fairly, in all material respects, the respective financial position of the governmental activities, each major fund, and the aggregate remaining fund information of Bullard Independent School District as of August 31, 2023, and the respective changes in financial position, and, where applicable, cash flows thereof for the year then ended in accordance with accounting principles generally accepted in the United States of America.

#### **Basis for Opinions**

We conducted our audit in accordance with auditing standards generally accepted in the United States of America (GAAS) and the standards applicable to financial audits contained in *Government Auditing Standards*, issued by the Comptroller General of the United States. Our responsibilities under those standards are further described in the Auditor's Responsibilities for the Audit of the Financial Statements section of our report. We are required to be independent of Bullard Independent School District, and to meet our other ethical responsibilities, in accordance with the relevant ethical requirements relating to our audit. We believe that the audit evidence we have obtained is sufficient and appropriate to provide a basis for our audit opinions.

#### **Emphasis of Matter**

Change in Accounting Principle

As described in Note A to the financial statements, in 2023, Bullard Independent School District adopted new accounting guidance, Governmental Accounting Standards Board Statement No. 94, Public-Private and Public-Public Partnerships and Availability Payment Arrangements. Our opinion is not modified with respect to this matter.

As described in Note A to the financial statements, in 2023, Bullard Independent School District adopted new accounting guidance, Governmental Accounting Standards Board Statement No. 96, Subscription-Based Information Technology Arrangements. Our opinion is not modified with respect to this matter.

As described in Note A to the financial statements, in 2023, Bullard Independent School District adopted new accounting guidance, Governmental Accounting Standards Board Statement No. 99, *Omnibus 2022*. Our opinion is not modified with respect to this matter.

#### Responsibilities of Management for the Financial Statements

Management is responsible for the preparation and fair presentation of the financial statements in accordance with accounting principles generally accepted in the United States of America, and for the design, implementation, and maintenance of internal control relevant to the preparation and fair presentation of financial statements that are free from material misstatement, whether due to fraud or error.

In preparing the financial statements, management is required to evaluate whether there are conditions or events, considered in the aggregate, that raise substantial doubt about Bullard Independent School District's ability to continue as a going concern for twelve months beyond the financial statement date, including any currently known information that may raise substantial doubt shortly thereafter.

#### Auditors' Responsibilities for the Audit of the Financial Statements

Our objectives are to obtain reasonable assurance about whether the financial statements as a whole are free from material misstatement, whether due to fraud or error, and to issue an auditor's report that includes our opinions. Reasonable assurance is a high level of assurance but is not absolute assurance and therefore is not a guarantee that an audit conducted in accordance with GAAS and *Government Auditing Standards* will always detect a material misstatement when it exists. The risk of not detecting a material misstatement resulting from fraud is higher than for one resulting from error, as fraud may involve collusion, forgery, intentional omissions, misrepresentations, or the override of internal control. Misstatements are considered material if there is a substantial likelihood that, individually or in the aggregate, they would influence the judgment made by a reasonable user based on the financial statements.

In performing an audit in accordance with GAAS and Government Auditing Standards, we:

- Exercise professional judgment and maintain professional skepticism throughout the audit.
- Identify and assess the risks of material misstatement of the financial statements, whether due to fraud or error, and design and perform audit procedures responsive to those risks. Such procedures include examining, on a test basis, evidence regarding the amounts and disclosures in the financial statements.
- Obtain an understanding of internal control relevant to the audit in order to design audit procedures that
  are appropriate in the circumstances, but not for the purpose of expressing an opinion on the
  effectiveness of the District's internal control. Accordingly, no such opinion is expressed.
- Evaluate the appropriateness of accounting policies used and the reasonableness of significant accounting estimates made by management, as well as evaluate the overall presentation of the financial statements.
- Conclude whether, in our judgment, there are conditions or events, considered in the aggregate, that raise substantial doubt about the District's ability to continue as a going concern for a reasonable period of time.

We are required to communicate with those charged with governance regarding, among other matters, the planned scope and timing of the audit, significant audit findings, and certain internal control-related matters that we identified during the audit.

#### Required Supplementary Information

Accounting principles generally accepted in the United States of America require that the Management's Discussion and Analysis, and the Required Supplementary Information, as listed in the table of contents, be presented to supplement the basic financial statements. Such information is the responsibility of management and, although not a part of the basic financial statements, is required by the Governmental Accounting Standards Board who considers it to be an essential part of financial reporting for placing the basic financial statements in an appropriate operational, economic, or historical context. We have applied certain limited procedures to the required supplementary information in accordance with auditing standards generally accepted in the United States of America, which consisted of inquiries of management about the methods of preparing the information and comparing the information for consistency with management's responses to our

inquiries, the basic financial statements, and other knowledge we obtained during our audit of the basic financial statements. We do not express an opinion or provide any assurance on the information because the limited procedures do not provide us with sufficient evidence to express an opinion or provide any assurance.

#### Supplementary Information

Our audit was conducted for the purpose of forming opinions on the financial statements that collectively comprise Bullard Independent School District's basic financial statements. The introductory section and combining and individual nonmajor fund financial statements are presented for purposes of additional analysis and are not required parts of the basic financial statements. The schedule of expenditures of federal awards is presented for purposes of additional analysis as required by Title 2 U.S. Code of Federal Regulations Part 200, Uniform Administrative Requirements, Cost Principles, and Audit Requirements for Federal Awards, and is also not a required part of the basic financial statements. The accompanying other supplementary information is presented for purposes of additional analysis and is also not a required part of the basic financial statements. The combining and individual nonmajor fund financial statements and other supplementary information and the schedule of expenditures of federal awards are the responsibility of management and were derived from and relate directly to the underlying accounting and other records used to prepare the basic financial statements. The information, except for that portion labeled "unaudited" on which we express no opinion, has been subjected to the auditing procedures applied in the audit of the basic financial statements and certain additional procedures, including comparing and reconciling such information directly to the underlying accounting and other records used to prepare the basic financial statements or to the basic financial statements themselves, and other additional procedures in accordance with auditing standards generally accepted in the United States of America. In our opinion, the combining and individual nonmajor fund financial statements and other supplementary information and the schedule of expenditures of federal awards are fairly stated, in all material respects, in relation to the basic financial statements as a whole.

#### Other Information Included in the Annual Report

Management is responsible for the other information included in the annual report. The other information as identified in the table of contents comprises the information included in the annual report but does not include the basic financial statements and our auditor's report thereon. Our opinions on the basic financial statements do not cover the other information, and we do not express an opinion or any form of assurance thereon.

In connection with our audit of the financial statements, our responsibility is to read the other information and consider whether a material inconsistency exists between the other information and the financial statements, or the other information otherwise appears to be materially misstated. If, based on the work performed, we conclude that an uncorrected material misstatement of the other information exists, we are required to describe it in our report.

#### Other Reporting Required by Government Auditing Standards

In accordance with *Government Auditing Standards*, we have also issued our report dated November 13, 2023 on our consideration of Bullard Independent School District's internal control over financial reporting and on our tests of its compliance with certain provisions of laws, regulations, contracts, and grant agreements and other matters. The purpose of that report is solely to describe the scope of our testing of internal control over financial reporting and compliance and the results of that testing, and not to provide an opinion on the effectiveness of Bullard Independent School District's internal control over financial reporting or on compliance. That report is an integral part of an audit performed in accordance with *Government Auditing Standards* in considering Bullard Independent School District's internal control over financial reporting and compliance.

Respectfully submitted,

Anderson, Marx & Bohl, P.C.

anderson, Marx or Bohl, Ec.

Corsicana, Texas November 13, 2023



### **Bullard Independent School District**

Excellence Through Education

1426B South Houston Bullard, TX 75757

Phone (903) 894-6639 Fax (903) 894-9291

Dr. Jack Lee, Superintendent

#### MANAGEMENT'S DISCUSSION AND ANALYSIS

This section of Bullard Independent School District's annual financial report presents our discussion and analysis of the District's financial performance during the year ended August 31, 2023. Please read it in conjunction with the District's financial statements, which follow this section.

#### FINANCIAL HIGHLIGHTS

- The District's total combined net position on financial statement exhibit A-1 was \$17,795,025 on August 31, 2023.
- During the year, the District's primary government expenses on financial statement exhibit B-1 were \$4,792,892 less than the \$45,449,782 generated in taxes and other revenues for governmental activities.
- The total cost of the District's programs on financial statement exhibit C-2 increased \$15,070,562 from last year. An increase in capital outlay costs from the prior year accounted for a substantial portion of this increase.
- The general fund reported a fund balance this year on financial statement exhibit C-1 of \$9,519,868. The
  District began the current year with a fund balance in the amount of \$10,293,708.

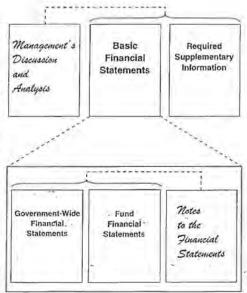
#### OVERVIEW OF THE FINANCIAL STATEMENTS

This annual report consists of three parts—management's discussion and analysis (this section), the basic financial statements, and required supplementary information. The basic financial statements include two kinds of statements that present different views of the District:

- The first two statements are government-wide financial statements that provide both long-term and short-term information about the District's overall financial status.
- The remaining statements are fund financial statements that focus on individual parts of the government, reporting the District's operations in more detail than the government-wide statements.
- The governmental funds statements tell how general government services were financed in the short term as well as what remains for future spending.
- Proprietary fund statements provide information about for-profit activities and services provided to other funds.
- Fiduciary fund statements provide information about the financial relationships in which the District acts solely as a trustee or custodian for the benefit of others, to whom the resources in question belong.

The financial statements also include notes that explain some of the information in the financial statements and provide more detailed data. The Summary

Figure A-1, Required Components of the District's Annual Financial Report



Summary Detail

statements are followed by a section of required supplementary information that further explains and supports the information in the financial statements. Figure A-1 shows how the required parts of this annual report are arranged and related to one another.

#### Government-wide Statements

The government-wide statements report information about the District as a whole using accounting methods similar to those used by private-sector companies. The statement of net position includes all of the government's assets, deferred outflows of resources, liabilities, and deferred inflows of resources. All of the current year's revenues and expenses are accounted for in the statement of activities regardless of when cash is received or paid. The two government-wide statements report the District's net position and how it has changed. Net position—the difference between the District's assets, deferred resource outflows, liabilities, and deferred resource inflows—is one way to measure the District's financial health or position.

- Over time, increases or decreases in the District's net position is an indicator of whether its financial health is improving or deteriorating, respectively.
- To assess the overall health of the District, one needs to consider additional nonfinancial factors such as changes in the District's tax base.

The government-wide financial statements of the District include the *Governmental activities*. Most of the District's basic services are included here, such as instruction, extracurricular activities, curriculum and staff development, health services and general administration. Property taxes and grants finance most of these activities.

#### Fund Financial Statements

The fund financial statements provide more detailed information about the District's most significant funds—not the District as a whole. Funds are accounting devices that the District uses to keep track of specific sources of funding and spending for particular purposes.

- Some funds are required by State law and by bond covenants.
- The Board of Trustees establishes other funds to control and manage money for particular purposes or to show that it is properly using certain taxes and grants.

The District has the following kinds of funds:

- Governmental funds—Most of the District's basic services are included in governmental funds, which focus on (1) how cash and other financial assets that can readily be converted to cash flow in and out and (2) the balances left at year-end that are available for spending. Consequently, the governmental fund statements provide a detailed short-term view that helps you determine whether there are more or fewer financial resources that can be spent in the near future to finance the District's programs. Because this information does not encompass the additional long-term focus of the government-wide statements, we provide additional information at the bottom of the governmental funds statement, or on the subsequent page, that explain the relationship (or differences) between them.
- Fiduciary funds—The District is the trustee, or fiduciary, for certain funds. It is also responsible for other
  assets that—because of a trust arrangement—can be used only for the trust beneficiaries. The District is
  responsible for ensuring that the assets reported in these funds are used for their intended purposes. All of
  the District's fiduciary activities are reported in a separate statement of fiduciary net position and a statement
  of changes in fiduciary net position. We exclude these activities from the District's government-wide financial
  statements because the District cannot use these assets to finance its operations.
- Proprietary funds—The District's workman's compensation insurance is accounted for in an internal service fund.

#### FINANCIAL ANALYSIS OF THE DISTRICT AS A WHOLE

Net position. The District's combined net position was \$17.795 million on August 31, 2023. (See Table A-1).

Table A-1
Bullard Independent School District's Net position
(In million dollars)

,,,,	Government Activities	tal	Total Percentage Change
	2023	2022	2023-2022
Current assets:			
Cash and cash equivalents	\$ 66,566	\$ 13.392	397
Investments	47.082	84.717	-44
Due from other governments	2.718	1.442	-88
Due from other funds	.000	.000	**
Other receivables	1.547	1.405	10
Unrealized expenses	014	.010	40
Debt Issuance Costs-Net	.000	.000	
Total current assets:	117.927	100.966	17
Noncurrent assets:	400 070	440.045	40
Land, furniture and equipment	122.872	112.015	10
Less accumulated depreciation	(41.049)	(38.380)	-7
Total noncurrent assets	81.823	73.635	11
Total Assets	199.750	174.601	14
Deferred Outflows of Resources	7.533	6.475	16
Current liabilities:			
Accounts payable and accrued liabilities	5.440	2.503	117
Claims payable	.000	.000	44
Due to other funds	.000	.000	**
Due to other governments	.000	.002	**
Unavailable revenue	.304	.207	47
Payable from restricted assets	.156	.140	1.1
Total current liabilities	5.900	2.852	107
Long-term liabilities:			
Noncurrent liabilities due in one year	2.950	2.274	30
Noncurrent liabilities due more than 1 yr	160.102	143.294	12
Net Pension Liability	7.031	2.762	155
Net OPEB Liability	4.779	7.527	-37
Total Liabilities	180.762	158.709	14
Deferred Inflows of Resources	8,726	9.365	-7
Net Position:			
Net investment in capital assets	16.426	11.979	37
Restricted	4.368	3.576	22
Unrestricted	(2.999)	(2.553)	-17
Total Net Position	\$17.795	\$ 13,002	37
A CONTRACTOR OF COMPANY			-

The District has \$4,367,783 in restricted net position that represents \$578,890 proceeds from federal and state programs, \$3,774,996 proceeds from debt service, and \$13,897 nonspendable for prepaid items. These proceeds when spent are restricted for the above purposes. The \$(2,999,358) of unrestricted net position represents a deficit of resources to be available to fund the programs of the District next year.

Changes in net position. The District's total revenues were \$45,449,782. A significant portion, 50 percent, of the District's revenue comes from taxes. (See Figure A-3.) 23 percent comes from state aid – formula grants, while only 4 percent relates to charges for services.

The total cost of all programs and services was \$40,656,890; 82 percent of these costs are for governmental activities associated with instructional and student services.

#### **Governmental Activities**

 Property tax rates increased. For this reason, combined with increased values, tax revenues increased by \$4,077,665 or 22%.

Table A-2
Changes in Bullard Independent School District's Net Position
(In million dollars)

	Govern Activ 2023		Total % Change
Program Revenues: Charges for Services Operating Grants and Contributions	\$ 1.614 5.707	\$ 1,195 6.247	35 -9
Capital Grants and Contributions General Revenues	.000	.000	**
Property Taxes	22 884	18.807	22
State Aid - Formula	10.539	10.287	2
Investment Earnings	4.590	.217	2015
Gain (Loss) on Sale/Disposal of Assets	(.015)	.000	8.6
Other	.131	.198	-34
Total Revenues	45.450	36.951	23
Instruction	18.065	16.643	9
Instructional Resources and Media Services	.249	.244	2
Curriculum Dev. And Instructional Staff Dev.	.936	.765	22
Instructional Leadership	.458	.379	21
School Leadership	1.971	1.739	13
Guidance, Counseling and Evaluation Services	1,877	1.509	24
Health Services	.385	.381	1
Student (Pupil) Transportation	1,227	1.109	11
Food Services	1,213	1.027	18
Curricular/Extracurricular Activities	2.334	2.251	4
General Administration	1.234	1.196	3
Plant Maintenance & Oper.	3.748	3.158	19
Security & Monitoring Svcs.	.433	.320	35
Data Processing Services	.711	.658	8
Community Services	.007	.001	600
Debt Services	5.480	2.839	93
Facilities Acquisition and Construction	.000	.000	- 95
Contracted Instr. Services Between Public Schools	.000	,000	**
Increment Costs Associated Chapter 41 (WADA)	.000	.000	
Payments to Fiscal Agent/Member Dist SSA	.000	.000	**
Public Education Grant Program	.000	.000	**
Payments to Juvenile Justice Alternative Ed. Program	.001	.001	0
Payments to Charter Schools	.000	.000	**
Other	.328	,305	8
Total Expenses	40.657	34,525	18
Excess (Deficiency) Before Other Resources,			
Uses & Transfers	4.793	2.426	98
Other Resources (Uses)	.000	.000	**
Transfers In (Out)	.000	.000	**
Prior Period Adjustment	.000	.000	**
Increase (Decrease) in Net Position	\$4.793	\$2.426	98
MEAN AND THE PART HOLDERY MANUELL			

Table A-3 presents the cost of each of the District's largest functions as well as each function's net cost (total cost less fees generated by the activities and intergovernmental aid). The net cost reflects what was funded by state revenues as well as local tax dollars.

- The cost of all governmental activities this year was \$40.657 million.
- However, the amount that our taxpayers paid for these activities through property taxes was only \$22.884 million.
- . Some of the cost was paid by those who directly benefited from the programs \$1.614 million, or
- By grants and contributions \$5,707 million.

Table A-3
Net Cost of Selected District Functions
(in millions of dollars)

	Total Cost of Services		% Change Net Cost of Services			% Change	
	2023	2022		2023	2022	2017	
Instruction	18.065	16,643	9	15.830	13,996	13	
School administration	1.234	1.196	3	1,167	1,127	4	
Plant Maintenance & Operations	3.748	3.158	19	3.580	2.982	20	
Debt Service - Interest & Fiscal Charges	5.480	2.839	93	5.206	2.729	91	

#### FINANCIAL ANALYSIS OF THE DISTRICT'S FUNDS

Revenues from governmental fund types totaled \$46.197 million, while the previous year it was \$38.742 million. The increase in local revenues is due to increased tax valuations. The decrease in state revenues is a result of student population changes and changes in state funding formulas. The change in federal revenues is due to grant funding formulas distributed through other agencies.

#### General Fund Budgetary Highlights

Over the course of the year, the District revised its budget 10 times. Actual expenditures were \$386,103 below final budget amounts in the General Fund.

On the other hand, resources available were \$128,892 above the final budgeted amount with state revenue being over budget by \$314,979.

#### CAPITAL ASSETS AND DEBT ADMINISTRATION

#### Capital and Right of Use Assets

At the end of 2023, the District had invested \$122,872,090 in a broad range of capital assets, including land, equipment, buildings, and right-to-use assets. (See Table A-4.) This amount represents an increase (including additions and deductions) of \$10,856,880 or 9.7% over last year.

Table A-4 District's Capital Assets (In millions of dollars)

		nmental vities	Total Percentage Change
	2023	2022	2023-2022
Land	3,597	2.365	52
Construction in progress	8,629	.000	**
Buildings and improvements	102.796	102,370	0
Equipment	7.569	7,075	7
Right-to-use assets	.281	.205	37
Totals at historical cost	122.872	112.015	10
Total accumulated	(41.049)	(38.380)	-7
Net capital assets	81.823	73.635	11

The District's fiscal year 2024 and 2025 capital budgets anticipate spending the remaining amount of the \$103,000,000 in approved bonds to complete construction and renovation of various ISD instructional and athletic facilities. More detailed information about the District's capital and right of use assets is presented in the notes to the financial statements.

#### Long Term Debt

At year-end the District had \$174.862 million in bonds, notes, right-of-use liabilities, pension and OPEB liabilities outstanding as shown in Table A-5. More detailed information about the District's debt is presented in the notes to the financial statements.

Table A-5
District's Long-Term Debt
(In millions of dollars)

	Govern Activ		Total Percentage Change
	2023	2022	2023-2022
Bonds payable	155.570	138.245	13
Notes payable	.943	1.043	-10
Right-of-use lease liability	.116	.140	-17
Right-of-use subscription liability	.033	.000	44
Pension liability	7.031	2.762	155
OPEB liability	4.779	7.527	-37
Accreted interest	.294	.344	-15
Premium on bonds	6.096	5.796	5
Total debt payable	174.862	155.857	12

#### ECONOMIC FACTORS AND NEXT YEAR'S BUDGETS AND RATES

- Appraised value used for the 2024 budget preparation is \$2,039,686,835, an increase of 28% from 2023.
- General operating fund spending per student decreased in the 2024 budget from \$11,486 to \$10,931. This is a 4.8% decrease.
- The District's 2024 refined average daily attendance is expected to be 2,793, an increase of 5 percent from last year.

These indicators were considered when adopting the general fund budget for 2024. Amounts available for appropriation in the general fund budget are \$30,529,400, a decrease of less than 1 percent from the final 2023 budget.

If these estimates are realized, the District's budgetary general fund fund balance is not expected to change appreciably by the close of 2024.

#### CONTACTING THE DISTRICT'S FINANCIAL MANAGEMENT

This financial report is designed to provide our citizens, taxpayers, customers, and investors and creditors with a general overview of the District's finances and to demonstrate the District's accountability for the money it receives. If you have questions about this report or need additional financial information, contact the Bullard Independent School District's Business Services Department at P.O. Box 250, Bullard, Texas 75757 or phone number 903-894-6639.



STATEMENT OF NET POSITION AUGUST 31, 2023

20.5		1
Data		40.00000000000
Contro		Governmental Activities
00000	ASSETS:	Activities
1110	Cash and Cash Equivalents	\$ 66,566,132
1120	Current Investments	47,082,401
1225	Property Taxes Receivable (Net)	1,465,899
1240	Due from Other Governments	2,718,015
1290	Other Receivables (Net)	80,738
1410	Unrealized Expenses	13,897
	Capital and Right-to-Use Assets:	1,5,552
1510	Land	3,596,596
1520	Buildings and Improvements, Net	66,176,262
1530	Furniture and Equipment, Net	3,266,819
1550	Right to Use Assets, Net	153,547
1580	Construction in Progress	8,629,337
1000	Total Assets	199,749,643
	DEFERRED OUTFLOWS OF RESOURCES:	
	Deferred Outflow Related to Bond Refunding	918,189
	Deferred Outflow Related to Pensions	3,606,503
	Deferred Outflow Related to Pensions  Deferred Outflow Related to OPEB	3,008,625
1700	Total Deferred Outflows of Resources	7,533,317
1700	Total Deletted Outlibws of Resources	7,000,017
Gma	LIABILITIES:	1 2 2 2 2 2 2
2110	Accounts Payable	3,569,082
2140	Interest Payable	280,328
2165	Accrued Liabilities	1,590,560
2300	Unearned Revenue	304,178
2400	Payable from Restricted Assets	156,158
Gw211	Noncurrent Liabilities:	T Gail a na
2501	Due Within One Year	2,950,309
2502	Due in More Than One Year	160,102,191
2540	Net Pension Liability	7,030,687
2545	Net OPEB Liability	4,778,651
2000	Total Liabilities	180,762,144
	DEFERRED INFLOWS OF RESOURCES:	
	Deferred Inflow Related to Pensions	990,168
	Deferred Inflow Related to OPEB	7,735,623
2600	Total Deferred Inflows of Resources	8,725,791
	NET POSITION:	
3200	Net Investment in Capital Assets	16,426,600
	Restricted For:	
3820	Federal and State Programs	578,890
3850	Debt Service	3,774,996
	Other Purposes	
3890	Nonexpendable	13,897
3900	Unrestricted	(2,999,358)
3000	Total Net Position	\$ 17,795,025

BULLARD INDEPENDENT SCHOOL DISTRICT STATEMENT OF ACTIVITIES FOR THE YEAR ENDED AUGUST 31, 2023

			1		3 Program	Rever	4 nues		Net (Expense) Revenue and Changes in Net Position
Data Control Codes	Functions/Programs		Expenses		Charges for Services		Operating Grants and Contributions	(	Governmental Activities
	Governmental Activities:	1.5							707 C. Berry
11	Instruction	\$	18,065,196	\$	345,483	\$	1,889,703	\$	(15,830,010)
12	Instructional Resources and Media Services		249,323		*		18,664		(230,659)
13	Curriculum and Staff Development		936,184		44		301,127		(635,057)
21	Instructional Leadership		458,278		1941		31,751		(426,527)
23	School Leadership		1,970,590				1,109,426		(861,164)
31	Guidance, Counseling, and Evaluation Services		1,877,226				551,821		(1,325,405)
33	Health Services		385,251		**		28,904		(356, 347)
34	Student Transportation		1,227,276				77,995		(1,149,281)
35	Food Service		1,212,969		417,194		845,612		49,837
36	Cocurricular/Extracurricular Activities		2,333,539		845,877		72,475		(1,415,187)
41	General Administration		1,234,295		*		67,603		(1,166,692)
51	Facilities Maintenance and Operations		3,747,547		4,990		162,522		(3,580,035)
52	Security and Monitoring Services		432,895		-		241,510		(191,385)
53	Data Processing Services		710,615		64		27,862		(682,753)
61	Community Services		6,871		**		5,646		(1,225)
72	Interest on Long-term Debt		5,051,356				274,175		(4,777,181)
73	Bond Issuance Costs and Fees		428,825		-		-		(428,825)
95	Payments to Juvenile Justice Alternative Ed. Programs		707		24.				(707)
99	Other Intergovernmental Charges		327,947		*		4		(327,947)
TG	Total Governmental Activities	-	40,656,890		1,613,544	-	5,706,796	_	(33,336,550)
TP	Total Primary Government	\$_	40,656,890	\$	1,613,544	\$_	5,706,796		(33,336,550)
	Genera	l Rev	enues:						
MT	Prope	rty Ta	axes, Levied for Ge	eneral	Purposes				14,922,680
DT			exes, Levied for De						7,961,683
JE			Earnings						4,589,957
GC	Grant	s and	Contributions Not	Restric	ted to Specific P	rogram	IS		10,539,159
MI	Misce				C. C. P. P. C. S. C. C.	0,0			130,551
			sposal of Assets						(14,588)
TR			eral Revenues						38,129,442
CN			Net Position						4,792,892
NB			- Beginning						13,002,133
NE	Net Po							dr.	17,795,025

BALANCE SHEET - GOVERNMENTAL FUNDS AUGUST 31, 2023

Data Contro Codes			10 General Fund	,_	50 Debt Service Fund
1110	ASSETS: Cash and Cash Equivalents	\$	6,233,759	S	3,210,638
1120	Current Investments	Ψ	2,748,647	Ψ	95,002
1225	Taxes Receivable, Net		1,063,692		402,207
	Due from Other Governments		2,225,260		~
1260			344,769		44
1290	Other Receivables		9,003		67,149
1410	Prepaid Expenditures		13,897		
1000	Total Assets	\$_	12,639,027	\$	3,774,996
	LIABILITIES:				
	Current Liabilities:				
2110	Accounts Payable	\$	92,836	\$	**
2150	Payroll Deductions and Withholdings		9,467		-
2160	Accrued Wages Payable		1,491,078		-
2170	Due to Other Funds		1,801		122
2300	Unearned Revenue		304,127		-
2400	Payable from Restricted Assets		156,158		122
2000	Total Liabilities	_	2,055,467		_
	DEFERRED INFLOWS OF RESOURCES:		2 Mills (249)		
OTTO	Unavailable Revenue - Property Taxes		1,063,692		402,207
2600	Total Deferred Inflows of Resources	_	1,063,692	-	402,207
	FUND BALANCES:				
	Nonspendable Fund Balances:		10.000		
3430	Prepaid Items		13,897		4-6
	Restricted Fund Balances:				
3450	Federal/State Funds Grant Restrictions		**		199
3470	Capital Acquisitions and Contractual Obligations		**		5 070 705
3480	Retirement of Long-Term Debt		PF		3,372,789
65.75	Committed Fund Balances:		0.000.000		
3545	Other Committed Fund Balance-Capital Improvements		2,000,000		
3545	Other Committed Fund Balance-Campus Activities Assigned Fund Balances:		<del>-</del>		1
3560	Claims and Judgments		139,826		1440
3590	Other Assigned Fund Balance-Preventive Maintenance		500,000		124
3600	Unassigned		6,866,145		44
3000	Total Fund Balances	=	9,519,868		3,372,789
	Total Liabilities, Deferred Inflow		Total Const		6.75.43.5
4000	of Resources and Fund Balances	\$	12,639,027	\$	3,774,996

60 Capital Projects Fund	onmf Other Governmental Funds	98 Total Governmental Funds
56,187,353 44,238,752	\$ 934,282	\$ 66,566,032 47,082,401
94	-	1,465,899
Con.	492,755	2,718,015
ée-	**	344,769
let l	4,586	80,738
-		13,897
100,426,105	\$1,431,623_	\$ 118,271,751
3,407,427	\$ 68,819	\$ 3,569,082
20000000	~	9,467
	90,015	1,581,093
640	342,868	344,669
See.	51	304,178
94	**	156,158
3,407,427	501,753	5,964,647
_		1,465,899
ж.		1,465,899
(344)	**	13,897
-	578,890	578,890
97,018,678		97,018,678
-	**	3,372,789
	7	2,000,000
22	350,980	350,980
5	i i i i i i i i i i i i i i i i i i i	139,826
*	·	500,000
97,018,678	929,870	6,866,145 110,841,205
100,426,105	\$ 1,431,623	\$ 118,271,751



RECONCILIATION OF THE GOVERNMENTAL FUNDS BALANCE SHEET TO THE STATEMENT OF NET POSITION AUGUST 31, 2023

Total fund balances - governmental funds balance sheet	\$	110,841,205
Amounts reported for governmental activities in the Statement of Net Position ("SNP") are different because:		
Capital assets used in governmental activities are not reported in the funds.		81,822,561
Property taxes receivable unavailable to pay for current period expenditures are deferred in the funds.		1,465,899
Payables for bond principal which are not due in the current period are not reported in the funds.		(155,570,000)
Payables for right-to-use leases which are not due in the current period are not reported in the funds.		(115,975)
Payables for debt interest which are not due in the current period are not reported in the funds.		(280,328)
Payables for notes which are not due in the current period are not reported in the funds.		(942,952)
Payables for right-to-use subscription liabilities which are not due and payable in the current period		700 040
are not reported in the funds.		(33,049)
Deferred Resource Outflows related to bond refunding are not reported in the funds.		918,189
Recognition of the District's proportionate share of the net pension liability is not reported in the funds.		(7,030,687)
Deferred Resource Inflows related to the pension plan are not reported in the funds.		(990,168)
Deferred Resource Outflows related to the pension plan are not reported in the funds.  The accumulated accretion of interest on capital appreciation bonds is not reported in the funds.		3,606,503 (294,063)
Bond premiums are amortized in the SNA but not in the funds.		(6,096,461)
Recognition of the District's proportionate share of the net OPEB liability is not reported in the funds.		(4,778,651)
Deterred Resource Inflows related to the OPEB plan are not reported in the funds.		(7,735,623)
Deferred Resource Outflows related to the OPEB plan are not reported in the funds.		3,008,625
belefied flesource outflows related to the Of Lb plantale flot reported in the fullds.	_	3,000,023
Net position of governmental activities - Statement of Net Position	\$_	17,795,025

STATEMENT OF REVENUES, EXPENDITURES, AND CHANGES IN FUND BALANCES - GOVERNMENTAL FUNDS FOR THE YEAR ENDED AUGUST 31, 2023

Data Contro			10 General Fund		50 Debt Service Fund
5700	REVENUES: Local and Intermediate Sources	\$	15,968,317	\$	8,130,589
5800	State Program Revenues	Ф	13,054,479	φ	274,175
5900	Federal Program Revenues		278,735		2/4/1/0
5020	Total Revenues		29,301,531		8,404,764
	EXPENDITURES:				
	Current:				
0011	Instruction		16,781,886		
0012	Instructional Resources and Media Services		238,614		
0013	Curriculum and Staff Development		613,285		100
0021	Instructional Leadership		436,974		-
0023	School Leadership		823,106		
0031	Guidance, Counseling, and Evaluation Services		1,334,077		
0033	Health Services		369,165		1991
0034	Student Transportation		1,490,898		sac.
0035	Food Service		13,662		199
0036	Cocurricular/Extracurricular Activities		1,451,082		44
0041	General Administration		1,169,283		199
0051	Facilities Maintenance and Operations		3,619,868		
0052	Security and Monitoring Services		403,021		1995
0053	Data Processing Services		690,631		
0061	Community Services		621		-
0071	Principal on Long-term Debt		174,324		2,105,000
0072	Interest on Long-term Debt		41,846		5,635,434
0073	Bond Issuance Costs and Fees		**		2,557
0081	Capital Outlay		197,300		
0095			14/14/4		
0095	Education Programs		707		100
	Other Intergovernmental Charges		327,947		2
6030	Total Expenditures	_	30,178,297	-	7,742,991
		-	20,770,207	-	7,7-12,001
	Excess (Deficiency) of Revenues Over (Under)		delicion.		20,000
1100	Expenditures	_	(876,766)	_	661,773
2436	Other Financing Sources and (Uses):				
7911	Capital-Related Debt Issued (Regular Bonds)		-		
7912	Sale of Real or Personal Property		18,643		9.6
7913	Issuance of Right to Use Leased Assets		61,640		75
7915	Transfers In		rie .		63,889
7916	Premium or Discount on Issuance of Bonds		4-		
7917	Prepaid Interest		42		24
7949	Other Resources		22,643		~
8911	Transfers Out		2		[-4]
7080	Total Other Financing Sources and (Uses)		102,926		63,889
1200	Net Change in Fund Balances		(773,840)		725,662
	Fund Balances - Beginning		10,293,708	2	2,647,127
3000	Fund Balances - Ending	\$	9,519,868	\$	3,372,789

60 Capital Projects Fund	onmf Other Governmental Funds	98 Total Governmental Funds
\$ 3,756,189 	\$ 1,188,545 309,338 3,237,090	\$ 29,043,640 13,637,992 3,515,825
3,756,189	4,734,973	46,197,457
	755,937	17,537,823
5-m	37	238,651
-	269,485	882,770
	3,523	440,497
	1,050,766	1,873,872
è-	452,708	1,786,785
H-		369,165
360	ww	1,490,898
**	1,266,013	1,279,675
1946	738,614	2,189,696
E-1	199	1,169,283
349	e-	3,619,868
₩:	216,082	619,103
**	140	690,631
**	5,654	6,275
Sec.	( <del></del> )	2,279,324
mar.	(#)	5,677,280
301,374	G	303,931
9,860,540	1861	10,057,840
	#	707
À-	146/	327,947
10,161,914	4,758,819	52,842,021
(6,405,725)	(23,846)	(6,644,564)
19,430,000		19,430,000
200		18,643
	×	61,640
	(me)	63,889
885,572	<b>₩</b>	885,572
49,691	44	49,691
***	>-	22,643
(63,889)	94	(63,889)
20,301,374	H-	20,468,189
13,895,649	(23,846)	13,823,625
83,123,029	953,716	97,017,580
\$ 97,018,678	\$ 929,870	\$ 110,841,205

RECONCILIATION OF THE STATEMENT OF REVENUES, EXPENDITURES, AND CHANGES IN FUND BALANCES OF GOVERNMENTAL FUNDS TO THE STATEMENT OF ACTIVITIES FOR THE YEAR ENDED AUGUST 31, 2023

Net change in fund balances - total governmental funds

\$ 13,823,625

Amounts reported for governmental activities in the Statement of Activities ("SOA") are different because:

	Capital outlays are not reported as expenses in the SOA.	11,228,294
	The depreciation of capital assets used in governmental activities is not reported in the funds.	(3.023,604)
	Trade-in or disposal of capital assets decrease net position in the SOA but not in the funds.	(32,726)
	Certain property tax revenues are deferred in the funds. This is the change in these amounts this year.	125,083
	Revenues in the SOA not providing current financial resources are not reported as revenues in the funds.	(124,894)
	Repayment of right-to-use subscription principal is an expenditure in the funds but is not an expense	
	in the SOA.	5,099
	Repayment of bond principal is an expenditure in the funds but is not an expense in the SOA.	2,105,000
	Repayment of right-to-use lease principal is an expenditure in the funds but is not an expense in the SOA.	85,904
	Repayment of loan principal is an expenditure in the funds but is not an expense in the SOA.	99,948
	Bond issuance costs and similar items are amortized in the SOA but not in the funds.	584,871
	The accretion of interest on capital appreciation bonds is not reported in the funds.	50,074
	(Increase) decrease in accrued interest from beginning of period to end of period.	(25,648)
	The net revenue (expense) of internal service funds is reported with governmental activities.	(10,095)
	Proceeds of bonds do not provide revenue in the SOA, but are reported as current resources in the funds.	(19,430,000)
	Bond premiums are reported in the funds but not in the SOA.	(885,572)
	Proceeds of right-to-use leases do not provide revenue in the SOA, but are reported as current resources	
	in the funds.	(61,640)
	Proceeds of right-to-use subscriptions do not provide revenue in the SOA, but are reported as current	144 13 9 9
	resources in the funds.	(23,148)
	Implementing GASB 68 required certain expenditures to be de-expended and recorded as deterred	
	resource outflows.	(244,655)
	Implementing GASB 75 required certain expenditures to be de-expended and recorded as deferred	
	resource outflows.	546,976
na	nge in net position of governmental activities - Statement of Activities	\$ 4,792,892

BULLARD INDEPENDENT SCHOOL DISTRICT STATEMENT OF NET POSITION PROPRIETARY FUNDS AUGUST 31, 2023

		Internal	major Service ind
Data		Visitor	2022
Contro			rance
Codes		FU	ind
	ASSETS:		
	Current Assets:		
1110	Cash and Cash Equivalents	\$	100
	Total Current Assets		100
1000	Total Assets	-	100
	LIABILITIES:		
	Current Liabilities:		
2170	Due to Other Funds		100
	Total Current Liabilities	-	100
2000	Total Liabilities		100
	NET POSITION:		
3000	Total Net Position	\$	

STATEMENT OF REVENUES, EXPENSES, AND CHANGES IN FUND NET POSITION - PROPRIETARY FUNDS FOR THE YEAR ENDED AUGUST 31, 2023

Date			lonmajor rnal Service Fund
Data		h	nsurance
Code	S		Fund
	OPERATING REVENUES:		
5700	Local and Intermediate Sources	\$	46,792
5020	Total Revenues		46,792
	OPERATING EXPENSES:		
6200	Professional and Contracted Services		56,887
6030	Total Expenses		56,887
1300	Change in Net Position		(10,095)
0100	Total Net Position - Beginning		10,095
3300	Total Net Position - Ending	\$	-

Nonmajor

# BULLARD INDEPENDENT SCHOOL DISTRICT

STATEMENT OF CASH FLOWS PROPRIETARY FUNDS FOR THE YEAR ENDED AUGUST 31, 2023

	Int	ernal Service Fund
		nsurance Fund
Cash Flows from Operating Activities: Cash Received from Customers	\$	54,556
Cash Payments to Other Suppliers for Goods and Services Net Cash Provided (Used) by Operating Activities		(56,887) (2,331)
Cash Flows from Non-capital Financing Activities:		
Transfers From (To) Other Funds Net Cash Provided (Used) by Non-capital Financing Activities	=	-
Cash Flows from Capital and Related Financing Activities:		
Proceeds from Issuance of Long-term Debt  Net Cash Provided (Used) for Capital and Related Financing Activities		7
Cash Flows from Investing Activities:		
Interest and Dividends on Investments  Net Cash Provided (Used) for Investing Activities		+
Net Increase (Decrease) in Cash and Cash Equivalents		(2,331)
Cash and Cash Equivalents at Beginning of Year Cash and Cash Equivalents at End of Year	\$	2,431
Reconciliation of Operating Income to Net Cash	-	
Provided by Operating Activities:		un aver
Operating Income (Loss) Adjustments to Reconcile Operating Income to Net Cash	\$	(10,095)
Provided by Operating Activities Provision for Uncollectible Accounts		_
Change in Assets and Liabilities: Decrease (Increase) in Receivables		7,764
Total Adjustments		7,764
Net Cash Provided (Used) by Operating Activities	\$	(2,331)

STATEMENT OF FIDUCIARY NET POSITION FIDUCIARY FUNDS AUGUST 31, 2023

node	751 61, 2020		Custodial Funds
Data			
Contro	ol .		Student
Codes			Activity
-	ASSETS:		
1110	Cash and Cash Equivalents	\$	93,640
1000	Total Assets	_	93,640
	LIABILITIES:		
	Current Liabilities:		
2110	Accounts Payable		836
2000	Total Liabilities		836
	NET POSITION:		
3800	Restricted for Indiv., Org., and Other Gov.		92,804
3000		\$	92,804

STATEMENT OF CHANGES IN FIDUCIARY NET POSITION FIDUCIARY FUNDS FOR THE YEAR ENDED AUGUST 31, 2023

	Custodial Funds
	Student Activity
ADDITIONS:	
Student Group Fundraising Activities	\$ 178,974
Total Additions	178,974
DEDUCTIONS:	
Supplies and Materials	72,059
Other Expenses	108,356
Total Deductions	180,415
Change in Fiduciary Net Position	(1,441)
Net Position-Beginning of the Year	94,245
Net Position-End of the Year	\$ 92,804

NOTES TO THE FINANCIAL STATEMENTS FOR THE YEAR ENDED AUGUST 31, 2023

### A. Summary of Significant Accounting Policies

The basic financial statements of Bullard Independent School District (the "District") have been prepared in conformity with accounting principles generally accepted in the United States of America ("GAAP") applicable to governmental units in conjunction with the Texas Education Agency's Financial Accountability System Resource Guide ("Resource Guide"). The Governmental Accounting Standards Board ("GASB") is the accepted standard setting body for establishing governmental accounting and financial reporting principles.

## 1. Reporting Entity

The Board of School Trustees ("Board"), a seven-member group, has governance responsibilities over all activities related to public elementary and secondary education within the jurisdiction of the District. The Board is elected by the public and has the exclusive power and duty to govern and oversee the management of the public schools of the District. All powers and duties not specifically delegated by statute to the Texas Education Agency ("TEA") or to the State Board of Education are reserved for the Board, and the TEA may not substitute its judgment for the lawful exercise of those powers and duties by the Board. The District receives funding from local, state and federal government sources and must comply with the requirements of those funding entities. However, the District is not included in any other governmental reporting entity and there are no component units included within the District's reporting entity.

### 2. Basis of Presentation, Basis of Accounting

### a. Basis of Presentation

Government-wide Financial Statements: The statement of net position and the statement of activities include the financial activities of the overall government, except for fiduciary activities. Eliminations have been made to minimize the double-counting of internal activities. Governmental activities generally are financed through taxes, intergovernmental revenues, and other nonexchange transactions.

The statement of activities presents a comparison between direct expenses and program revenues for each function of the District's governmental activities. Direct expenses are those that are specifically associated with a program or function and, therefore, are clearly identifiable to a particular function. The District does not allocate indirect expenses in the statement of activities. Program revenues include (a) fees, fines, and charges paid by the recipients of goods or services offered by the programs and (b) grants and contributions that are restricted to meeting the operational or capital requirements of a particular program. Revenues that are not classified as program revenues, including all taxes, are presented as general revenues.

Fund Financial Statements: The fund financial statements provide information about the District's funds, with separate statements presented for each fund category. The emphasis of fund financial statements is on major governmental funds, each displayed in a separate column. All remaining governmental funds are aggregated and reported as nonmajor funds.

Proprietary fund operating revenues, such as charges for services, result from exchange transactions associated with the principal activity of the fund. Exchange transactions are those in which each party receives and gives up essentially equal values. Nonoperating revenues, such as subsidies and investment earnings, result from nonexchange transactions or ancillary activities.

The District reports the following major governmental funds:

General Fund: This is the District's primary operating fund. It accounts for all financial resources of the District except those required to be accounted for in another fund.

Debt Service Fund: This fund collects the dedicated taxes from Interest and Sinking Fund property taxes assessed and records the payments on bonded debt.

NOTES TO THE FINANCIAL STATEMENTS FOR THE YEAR ENDED AUGUST 31, 2023

Capital Projects Funds: These funds are used to account for significant, ongoing capital projects of the District.

In addition, the District reports the following fund types:

Special Revenue Funds: These funds account for resources restricted or committed for specific purpose. Federal revenues are generally accounted for in special revenues funds, as is some state assistance. Amounts unspent may be returned to the grantor agency at the close of the applicable project periods.

Internal Service Funds: These funds are used to account for revenues and expenses related to services provided to parties inside the District. These funds facilitate distribution of support costs to the users of support services on a cost-reimbursement basis. Because the principal users of the internal services are the District's governmental activities, this fund type is included in the "Governmental Activities" column of the government-wide financial statements.

Custodial Funds: These funds are used to report student activity funds and other resources held in a purely custodial capacity. Custodial funds typically involve only the receipt, temporary investment, and remittance of the fiduciary resources to individuals, private organizations, or other governments.

Fiduciary funds are reported in the fiduciary fund financial statements. However, because their assets are held in a trustee or custodial capacity and are therefore not available to support District programs, these funds are not included in the government-wide statements.

### b. Measurement Focus, Basis of Accounting

Government-wide, Proprietary, and Fiduciary Fund Financial Statements: These financial statements are reported using the economic resources measurement focus. The government-wide and proprietary fund financial statements are reported using the accrual basis of accounting. Revenues are recorded when earned and expenses are recorded at the time liabilities are incurred, regardless of when the related cash flows take place. Nonexchange transactions, in which the District gives (or receives) value without directly receiving (or giving) equal value in exchange, include property taxes, grants, entitlements, and donations. On an accrual basis, revenue from property taxes is recognized in the fiscal year for which the taxes are levied. Revenue from grants, entitlements, and donations is recognized in the fiscal year in which all eligibility requirements have been satisfied.

Governmental Fund Financial Statements: Governmental funds are reported using the current financial resources measurement focus and the modified accrual basis of accounting. Under this method, revenues are recognized when measurable and available. The District considers all revenues reported in the governmental funds to be available if the revenues are collected within sixty days after year-end. Revenues from local sources consist primarily of property taxes. Property tax revenues and revenues received from the State are recognized under the susceptible-to-accrual concept. Miscellaneous revenues are recorded as revenue when received in cash because they are generally not measurable until actually received. Investment earnings are recorded as earned, since they are both measurable and available. Expenditures are recorded when the related fund liability is incurred, except for principal and interest on general long-term debt, claims and judgments, and compensated absences, which are recognized as expenditures to the extent they have matured. General capital asset acquisitions are reported as expenditures in governmental funds. Proceeds of general long-term debt and acquisitions under lease contracts and subscription-based information technology arrangements are reported as other financing sources.

When the District incurs an expenditure or expense for which both restricted and unrestricted resources may be used, it is the District's policy to use restricted resources first, then unrestricted resources.

NOTES TO THE FINANCIAL STATEMENTS FOR THE YEAR ENDED AUGUST 31, 2023

## 3. Financial Statement Amounts

### a. Cash and Cash Equivalents

For purposes of the statement of cash flows, highly liquid investments are considered to be cash equivalents if they have a maturity of three months or less when purchased.

## b. Property Taxes

Property taxes are levied by October 1 on the assessed value listed as of the prior January 1 for all real and business personal property in conformity with Subtitle E, Texas Property Tax Code. Taxes are due on receipt of the tax bill and are delinquent if not paid before February 1 of the year following the year in which imposed. On January 1 of each year, a tax lien attaches to property to secure the payment of all taxes, penalties, and interest ultimately imposed. Property tax revenues are considered available when they become due or past due and receivable within the current period.

Allowances for uncollectible tax receivables within the General and Debt Service Funds are based upon historical experience in collecting property taxes. Uncollectible personal property taxes are periodically reviewed and written off, but the District is prohibited from writing off real property taxes without specific statutory authority from the Texas Legislature. For the current fiscal year, an allowance of \$9,395 is included in the financial statements.

## c. Inventories and Prepaid Items

The District records purchases of supplies as expenditures, utilizing the purchase method of accounting for inventory in accordance with the Resource Guide.

Certain payments to vendors reflect costs applicable to future accounting periods and are recorded as prepaid items.

### d. Capital and Right of Use Assets

Purchased or constructed capital assets are reported at cost or estimated historical cost. Donated capital assets are recorded at their estimated acquisition value at the date of the donation. The cost of normal maintenance and repairs that do not add to the value of the asset or materially extend assets' lives are not capitalized. A capitalization threshold of \$5,000 is used.

Capital assets are being depreciated using the straight-line method over the following estimated useful lives:

Asset Class	Estimated Useful Lives
Buildings	30-45
Building Improvements	10-20
Vehicles	6-10
Equipment	5-15
Right-to-use Lease Assets	2-5
Right-to-use Subscription Assets	2-5

### e. Deferred Outflows and Inflows of Resources

In addition to assets, the statements of financial position (the government-wide Statement of Net Position and governmental funds balance sheet) will sometimes report a separate section for deferred outflows of resources. This separate financial statement element, deferred outflows of resources, represents a consumption of net position and/or fund balance that applies to one or more future periods and so will not be recognized as an outflow of resources (expense/expenditure) until then.

NOTES TO THE FINANCIAL STATEMENTS FOR THE YEAR ENDED AUGUST 31, 2023

In addition to liabilities, the statements of financial position will sometimes report a separate section for deferred inflows of resources. This separate financial statement element, deferred inflows of resources, represents an acquisition of net position that applies to one or more future periods and so will not be recognized as an inflow of resources (revenue) until that time.

## f. Receivable and Payable Balances

The District believes that sufficient detail of receivable and payable balances is provided in the financial statements to avoid the obscuring of significant components by aggregation. Therefore, no disclosure is provided which disaggregates those balances.

There are no significant receivables which are not scheduled for collection within one year of year end.

### g. Interfund Activity

Interfund activity results from loans, services provided, reimbursements or transfers between funds. Loans are reported as interfund receivables and payables as appropriate and are subject to elimination upon consolidation. Services provided, deemed to be at market or near market rates, are treated as revenues and expenditures or expenses. Reimbursements occur when one fund incurs a cost, charges the appropriate benefiting fund and reduces its related cost as a reimbursement. All other interfund transactions are treated as transfers. Transfers In and Transfers Out are netted and presented as a single "Transfers" line on the government-wide statement of activities. Similarly, interfund receivables and payables are netted and presented as a single "Internal Balances" line of the government-wide statement of net position.

## h. Use of Estimates

The preparation of financial statements in conformity with accounting principles generally accepted in the United States of America requires management to make certain estimates and assumptions that affect the reported amounts of certain assets, deferred resource outflows, liabilities, deferred resource inflows, revenues, and expenditures, expenses, and other disclosures. Accordingly, actual results could differ from those estimates.

## Data Control Codes

Data Control Codes appear in the rows and above the columns of certain financial statements. The TEA requires the display of these codes in the financial statements filed with TEA in order to ensure accuracy in building a statewide database for policy development and funding plans.

## j. Fund Balances - Governmental Funds

Fund balances of the governmental funds are classified as follows:

Nonspendable Fund Balance - represents amounts that cannot be spent because they are either not in spendable form (such as inventory or prepaid insurance) or legally required to remain intact (such as notes receivable or principal of a permanent fund).

Restricted Fund Balance - represents amounts that are constrained by external parties, constitutional provisions or enabling legislation.

Committed Fund Balance - represents amounts that can only be used for a specific purpose because of a formal action by the District's Board of Trustees. Committed amounts cannot be used for any other purpose unless the Board of Trustees removes those constraints by taking the same type of formal action. Committed fund balance amounts may be used for other purposes with appropriate due process by the Board of Trustees. Commitments are typically done through adoption and amendment of the budget.

NOTES TO THE FINANCIAL STATEMENTS FOR THE YEAR ENDED AUGUST 31, 2023

Committed fund balance amounts differ from restricted balances in that the constraints on their use do not come from outside parties, constitutional provisions, or enabling legislation.

Assigned Fund Balance - represents amounts which the District intends to use for a specific purpose, but that do not meet the criteria to be classified as restricted or committed. Intent may be stipulated by the Board of Trustees or by an official or body to which the Board of Trustees delegates the authority. Specific amounts that are not restricted or committed in a special revenue, capital projects, debt service or permanent fund are assigned for purposes in accordance with the nature of their fund type or the fund's primary purpose. Assignments within the general fund convey that the intended use of those amounts is for a specific purpose that is narrower than the general purposes of the District itself.

Unassigned Fund Balance - represents amounts which are unconstrained in that they may be spent for any purpose. Only the general fund reports a positive unassigned fund balance. Other governmental funds might report a negative balance in this classification because of overspending for specific purposes for which amounts had been restricted, committed or assigned.

## k. Net Position

Net position in the government-wide financial statements is classified as Net Investment in Capital Assets, Restricted, and Unrestricted. Net Investment in Capital Assets consists of capital assets, net of accumulated depreciation, and reduced by outstanding debt attributed to the acquisition of these assets. Restricted Net Position consists of assets, net of any related liabilities, which have had restrictions imposed on them by external creditors, grantors, contributors, or laws or regulations of other governments or laws through constitutional provisions or enabling legislations. When both restricted and unrestricted resources are available for use, it is the District's policy to use restricted resources first then unrestricted resources, as they are needed. Unrestricted Net Position consists of amounts that do not meet the definition of Net Investment in Capital Assets or Restricted Net Position.

### Net Position Flow Assumption

Sometimes the District will fund outlays for a particular purpose from both restricted (e.g., restricted bond or grant proceeds) and unrestricted resources. In order to calculate the amounts to report as restricted net position and unrestricted net position in the government-wide and proprietary fund financial statements, a flow assumption must be made about the order in which the resources are considered to be applied. It is the District's policy to consider restricted net position to have been depleted before unrestricted net position is applied.

## m. Fund Balance Flow Assumptions

Sometimes the District will fund outlays for a particular purpose from both restricted and unrestricted resources (the total of committed, assigned, and unassigned fund balance). In order to calculate the amounts to report as restricted, committed, assigned, and unassigned fund balance in the governmental fund financial statements, a flow assumption must be made about the order in which the resources are considered to be applied. It is the District's policy to consider restricted fund balance to have been depleted before using any of the components of unrestricted fund balance. Further, when the components of unrestricted fund balance is depleted first, followed by assigned fund balance. Unassigned fund balance is applied last.

## 4. Pensions

The fiduciary net position of the Teacher Retirement System of Texas (TRS) has been determined using the flow of economic resources measurement focus and full accrual basis of accounting. This includes for purposes of measuring the net pension liability, deferred outflows of resources and deferred inflows of resources related to pensions, pension expense, and information about assets, liabilities and additions to/deductions from TRS fiduciary net position. Benefit payments (including refunds of employee contributions) are recognized when due and payable in accordance with the benefit terms. Investments are reported at fair value.

NOTES TO THE FINANCIAL STATEMENTS FOR THE YEAR ENDED AUGUST 31, 2023

### 5. Other Post-Employment Benefits

The fiduciary net position of the Teacher Retirement System of Texas (TRS) TRS-Care Plan has been determined using the flow of economic resources measurement focus and full accrual basis of accounting. This includes for purposes of measuring the net OPEB liability, deferred outflows of resources and deferred inflows of resources related to other post-employment benefits, OPEB expense, and information about assets, liabilities and additions to / deductions from TRS-Care's fiduciary net position. Benefit payments are recognized when due and payable in accordance with the benefit terms. There are no investments as this is a pay-as-you-go plan and all cash is held in a cash account.

## 6. Implementation of New Standards

In the current fiscal year, the District implemented the following new standards. The applicable provisions of the new standards are summarized below. Implementation is reflected in the financial statements and the notes to the financial statements.

GASB Statement No. 94, Public-Private and Public-Public Partnerships and Availability Payment Arrangements

The primary objective of this Statement is to improve financial reporting by addressing issues related to public-private and public-public partnership arrangements (PPPs). As used in this Statement, a PPP is an arrangement in which a government (the transferor) contracts with an operator (a governmental or nongovernmental entity) to provide public services by conveying control of the right to operate or use a nonfinancial asset, such as infrastructure or other capital asset (the underlying PPP asset), for a period of time in an exchange or exchange-like transaction. Some PPPs meet the definition of a service concession arrangement (SCA), which the Board defines in the Statement as a PPP in which (1) the operator collects and is compensated by fees from third parties; (2) the transferor determines or has the ability to modify or approve which services the operator is required to provide, to whom the operator is required to provide the services, and the prices or rates that can be charged for the services; and (3) the transferor is entitled to significant residual interest in the service utility of the underlying PPP asset at the end of the arrangement.

This Statement also provides guidance for accounting and financial reporting for availability payment arrangements (APAs). As defined in the Statement, an APA is an arrangement in which a government compensates an operator for services that may include designing, constructing, financing, maintaining, or operating an underlying nonfinancial asset for a period of time in an exchange or exchange-like transaction.

The requirements of this Statement are effective for fiscal years beginning after June 15, 2022, and all reporting periods thereafter. The District implemented this Statement during the current year, with no significant impact.

GASB Statement No. 96, Subscription-Based Information Technology Arrangements

This Statement provides guidance on the accounting and financial reporting for subscription-based information technology arrangements (SBITAs) for government end users (governments). This Statement (1) defines a SBITA; (2) establishes that a SBITA results in a right-to-use subscription asset - an intangible asset - and a corresponding subscription liability; (3) provides the capitalization criteria for outlays other than subscription payments, including implementation costs of a SBITA; and (4) requires note disclosures regarding a SBITA. To the extent relevant, the standards for SBITAs are based on the standards established in Statement No. 87, Leases, as amended.

A SBITA is defined as a contract that conveys control of the right to use another party's (a SBITA vendor's) information technology (IT) software, alone or in combination with tangible capital assets (the underlying IT assets), as specified in the contract for a period of time in an exchange or exchange-like transaction.

NOTES TO THE FINANCIAL STATEMENTS FOR THE YEAR ENDED AUGUST 31, 2023

The requirements of this Statement are effective for fiscal years beginning after June 15, 2022, and all reporting periods thereafter. The District implemented this Statement during the current year. All existing applicable subscriptions have been revalued as of September 1, 2022, as necessary. All new subscriptions will follow GASB Statement No. 96, as applicable.

GASB Statement No. 99, Omnibus 2022

The objectives of this Statement are to enhance comparability in accounting and financial reporting and to improve the consistency of authoritative literature by addressing (1) practice issues that have been identified during implementation and application of certain GASB Statements and (2) accounting and financial reporting for financial guarantees. The practice issues addressed by this Statement are as follows:

- Classification and reporting of derivative instruments that do not meet the definition of either an investment or a hedge
- Guidance clarification for short-term leases when there is a modification of terms
- Considerations for public-private partnerships (PPP) terminology as well as recognizing installment payments and transferring underlying PPP assets
- Clarifications of subscription-based information technology arrangement (SBITA) terms, and liability measurement and recognition
- Disclosures related to nonmonetary transactions
- · Certain provisions of GASB Statement No. 34
- · Pledges of future revenues when resources are not received by the pledging government
- Terminology updates related to deferred inflows and outflows of resources and net position
- Resource flows statements terminology related to GASB Statement No. 53
- Accounting for SNAP distributions
- Requirements related to the extension of the use of LIBOR

The requirements of GASB Statement No. 99 that relate to the extension of the use of LIBOR, accounting for SNAP distributions, disclosures for nonmonetary transactions, pledges of future revenues by pledging governments, clarifications of certain provisions in Statement 34, and terminology updates took effect upon issuance.

The requirements related to leases, PPPs, and SBITAs are effective for fiscal years beginning after June 15, 2022, and all reporting periods thereafter. The District implemented this portion of the Statement during the current fiscal year, in conjunction with GASB Statement No. 96.

The requirements related to financial guarantees and the classification and reporting of derivative instruments within the scope of Statement 53 are effective for fiscal years beginning after June 15, 2023, and all reporting periods thereafter.

## Future Implementation of New Standards

The District is currently evaluating the impact related to the implementation of the following GASB Statements, scheduled to become effective in fiscal years 2024 and 2025:

GASB Statement No. 100, Accounting Changes and Error Corrections - An Amendment of GASB Statement No. 62

The primary objective of this Statement is to enhance accounting and financial reporting requirements for accounting changes and error corrections to provide more understandable, reliable, relevant, consistent, and comparable information for making decisions or assessing accountability.

This Statement requires disclosure in notes to financial statements of descriptive information about accounting changes and error corrections, such as their nature. In addition, information about the quantitative effects on beginning balances of each accounting change and error correction should be disclosed by reporting unit in a tabular format to reconcile beginning balances as previously reported to beginning balances as restated. Furthermore, this Statement addresses how information that is effected by a change in accounting principle or error correction should be presented in required supplementary information (RSI) and supplementary information

NOTES TO THE FINANCIAL STATEMENTS FOR THE YEAR ENDED AUGUST 31, 2023

(SI). For periods that are earlier than those included in the basic financial statements, information presented in RSI or SI should be restated for error corrections, if practicable, but not for changes in accounting principles.

The requirements of this Statement are effective for accounting changes and error corrections made in fiscal years beginning after June 15, 2023, and all reporting periods thereafter.

GASB Statement No. 101, Compensated Absences

This Statement requires that liabilities for compensated absences be recognized for (1) leave that has not been used and (2) leave that has been used but not yet paid in cash or settled through noncash means. A liability for certain types of compensated absences - including parental leave, military leave, and jury duty leave - should not be recognized until the leave commences. A liability for specific types of compensated absences should not be recognized until the leave is used.

This Statement also establishes guidance for measuring a liability for leave that has not been used, generally using an employee's pay rate as of the date of the financial statements. A liability for leave that has been used but not yet paid or settled should be measured at the amount of the cash payment or noncash settlement to be made. Certain salary-related payments that are directly and incrementally associated with payments for leave also should be included in the measurement of the liabilities. With respect to financial statements prepared using the current financial resources measurement focus, this Statement requires that expenditures be recognized for the amount that normally would be liquidated with expendable available financial resources.

This Statement amends the existing requirement to disclose the gross increases and decreases in a liability for compensated absences to allow governments to disclose only the net change in the liability (as long as they identify it as a net change). In addition, governments are no longer required to disclose which governmental funds typically have been used to liquidate the liability for compensated absences.

The requirements of this Statement are effective for fiscal years beginning after December 15, 2023, and for all reporting periods thereafter.

### B. Compliance and Accountability

1. Finance-Related Legal and Contractual Provisions

In accordance with GASB Statement No. 38, "Certain Financial Statement Note Disclosures," violations of finance-related legal and contractual provisions, if any, are reported below, along with actions taken to address such violations:

Violation
None reported

Action Taken Not applicable

2. Deficit Fund Balance or Fund Net Position of Individual Funds

Following are funds having deficit fund balances or fund net position at year end, if any, along with remarks which address such deficits:

Deficit

Fund Name Amount Remarks
None reported Not applicable Not applicable

## C. Deposits and Investments

The District's funds are required to be deposited and invested under the terms of a depository contract. The depository bank deposits for safekeeping and trust with the District's agent bank approved pledged securities in an amount sufficient to protect District funds on a day-to-day basis during the period of the contract. The pledge of approved securities is waived only to the extent of the depository bank's dollar amount of Federal Deposit Insurance Corporation ("FDIC") insurance.

NOTES TO THE FINANCIAL STATEMENTS FOR THE YEAR ENDED AUGUST 31, 2023

### 1. Cash Deposits:

At August 31, 2023, the carrying amount of the District's deposits (cash, certificates of deposit, and interest-bearing savings accounts included in temporary investments) was \$66,659,772 and the bank balance was \$67,006,717. The District's cash deposits at August 31, 2023 and during the year ended August 31, 2023, were entirely covered by FDIC insurance or by pledged collateral held by the District's agent bank in the District's name.

### 2. Investments:

The District is required by Government Code Chapter 2256, The Public Funds Investment Act, to adopt, implement, and publicize an investment policy. That policy must address the following areas: (1) safety of principal and liquidity, (2) portfolio diversification, (3) allowable investments, (4) acceptable risk levels, (5) expected rates of return, (6) maximum allowable stated maturity of portfolio investments, (7) maximum average dollar-weighted maturity allowed based on the stated maturity date for the portfolio, (8) investment staff quality and capabilities, and (9) bid solicitation preferences for certificates of deposit.

The Public Funds Investment Act ("Act") requires an annual audit of investment practices. Audit procedures in this area conducted as a part of the audit of the basic financial statements disclosed that in the areas of investment practices, management reports and establishment of appropriate policies, the District adhered to the requirements of the Act. Additionally, investment practices of the District were in accordance with local policies.

The Act determines the types of investments which are allowable for the District. These include, with certain restrictions, 1) obligations of the U.S. Treasury, U.S. agencies, and the State of Texas, 2) certificates of deposit, 3) certain municipal securities, 4) securities lending program, 5) repurchase agreements, 6) bankers acceptances, 7) mutual funds, 8) investment pools, 9) guaranteed investment contracts, and 10) commercial paper.

The District's investments at August 31, 2023 are shown below.

Investment or Investment Type	Maturity		Fair Value
Lone Star	N/A	\$	47,082,401
Total Investments		\$_	47,082,401

## 3. Analysis of Specific Deposit and Investment Risks

GASB Statement No. 40 requires a determination as to whether the District was exposed to the following specific investment risks at year end and if so, the reporting of certain related disclosures:

### a. Credit Risk

Credit risk is the risk that an issuer or other counterparty to an investment will not tulfill its obligations. The ratings of securities by nationally recognized rating agencies are designed to give an indication of credit risk. At year end, the District was not significantly exposed to credit risk.

NOTES TO THE FINANCIAL STATEMENTS FOR THE YEAR ENDED AUGUST 31, 2023

### b. Custodial Credit Risk

Deposits are exposed to custodial credit risk if they are not covered by depository insurance and the deposits are uncollateralized, collateralized with securities held by the pledging financial institution, or collateralized with securities held by the pledging financial institution's trust department or agent but not in the District's name.

Investment securities are exposed to custodial credit risk if the securities are uninsured, are not registered in the name of the government, and are held by either the counterparty or the counterparty's trust department or agent but not in the District's name.

At year end, the District was not exposed to custodial credit risk.

### c. Concentration of Credit Risk

This risk is the risk of loss attributed to the magnitude of a government's investment in a single issuer. At year end, the District was not exposed to concentration of credit risk.

### d. Interest Rate Risk

This is the risk that changes in interest rates will adversely affect the fair value of an investment. At year end, the District was not exposed to interest rate risk.

## e. Foreign Currency Risk

This is the risk that exchange rates will adversely affect the fair value of an investment. At year end, the District was not exposed to foreign currency risk.

### Investment Accounting Policy

The District's general policy is to report money market investments and short-term participating interest-earning investment contracts at amortized cost and to report nonparticipating interest-earning investment contracts using a cost-based measure. However, if the fair value of an investment is significantly affected by the impairment of the credit standing of the issuer or by other factors, it is reported at fair value. All other investments are reported at fair value unless a legal contract exists which guarantees a higher value. The term "short-term" refers to investments which have a remaining term of one year or less at time of purchase. The term "nonparticipating" means that the investment's value does not vary with market interest rate changes. Nonnegotiable certificates of deposit are examples of nonparticipating interest-earning investment contracts.

## Public Funds Investment Pools

Public funds investment pools in Texas ("Pools") are established under the authority of the Interlocal Cooperation Act, Chapter 79 of the Texas Government Code, and are subject to the provisions of the Public Funds Investment Act (the "Act"), Chapter 2256 of the Texas Government Code. In addition to other provisions of the Act designed to promote liquidity and safety of principal, the Act requires Pools to: 1) have an advisory board composed of participants in the pool and other persons who do not have a business relationship with the pool and are qualified to advise the pool; 2) maintain a continuous rating of no lower than AAA or AAA-m or an equivalent rating by at least one nationally recognized rating service; and 3) maintain the market value of its underlying investment portfolio within one half of one percent of the value of its shares.

The District's investments in Pools are reported at an amount determined by the fair value per share of the pool's underlying portfolio.

NOTES TO THE FINANCIAL STATEMENTS FOR THE YEAR ENDED AUGUST 31, 2023

### Lone Star

The Lone Star Investment Pool (Lone Star) is a public funds investment pool created pursuant to the Interlocal Cooperation Act, Texas Government Code, Chapter 791, and the Public Funds Investment Act, Texas Government Code, Chapter 2256. Lone Star is administered by First Public, a subsidiary of the Texas Association of School Boards (TASB), with Standish and American Beacon Advisors managing the investment and reinvestment of Lone Star's assets. State Street Bank provides custody and valuation services to Lone Star. All of the board of trustees' eleven members are Lone Star participants by either being employees or elected officials of a participant. Lone Star has established an advisory board composed of both pool members and non-members. Lone Star is rated AAA by Standard and Poor's and operated in a manner consistent with the Investment Company Act of 1940. The District is invested in the Corporate Overnight Plus Fund of Lone Star which seeks to maintain a net asset value of one dollar. Lone Star has 3 different funds: Government Overnight, Corporate Overnight Plus maintain a net asset value of one dollar.

## D. Capital Assets

Capital and right of use asset activity for the year ended August 31, 2023, was as follows:

	Beginning Balances	Increases	Decreases	Ending Balances
Governmental activities:				
Capital assets not being depreciated/amortized:				
Land	2,365,393 \$	1,231,203 \$	- \$	3,596,596
Construction in progress		8,629,337	**	8,629,337
Total capital assets not being depreciated/amortized	2,365,393	9,860,540	-	12,225,933
Capital assets being depreciated/amortized:				
Buildings and improvements	102,370,109	426,225		102,796,334
Equipment	7,074,933	857,246	363,623	7,568,556
Right-to-use lease assets	204,775	61,640	22,791	243,624
Right-to-use subscription assets		37,643	and the same of th	37,643
Total capital assets being depreciated/amortized	109,649,817	1,382,754	386,414	110,646,157
Less accumulated depreciation/amortization for:				
Buildings and improvements	(34,074,460)	(2,545,612)		(36,620,072)
Equipment	(4,235,167)	(407,319)	(340,749)	(4,301,737)
Right-to-use lease assets	(69,986)	(67,494)	(12,939)	(124,541)
Right-to-use subscription assets	*	(3,179)	AA .	(3,179)
Total accumulated depreciation/amortization	(38,379,613)	(3,023,604)	(353,688)	(41,049,529)
Total capital assets being depr./amort., net	71,270,204	(1,640,850)	32,726	69,596,628
Governmental activities capital assets, net	73,635,597 \$	8,219,690 \$	32,726 \$	81,822,561

NOTES TO THE FINANCIAL STATEMENTS FOR THE YEAR ENDED AUGUST 31, 2023

Depreciation/amortization was charged to functions as follows:

Instruction	\$ 1,567,434
Instructional Resources and Media Services	21,633
Curriculum and Staff Development	81,228
Instructional Leadership	39,763
School Leadership	170,979
Guidance, Counseling, & Evaluation Services	162,878
Health Services	33,426
Student Transportation	106,485
Food Services	105,244
Extracurricular Activities	202,470
General Administration	107,094
Plant Maintenance and Operations	325,157
Security and Monitoring Services	37,560
Data Processing Services	61,657
Community Services	596
	\$ 3,023,604

## E. Interfund Balances and Activities

## 1. Due To and From Other Funds

Balances due to and due from other funds at August 31, 2023, consisted of the following:

Due To Fund	Due From Fund	 Amount	Purpose
General Fund	Other Governmental Funds	\$ 342,868	Short-term loans
General Fund	Nonmajor Internal Service Fund	100	Short-term loans
General Fund	General Fund	1,801	Short-term loans
	Total	\$ 344,769	

All amounts due are scheduled to be repaid within one year.

## 2. Transfers To and From Other Funds

Transfers to and from other funds for the year ended August 31, 2023, consisted of the following:

Transfers From	Transfers To	 Amount	Reason
Capital Projects Fund	Debt Service Fund	\$ 63,889	Reimburse expenditures
	Total	\$ 63,889	

## F. Long-Term Obligations

## 1. Long-Term Obligation Activity

Long-term obligations include debt and other long-term liabilities. Changes in long-term obligations for the year ended August 31, 2023, are as follows:

NOTES TO THE FINANCIAL STATEMENTS FOR THE YEAR ENDED AUGUST 31, 2023

	Beginning Balance	Increases	Decreases	Ending Balance	Amounts Due Within One Year
Governmental activities:					
General Obligation Bonds	\$ 138,245,000 \$	19,430,000 \$	2,105,000 \$	155,570,000 \$	2,770,000
Bond Premium	5,795,760	885,572	584,871	6,096,461	-
CAB Accretion	344,137	**	50,074	294,063	Teel
Lease Liability	140,239	61,640	85,904	115,975	62,332
Subscriptions Liability	Et .	38,148	5,099	33,049	12,242
Notes from Direct Borrowings					
and Direct Placements	117,900	**	21,948	95,952	22,735
Maintenance Tax Notes	925,000	40	78,000	847,000	83,000
Net Pension Liability *	2,762,054	4,821,247	552,614	7,030,687	44.
Net OPEB Liability *	7,527,389	(2,584,818)	163,920	4,778,651	200
Total governmental activities	\$ 155,857,479 \$	22,651,789 \$	3,647,430 \$	174,861,838 \$	2,950,309

<sup>\*</sup> Other long-term liabilities

The funds typically used to liquidate other long-term liabilities in the past are as follows:

Liability	Activity Type	Fund
Net Pension Liability*	Governmental	General Fund
Net OPEB Liability *	Governmental	General Fund

### Bonds

In 2014, Unlimited Tax Refunding Bonds were issued in the amount of \$8,835,000 and were used to reduce the balance on the 2007 bonds. The Bonds carry an interest rate of 0.00% to 4.00% and mature in 2030 with annual payments of approximately \$384,238 to \$1,667,700 and the balance at August 31, 2023 is \$8,345,000 with \$350,000 considered CAB bonds.

In 2015, Unlimited Tax Refunding Bonds were issued in the amount of \$7,865,000 and were used to reduce the balance on the 2005 bonds. The Bonds carry an interest rate of 2.00% to 3,50% and mature in 2025 with annual payments of approximately \$250,000 to \$1,000,000. The balance at August 31, 2023 is \$515,000.

In 2015, Unlimited Tax Refunding Bonds were issued in the amount of \$45,140,000 and were used to reduce the balance on the 2007 bonds. The Bonds carry an interest rate of 2.00% to 5.00% and mature in 2045 with annual payments of approximately \$250,000 to \$3,190,000. The balance at August 31, 2023 is \$38,360,000.

In 2016, Unlimited Tax Refunding Bonds were issued in the amount of \$8,320,000 and were used to reduce the balance on the 2007 bonds. The Bonds carry an interest rate of 2.00% to 4.50% and mature in 2034 with annual payments of approximately \$131,300 to \$2,400,000. The balance at August 31, 2023 is \$8,320,000.

In fiscal year 2022, Fixed Rate Unlimited Tax School Building Bonds, Series 2022, were issued in the amount of \$60,610,000 for the purpose of the construction and remodel of various ISD instructional and athletic facilities. The Bonds carry an interest rate of 4% and mature in 2052 with annual payments of approximately \$800,000 to \$4,525,000. The balance at August 31, 2023 is \$60,610,000.

In fiscal year 2022, Adjustable Rate Unlimited Tax School Building Bonds, Series 2022, were issued in the amount of \$19,990,000 for the purpose of the construction and remodel of various ISD instructional and athletic facilities. The Bonds carry an interest rate of 2.75% to 4.00% and mature in 2052 with annual payments of approximately \$2,525,000 to \$3,210,000. The balance at August 31, 2023 is \$19,990,000.

In 2023, Unlimited Tax School Building Bonds were issued in the amount of \$19,430,000 for the purpose of the construction and remodel of various ISD instructional and athletic facilities. The Bonds carry an interest rate of 2.00% to 4.50% and mature in 2052 with annual payments of approximately \$305,300 to \$1,420,000. The balance at August 31, 2023 is \$19,430,000.

NOTES TO THE FINANCIAL STATEMENTS FOR THE YEAR ENDED AUGUST 31, 2023

### Maintenance Tax Notes

During fiscal year 2022, Maintenance Tax Notes, Series 2022, were issued in the amount of \$925,000 for the purpose of purchasing buses. The notes carry an interest rate of 3% and mature in 2032, with annual payments of approximately \$78,000 to \$106,000. The balance at August 31, 2023 is \$847,000.

## Notes from Direct Borrowings and Direct Placements

During tiscal year 2022, the District financed three vehicles in the amount of \$117,900. The note carries an interest rate of 3.5% and matures in 2027, with annual payments of \$26,177. The vehicle serves as collateral. The balance at August 31, 2023 is \$95,952. In the event of default, the remaining balance on the note plus any accrued interest will become immediately due and payable.

## 2. Debt Service Requirements

Debt service requirements on long-term debt at August 31, 2023, are as follows:

			Government	al Activities		
				Tax Maint. Notes &		
		Bond	S	Borrowings & Direct	t Placements	
Year Ending August 31		Principal	Interest	Principal	Interest	Total
2024	\$	2,770,000 \$	6,256,464 \$	105,735 \$	29,868 \$	9,162,067
2025		2,405,000	6,183,863	108,551	26,463	8,723,877
2026		3,030,000	6,326,537	112,396	22,966	9,491,899
2027		3,145,000	6,195,688	116,270	19,346	9,476,304
2028		3,280,000	6,059,562	94,000	15,600	9,449,162
2029-2033		18,740,000	27,956,842	406,000	32,136	47,134,978
2034-2038		23,035,000	23,665,488		4	46,700,488
2039-2043		28,820,000	17,881,675	44)	<b>→</b>	46,701,675
2044-2048		35,820,000	10,886,025	**	**	46,706,025
2049-2053		34,525,000	2,830.900	**	lew .	37,355,900
Totals	\$_	155,570,000 \$	114,243,044 \$	942,952 \$	146,379 \$	270,902,375

## 3. Advance Refunding of Debt

GASB Statement No. 7, "Advance Refundings Resulting in Defeasance of Debt," provides that refunded debt and assets placed in escrow for the payment of related debt service be excluded from the financial statements. As of August 31, 2023, outstanding balances of bond issues that have been refunded and defeased in-substance by placing existing assets and the proceeds of new bonds in an irrevocable trust to provide for all future debt service payments are as follows.

Bond Issue	Amount
2005	\$ 8,080,000
2007	7,415,000
2007	8,575,000
2011	310,000
Total	\$ 24,380,000

The 2005 Series defeased amounts are scheduled to mature in 2025, both 2007 Series defeased amounts are scheduled to mature in 2034, and the 2011 Series defeased amounts are scheduled to mature in 2024.

NOTES TO THE FINANCIAL STATEMENTS FOR THE YEAR ENDED AUGUST 31, 2023

## G. Leases and Subscription-based Information Technology Arrangements

### LEASES

Lease activity for the year ended August 31, 2023, was as follows:

The District previously entered into a forty-eight month leasing arrangement for copier/printer/scanner equipment which was revalued to a forty-four month leasing arrangement at September 1, 2021 under GASB 87, totaling \$109,598, payable in monthly installments of \$2,633 at an interest rate of 3 percent. There are no variable payments not included in the measurement of the leases. The balance at August 31, 2023 is \$44,729.

The District previously entered into a forty-eight month leasing arrangement for copier/printer/scanner equipment which was revalued to a thirty-two month leasing arrangement at September 1, 2021 under GASB 87, totaling \$70,256, payable in monthly installments of \$2,221 at an interest rate of 3 percent. There are no variable payments not included in the measurement of the leases. The balance at August 31, 2023 is \$19,738.

The District previously entered into a forty-eight month leasing arrangement for copier/printer/scanner equipment which was revalued to a sixteen month leasing arrangement at September 1, 2021 under GASB 87, totaling \$3,409, payable in monthly installments of \$218 at an interest rate of 3 percent. There are no variable payments not included in the measurement of the leases. The balance at August 31, 2023 is \$0.

The District previously entered into a forty-eight month leasing arrangement for copier/printer/scanner equipment which was revalued to a twenty-four month leasing arrangement at September 1, 2021 under GASB 87, totaling \$18,606, payable in monthly installments of \$800 at an interest rate of 3 percent. There are no variable payments not included in the measurement of the leases. The balance at August 31, 2023 is \$0.

The District previously entered into a forty-eight month leasing arrangement for copier/printer/scanner equipment which was revalued to a twenty-five month leasing arrangement at September 1, 2021 under GASB 87, totaling \$6,941, payable in monthly installments of \$287 at an interest rate of 3 percent. There are no variable payments not included in the measurement of the leases. The balance at August 31, 2023 is \$286.

The District entered into a sixty month leasing arrangement for copier/printer/scanner equipment totaling \$11,404, payable in monthly installments of \$213 at an interest rate of 4.5 percent. There are no variable payments not included in the measurement of the leases. The balance at August 31, 2023 is \$10,025.

The District entered into a sixty month leasing arrangement for copier/printer/scanner equipment totaling \$43,112, payable in monthly installments of \$779 at an interest rate of 3.25 percent. There are no variable payments not included in the measurement of the leases. The balance at August 31, 2023 is \$35,044.

The District entered into a sixty month leasing arrangement for copier/printer/scanner equipment totaling \$7,124, payable in monthly installments of \$133 at an interest rate of 4.5 percent. There are no variable payments not included in the measurement of the leases. The balance at August 31, 2023 is \$6,153.

Future lease payment maturity schedule is as follows:

Year ended August 31,	Principal	Interest	Total
2024	\$ 62,332	\$ 3,046 \$	65,378
2025	33,097	1,474	34,571
2026	12,716	786	13,502
2027	6,620	316	6,936
2028	1,210	10	1,220
	\$ 115,975	\$ 5,632 \$	121,607

NOTES TO THE FINANCIAL STATEMENTS FOR THE YEAR ENDED AUGUST 31, 2023

### SUBSCRIPTION-BASED INFORMATION TECHNOLOGY ARRANGEMENTS

The District previously entered into a twenty-four month subscription arrangement for website hosting services which was revalued to a twenty-one month subscription arrangement at September 1, 2022 under GASB 96. The present value of the agreement at September 1, 2022 was determined to be \$15,505, payable in monthly installments of \$708 at an interest rate of 4.2 percent. There are no applicable variable payments or commitments before commencement of term associated with the arrangement. As of August 31, 2023, the District has reported a right of use subscription asset in the amount of \$15,000, less accumulated amortization of \$750, and a remaining right of use subscription liability of \$13,585.

The District entered into a sixty month subscription arrangement for bodycam licensing and storage during the current fiscal year. The present value of the agreement at October 1, 2022, was determined to be \$22,643, payable in monthly installments of \$377 at an interest rate of 4.2 percent. There are no applicable variable payments or commitments before commencement of term associated with the arrangement. As of August 31, 2023, the District has reported a right of use subscription asset in the amount of \$22,643, less accumulated amortization of \$2,429, and a remaining right of use subscription liability of \$19,464.

Future subscription payment maturity schedule is as follows:

Year ended August 31,	Principal	Interest	Total
2024	\$ 12,242 \$	1,464 \$	13,706
2025	10,978	870	11,848
2026	4,020	509	4,529
2027	4,225	303	4,528
2028	1,584	16	1,600
	\$ 33,049 \$	2,334 \$	35,383

### H. Risk Management

The District is exposed to various risks of loss related to torts, theft, damage or destruction of assets, errors and omissions, injuries to employees, and natural disasters. During fiscal year 2023, the District purchased commercial insurance to cover general liabilities. There were no significant reductions in coverage in the past fiscal year and there were no settlements exceeding insurance coverage for each of the past three fiscal years.

### Pension Plan

### Plan Description

The District participates in a cost-sharing multiple-employer defined benefit pension that has a special funding situation. The plan is administered by the Teacher Retirement System of Texas (TRS). It is a defined benefit pension plan established and administered in accordance with the Texas Constitution, Article XVI, Section 67, and Texas Government Code, Title 8, Subtitle C. The pension trust fund is a qualified pension trust under section 401(a) of the Internal Revenue Code. The Texas Legislature establishes benefits and contribution rates within the guidelines of the Texas Constitution. The pension's Board of Trustees does not have the authority to establish or amend benefit terms.

All employees of public, state-supported educational institutions in Texas who are employed for one-half or more of the standard workload and who are not exempted from membership under Texas Government Code, Title 8, Section 822.002 are covered by the system.

NOTES TO THE FINANCIAL STATEMENTS FOR THE YEAR ENDED AUGUST 31, 2023

### 2. Pension Plan Fiduciary Net Position

Detail information about the Teacher Retirement System's fiduciary net position is available in a separately issued Annual Comprehensive Financial Report (ACFR) that includes financial statements and required supplementary information. That report may be obtained on the Internet at https://www.trs.texas.gov/Pages/about%20publications.aspx; by writing to TRS at 1000 Red River Street, Austin, TX, 78701-2698, or by calling (512) 542-6592.

## 3. Benefits Provided

TRS provides service and disability retirement, as well as death and survivor benefits, to eligible employees (and their beneficiaries) of public and higher education in Texas. The pension formula is calculated using 2.3 percent (multiplier) times the average of the five highest annual creditable salaries times years of credited service to arrive at the annual standard annuity except for members who are grandfathered, the three highest annual salaries are used. The normal service retirement is at age 65 with 5 years of credited service or when the sum of the member's age and years of credited service equals 80 or more years. Early retirement is at age 55 with 5 years of service credit or earlier than 55 with 30 years of service credit. There are additional provisions for early retirement if the sum of the member's age and years of service credit total at least 80, but the member is less than age 60 or 62 depending on date of employment, or if the member was grandfathered in under a previous rule. There are no automatic post-employment benefit changes; including automatic COLAs. Ad hoc post-employment benefit changes, including ad hoc COLAs can be granted by the Texas Legislature as noted in the Plan description in (1) above.

Texas Government Code section 821.006 prohibits benefit improvements, if, as a result of the particular action, the time required to amortize TRS unfunded actuarial liabilities would be increased to a period that exceeds 31 years, or, if the amortization period already exceeds 31 years, the period would be increased by such action. Actuarial implications of the funding provided in the manner are determined by the System's actuary.

### 4. Contributions

Contribution requirements are established or amended pursuant to Article 16, Section 67 of the Texas Constitution which requires the Texas legislature to establish a member contribution rate of not less than 6 percent of the member's annual compensation and a state contribution rate of not less than 6 percent and not more than 10 percent of the aggregate annual compensation paid to members of the System during the fiscal year.

Employee contribution rates are set in state statute, Texas Government Code 825.402. The TRS Pension Reform Bill (Senate Bill 12) of the 86th Texas Legislature amended Texas Government Code 825.402 for member contributions and increased employee and employer contribution rates for fiscal years 2020 thru 2025.

9	Contribution Rates	
	2022	2023
Member	8.0%	8.0%
Non-Employer Contributing Entity (State)	7.75%	8.0%
Employers	7.75%	8.0%
District's 2023 Employer Contributions	\$	691,279
District's 2023 Member Contributions	\$	1,605,991
2022 NECE On-Behalf Contributions (State)	\$	1,172,605

Contributors to the plan include members, employers and the State of Texas as the only non-employer contributing entity. The State is the employer for senior colleges, medical schools and state agencies including TRS. In each respective role, the State contributes to the plan in accordance with state statutes and the General Appropriations Act (GAA).

NOTES TO THE FINANCIAL STATEMENTS FOR THE YEAR ENDED AUGUST 31, 2023

As the non-employer contributing entity for public education and junior colleges, the State of Texas contributes to the retirement system an amount equal to the current employer contribution rate times the aggregate annual compensation of all participating members of the pension trust fund during that fiscal year reduced by the amounts described below which are paid by the employers. Employers (public school, junior college, other entities or the State of Texas as the employer for senior universities and medical schools) are required to pay the employer contribution rate in the following instances:

- On the portion of the member's salary that exceeds the statutory minimum for members entitled to the statutory minimum under Section 21.402 of the Texas Education Code.
- During a new member's first 90 days of employment.
- When any or all of an employee's salary is paid by federal funding sources, a privately sponsored source, from non-educational and general, or local funds.
- When the employing district is a public junior college or junior college district, the employer shall contribute
  to the retirement system an amount equal to 50 percent of the state contribution rate for certain instructional or
  administrative employees; and 100 percent of the state contribution rate for all other employees.

In addition to the employer contributions listed above, there is an additional surcharge an employer is subject to.

- All public schools, charter schools, and regional educational service centers must contribute 1.6 percent
  of the member's salary beginning in fiscal year 2021, gradually increasing to 2 percent in fiscal year 2025.
- When employing a retiree of the Teacher Retirement System, the employer shall pay both the member contribution and the state contribution as an employment after retirement surcharge.

### 5. Actuarial Assumptions

The total pension liability in the August 31, 2021 actuarial valuation was determined using the following actuarial assumptions:

Valuation Date August 31, 2021 rolled forward to

August 31, 2022

Actuarial Cost Method Individual Entry Age Normal

Asset Valuation Method Fair Value
Single Discount Rate 7.00%
Long-term expected Investment Rate of Return
Municipal Bond Rate as of August 2022 3.91% \*
Last year ending August 31 in Projection Period Inflation 2.30%

Salary Increases including inflation 2.95% to 8.95%

Ad hoc post-employment benefit changes None

The actuarial methods and assumptions used in the determination of the total pension liability are the same assumptions used in the actuarial valuation as of August 31, 2021. For a full description of these assumptions, please see the actuarial valuation report dated November 12, 2021.

### 6. Discount Rate

A single discount rate of 7.00 percent was used to measure the total pension liability. The single discount rate was based on the expected rate of return on plan investments of 7.00 percent. The projection of cash flows used to determine this single discount rate assumed that contributions from active members, employers and the

<sup>\*</sup> The source for the rate is the Fixed Income Market Data/Yield Curve/Data Municipal bonds with 20 years to maturity that include only federally tax-exempt municipal bonds as reported in Fidelity Index's "20-Year Municipal GO AA Index"

NOTES TO THE FINANCIAL STATEMENTS FOR THE YEAR ENDED AUGUST 31, 2023

non-employer contributing entity will be made at the rates set by the legislature during the 2019 session. It is assumed that future employer and state contributions will be 8.50 percent of payroll in fiscal year 2020 gradually increasing to 9.55 percent of payroll over the next several years. This includes all employer and state contributions for active and rehired retirees.

Based on those assumptions, the pension plan's fiduciary net position was projected to be available to make all future benefit payments of current plan members. Therefore, the long-term expected rate of return on pension plan investments was applied to all periods of projected benefit payments to determine the total pension liability.

The long-term expected rate of return on pension plan investments is 7.00 percent. The long-term expected rate of return on plan investments was determined using a building-block method in which best-estimate ranges of expected future real rates of return (expected returns, net of pension plan investment expense and inflation) are developed for each major asset class. These ranges are combined to produce the long-term expected rate of return by weighting the expected future real rates of return by the target asset allocation percentage and by adding expected inflation. Best estimates of geometric real rates of return for each major asset class included in the System's target asset allocation as of August 31, 2022 are summarized below:

Asset Class *	Target Allocation **	Long-Term Expected Arithmetic Real Rate of Return ***	Expected Contribution to Long-Term Portfolio Returns
Global Equity			
USA	18.0%	4.6%	1.12%
Non-U.S. Developed	13.0%	4.9%	0.90%
Emerging Markets	9.0%	5.4%	0.75%
Private Equity	14.0%	7.7%	1.55%
Stable Value			
Government Bonds	16.0%	1.0%	0.22%
Absolute Return	0.0%	3.7%	0.00%
Stable Value Hedge Funds	5.0%	3.4%	0.18%
Real Return			
Real Estate	15.0%	4.1%	0.94%
Energy, Natural Resources and Infrastructure	6.0%	5.1%	0.37%
Commodities	0.0%	3.6%	0.00%
Risk Parity	8.0%	4.6%	0.43%
Asset Allocation Leverage			
Cash	2.0%	3.0%	0.01%
Asset Allocation Leverage	(6.0%)	3.6%	(0.05)%
Inflation Expectation			2.70%
Volatility Drag ****			(0.91)%
Expected Return	100.0%		8.19%

Absolute Return includes Credit Sensitive Investments.

<sup>\*\*</sup> Target allocations are based on the FY2022 policy model.

<sup>\*\*\*</sup> Capital Market Assumptions come from Aon Hewitt (as of 08/31/2022)

<sup>\*\*\*\*</sup> The volatility drag results from the conversion between arithmetic and geometric mean returns.

NOTES TO THE FINANCIAL STATEMENTS FOR THE YEAR ENDED AUGUST 31, 2023

## 7. Discount Rate Sensitivity Analysis

The following table presents the Net Pension Liability of the plan using a discount rate of 7.00 percent, and what the net position liability would be if it were calculated using a discount rate that is one percentage point lower (6.00%) or one percentage point higher (8.00%) than the current rate.

	1%				1%
	Decrease in		Discount	1	ncrease in
1	Discount Rate	1	Rate	Di	scount Rate
	(6.00%)		(7.00%)		(8.00%)
S	10.937.083	\$	7.030.687	\$	3.864.369

District's proportionate share of the net pension liability:

 Pension Liabilities, Pension Expense, and Deferred Outflows of Resources and Deferred Inflows of Resources Related to Pensions

At August 31, 2023, the District reported a liability of \$7,030,687 for its proportionate share of the TRS net pension liability. This liability reflects a reduction for State pension support provided to the District. The amount recognized by the District as its proportionate share of the net pension liability, the related State support, and the total portion of the net pension liability that was associated with the District were as follows:

District's proportionate share of the collective net pension liability \$ 7,030,687

State's proportionate share that is associated with District 14,918,590

Total \$\_\_21,949,277

The net pension liability was measured as of August 31, 2021 and rolled forward to August 31, 2022 and the total pension liability used to calculate the net pension liability was determined by an actuarial valuation as of that date. The District's proportion of the net pension liability was based on the District's contributions to the pension plan relative to the contributions of all employers to the plan for the period. September 1, 2021 thru August 31, 2022.

At August 31, 2022 the employer's proportion of the collective net pension liability was 0.0118426668 percent which was an increase (decrease) of 0.0009968179 percent from its proportion measured as of August 31, 2021.

9. Changes Since the Prior Actuarial Valuation

There were no changes in assumptions since the prior measurement date.

For the year ended August 31, 2023, the District recognized pension expense of \$2,361,982 and revenue of \$1,426,048 for support provided by the State.

At August 31, 2023, the District reported its proportionate share of the TRS deferred outflows of resources and deferred inflows of resources related to pensions from the following sources:

NOTES TO THE FINANCIAL STATEMENTS FOR THE YEAR ENDED AUGUST 31, 2023

	Deferred Outflows of Resources	Deferred Inflows of Resources
Differences between Expected and Actual Actuarial Experience	\$ 101,944 \$	153,282
Changes in Actuarial Assumptions	1,310,046	326,500
Difference Between Projected and Actual Investment Earnings	694,609	
Changes in Proportion and Difference between District's Contributions and the Proportionate Share of Contributions	808,625	510,386
Contributions paid to TRS subsequent to the measurement date of the Net Pension Liability	691,279	
Total	\$ 3,606,503 \$	990,168

The net amounts of the District's balances of deferred outflows and inflows of resources related to pensions will be recognized in pension expense as follows:

Year ended August 31,	Pension Expens	e Amount
2024	\$	540,545
2025	\$	255,046
2026	\$	53,568
2027	\$	896,776
2028	\$	179,122
Thereafter	\$	(1)

### J. Defined Other Post-Employment Benefit Plans

### 1. Plan Description

The District participates in the Texas Public School Retired Employees Group Insurance Program (TRS-Care). It is a multiple-employer, cost-sharing defined Other Post-Employment Benefit (OPEB) plan with a special funding situation. The TRS-Care program was established in 1986 by the Texas Legislature.

The TRS Board of Trustees administers the TRS-Care program and the related fund in accordance with Texas Insurance Code Chapter 1575. The Board of Trustees is granted the authority to establish basic and optional group insurance coverage for participants as well as to amend benefit terms as needed under Chapter 1575.052. The Board may adopt rules, plans, procedures, and orders reasonably necessary to administer the program, including minimum benefits and financing standards.

## 2. OPEB Plan Fiduciary Net Position

Detail information about the TRS-Care's fiduciary net position is available in the separately issued TRS Annual Comprehensive Financial Report that includes financial statements and required supplementary information. That report may be obtained on the Internet at https://www.trs.texas.gov/Pages/about\_publications.aspx; by writing to TRS at 1000 Red River Street, Austin, TX 78701-2698; or by calling (512) 542-6592.

## 3. Benefits Provided

TRS-Care provides health insurance coverage to retirees from public and charter schools, regional education service centers and other educational districts who are members of the TRS pension plan. Optional dependent coverage is available for an additional fee.

NOTES TO THE FINANCIAL STATEMENTS FOR THE YEAR ENDED AUGUST 31, 2023

Eligible non-Medicare retirees and their dependents may enroll in TRS-Care Standard, a high-deductible health plan. Eligible Medicare retirees and their dependents may enroll in the TRS-Care Medicare Advantage medical plan and the TRS-Care Medicare Rx prescription drug plan. To qualify for TRS-Care coverage, a retiree must have at least 10 years of service credit in the TRS pension system. There are no automatic post-employment benefit changes; including automatic COLAs.

The premium rates for retirees are reflected in the following table.

TRS-Care Mor	thly Premiur	m Rates			
	M	edicare	Non-Medicare		
Retiree or Surviving Spouse	\$	135	\$	200	
Retiree and Spouse	1	529		689	
Retiree or Surviving Spouse and Children		468		408	
Retiree and Family		1,020		999	

#### 4. Contributions

Contribution rates for the TRS-Care plan are established in State Statute by the Texas Legislature, and there is no continuing obligation to provide benefits beyond each fiscal year. The TRS-Care plan is currently funded on a pay-as-you-go basis and is subject to change based on available funding. Funding for TRS-Care is provided by retiree premium contributions and contributions from the state, active employees, and participating employers are based on active employee compensation. The TRS board does not have the authority to set or amend contribution rates.

Section 1575.202 of the Texas Insurance Code establishes the State's contribution rate which is 1.25 percent of the employee's salary. Section 1575.203 establishes the active employee's rate which is 0.65 percent of Salary. Section 1575.204 establishes a public school contribution rate of not less than 0.25 percent or not more than 0.75 percent of the salary of each active employee of the employer. The actual public school contribution rate is prescribed by the Legislature in the General Appropriations Act. The following table shows contributions to the TRS-Care plan by type of contributor.

2022	2023
0.65%	0.65%
1.25%	1.25%
0.75%	0.75%
1.25%	1.25%
	0.65% 1.25% 0.75%

District's 2023 Employer Contributions	\$ 193,249
District's 2023 Member Contributions	\$ 130,488
2022 NECE On-Behalf Contributions (state)	\$ 199,957

All employers whose employees are covered by the TRS pension plan are also required to pay a surcharge of \$535 per month when employing a retiree of TRS.

NOTES TO THE FINANCIAL STATEMENTS FOR THE YEAR ENDED AUGUST 31, 2023

TRS-Care received supplemental appropriations from the State of Texas as the Non-Employer Contributing Entity in the amount of \$230.8 million in fiscal year 2020 to maintain premiums and benefit levels in the 2020-2021 biennium.

### Actuarial Assumptions

The actuarial valuation was performed as of August 31, 2021. Update procedures were used to roll forward the Total OPEB Liability to August 31, 2022. The actuarial valuation was determined using the following actuarial assumptions:

The actuarial valuation of the OPEB plan offered through TRS-Care is similar to the actuarial valuation performed for the pension plan, except that the OPEB valuation is more complex. All of the demographic assumptions, including rates of retirement, termination, and disability, and most of the economic assumptions, including general inflation and salary increases, used in the OPEB valuation were identical to those used in the respective TRS pension valuation. The demographic assumptions were developed in the experience study performed for TRS for the period ending August 31, 2017.

Rates of Mortality General Inflation
Rates of Retirement Wage Inflation

Rates of Termination Expected Payroll Growth

Rates of Disability

The active mortality rates were based on 90 percent of the RP-2014 Employee Mortality Tables for males and females. The post-retirement mortality rates for healthy lives were based on the 2018 TRS of Texas Healthy Pensioner Mortality Tables. The rates were projected on a fully generational basis using the ultimate improvement rates from mortality projection scale MP-2018.

Additional Actuarial Methods and Assumptions:

Valuation Date	August 31, 2021 rolled forward to August 31, 2022
Actuarial Cost Method	Individual Entry-Age Normal
Inflation	2.30%
Single Discount Rate	3.91% as of August 31, 2022
Aging Factors	Based on plan specific experience
Expenses	Third-party administrative expenses related to the delivery of health care benefits are included in the the age-adjusted claims costs.
Projected Salary Increases	3.05% to 9.05%, including inflation
Election Rates	Normal Retirement - 65% participation rate prior to age 65 and 40% participation rate after age 65.  Pre-65 retirees - 25% are assumed to discontinue coverage at age 65.
Ad hoc post-employment benefit changes	None

The initial medical trend rates were 8.50 percent for Medicare retirees and 7.10 percent for non-Medicare retirees. There was an initial prescription drug trend rate of 8.50 percent for all retirees. The initial trend rates decrease to an an ultimate trend rate of 4.25 percent over a period of 12 years.

## 6. Discount Rate

A single discount rate of 3.91 percent was used to measure the Total OPEB Liability. This was an increase of 1.96 percent in the discount rate since the previous year. Since the plan is a pay-as-you-go plan, the single discount rate is equal to the prevailing municipal bond rate. The projection of cash flows used to determine the discount rate assumed that contributions from active members and those of the contributing employers and the

NOTES TO THE FINANCIAL STATEMENTS FOR THE YEAR ENDED AUGUST 31, 2023

non-employer contributing entity are made at the statutorily required rates. Based on those assumptions, the OPEB plan's fiduciary net position was projected to not be able to make all future benefit payments of current plan members. Therefore, the municipal bond rate was used for the long-term rate of return and was applied to all periods of projected benefit payments to determine the total OPEB liability.

The source of the municipal bond rate is the Fidelity "20-year Municipal GO AA Index" as of August 31, 2022 using the Fixed Income Market Data/Yield Curve/ Data Municipal bonds with 20 years to maturity that include only federally tax-exempt municipal bonds.

## 7. Discount Rate Sensitivity Analysis

The following schedule shows the impact of the Net OPEB Liability if the discount rate used was 1 percentage point lower than and 1 percentage point higher than the discount rate that was used (3.91%) in measuring the Net OPEB Liability.

District's proportionate share of the Net OPEB Liability:

1% Decrease in		rrent Single	1% Increase in			
Discount Rate		scount Rate	Discount Rate			
(2.91%)		(3.91%)	(4.91%)			
\$	5,634,409	\$ 4,778,651	\$	4,085,378		

 OPEB Liabilities, OPEB Expense, and Deferred Outflows of Resources and Deferred Inflows of Resources Related to OPEBs

At August 31, 2023, the District reported a liability of \$4,778,651 for its proportionate share of the TRS Net OPEB liability. This liability reflects a reduction for State OPEB support provided to the District. The amount recognized by the District as its proportionate share of the net OPEB liability, the related State support, and the total portion of the Net OPEB Liability that was associated with the District were as follows:

District's proportionate share of the collective net OPEB liability \$ 4,778,651
State's proportionate share that is associated with the District 5,829,204

Total \$\_\_10,607,855

The Net OPEB liability was measured as of August 31, 2021 and rolled forward to August 31, 2022 and the Total OPEB Liability used to calculate the Net OPEB Liability was determined by an actuarial valuation as of that date. The District's proportion of the Net OPEB Liability was based on the District's contributions to OPEB relative to the contributions of all employers to the plan for the period September 1, 2021 thru August 31, 2022.

At August 31, 2022, the District's proportion of the collective net OPEB liability was 0.0199576101 percent, which was an increase of 0.0004436945 percent from its proportion measured at August 31, 2021.

The following schedule shows the impact of the Net OPEB Liability if a healthcare trend rate that is 1 percent less than and 1 percent greater than the health trend rates assumed.

District's proportionate share of Net OPEB Liability:

1% Decrease in Healthcare Trend Rate \$ 3,937,630			1% Increase in Healthcare Trend Rate		
		\$ 4,778,651	\$	5,868,927	

## 9. Changes Since the Prior Actuarial Valuation

The following were changes to the actuarial assumptions or other inputs that affected measurement of the Total OPEB liability (TOL) since the prior measurement period:

NOTES TO THE FINANCIAL STATEMENTS FOR THE YEAR ENDED AUGUST 31, 2023

The discount rate was changed from 1.95 percent as of August 31, 2021 to 3.91 percent as of August 31, 2022. This
change decreased the Total OPEB Liability.

Changes of Benefit Terms Since the Prior Measurement Date - There were no changes in benefit terms since the prior measurement date.

The amount of OPEB expense recognized by the District in the reporting period was \$(1,180,938).

At August 31, 2023, the District reported its proportionate share of the TRS' deferred outflows of resources and deferred inflows of resources related to other post-employment benefits from the following sources:

	O	Deferred Outflows f Resources	Deferred Inflows of Resources
Differences between expected and actual economic experience	\$	265,676	\$ 3,981,045
Changes in actuarial assumptions		727,883	3,319,923
Difference between projected and actual investment earnings		14,234	<u>ja</u>
Changes in proportion and difference between the District's contributions and the proportionate share of contributions		1,807,583	434,655
Contributions paid to TRS subsequent to the measurement date		193,249	
Total	\$	3,008,625	7,735,623

The net amounts of the District's balances of deferred outflows and inflows of resources related to OPEB will be recognized in OPEB expense as follows:

Year ended August 31:	OPEB Expense Amount					
2024	\$	(898,103)				
2025	\$	(898,053)				
2026	\$	(695,407)				
2027	\$	(421,057)				
2028	\$	(743,000)				
Thereafter	\$	(1,264,626)				

For the year ended August 31, 2023, the District recognized OPEB expense of \$(1,180,938) and revenue of \$(827,211) for support provided by the State.

## 10. Medicare Part D Subsidies

The Medicare Prescription Drug, Improvement, and Modernization Act of 2003, which was effective January 1, 2006, established prescription drug coverage for Medicare beneficiaries known as Medicare Part D. One of the provisions of Medicare Part D allows for the Texas Public School Retired Employee Group Insurance Program (TRS-Care) to receive retiree drug subsidy payments from the federal government to offset certain prescription drug expenditures for eligible TRS-Care participants. For the fiscal years ended August 31, 2023, 2022, and 2021, the subsidy payments received by TRS-Care on behalf of the District were \$109,431, \$78,502, and \$79,144.

NOTES TO THE FINANCIAL STATEMENTS FOR THE YEAR ENDED AUGUST 31, 2023

During the year ended August 31, 2023, employees of the District were covered by a health insurance plan (the Plan). The District paid premiums of \$284 per month per employee to the Plan. Employees, at their option, authorized payroll withholdings to pay premiums for dependents. All premiums were paid to a third party administrator, acting on behalf of the licensed insurer. The Plan was authorized by Article 3.51-2, Texas Insurance Code and was documented by contractual agreement.

The contract between the District and the third party administrator is renewable September 1, 2023, and terms of coverage and premium costs are included in the contractual provisions.

Latest financial statements for the TRS Active Care are available for the year ended December 31, 2022, have been filed with the Texas State Board of Insurance, Austin, Texas, and are public records.

### L. Commitments and Contingencies

## 1. Contingencies

The District participates in grant programs which are governed by various rules and regulations of the grantor agencies. Costs charged to the respective grant programs are subject to audit and adjustment by the grantor agencies; therefore, to the extent that the District has not complied with the rules and regulations governing the grants, refunds of any money received may be required and the collectibility of any related receivable may be impaired. In the opinion of the District, there are no significant contingent liabilities relating to compliance with the rules and regulations governing the respective grants; therefore, no provision has been recorded in the accompanying basic financial statements for such contingencies.

### 2. Litigation

No reportable litigation was pending against the District at August 31, 2023.

## Commitments

During fiscal year 2022, the District's voters approved \$103,000,000 in bonds for the construction and renovation of various school instructional and athletic facilities. All bonds have been issued as of August 31, 2023. The District anticipates substantially completing the athletic facilities in fiscal year 2024 and the instructional facilities in fiscal year 2025.

### M. Accumulated Vacation and Personal Leave benefits

At August 31, 2023, the District had no liability for accrued sick leave or vacation leave. District employees accumulate personal leave at the rate of 5 days per year with no accumulation limit. The District has non vested sick and personal leave benefits at August 31, 2023 which are not recorded on the financial statements in the amount of \$1,526,895. These benefits are recorded as expenditures as used.

NOTES TO THE FINANCIAL STATEMENTS FOR THE YEAR ENDED AUGUST 31, 2023

## N. Self-Funded Workman's Compensation Insurance

During the year ended August 31, 2023, the District was a member of a worker's compensation self-insurance joint fund plan (the Plan). All premiums were paid to a third party administrator acting on behalf of the Plan. The Plan was authorized pursuant to Texas Revised Civil Statues Annotated Art. 8309h and Texas Government Code Ch. 791 (the Interlocal Cooperation Act), which was documented by contractual agreement. The proportionate contributions of all members were combined into the Plan. Each member agreed to make its proportionate contribution available to all other members for the payment of worker's compensation benefits and the administration of the Plan. A member's proportionate contributions may be used for the payment of benefits and the administration of claims of that member's employees or another member's employees. Excess worker's compensation insurance is carried by Safety National Casualty Corporation. The specific retention is \$225,000, aggregate limit \$5,000,000. Liabilities are reported when it is probable that a loss has been incurred and the amount of that loss can be reasonably estimated. This liability of \$156,158 is reflected in the General Fund.

Statement of Change in Liability	2023	2022		
Unpaid claims at September 1	\$ 139,826 \$	137,183		
Claims and adjustments during the year	73,220	43,119		
Payments of claims during the year	(56,888)	(40,476)		
Total unpaid claims at August 31	\$ 156,158 \$	139,826		

Required Supplementary Information	
Required supplementary information includes financial information and disclosures required by the Governmental Accounting Standards Board but not considered a part of the basic financial statements.	
Required supplementary information includes financial information and disclosures required by the Governmental Accounting Standards Board but not considered a part of the basic financial statements.	
Required supplementary information includes financial information and disclosures required by the Governmental Accounting Standards Board but not considered a part of the basic financial statements.	
Required supplementary information includes financial information and disclosures required by the Governmental Accounting Standards Board but not considered a part of the basic financial statements.	
Required supplementary information includes financial information and disclosures required by the Governmental Accounting Standards Board but not considered a part of the basic financial statements.	
Required supplementary information includes financial information and disclosures required by the Governmental Accounting Standards Board but not considered a part of the basic financial statements.	
Required supplementary information includes financial information and disclosures required by the Governmental Accounting Standards Board but not considered a part of the basic financial statements.	
Required supplementary information includes financial information and disclosures required by the Governmental Accounting Standards Board but not considered a part of the basic financial statements.	
Required supplementary information includes financial information and disclosures required by the Governmental Accounting Standards Board but not considered a part of the basic financial statements.	
Required supplementary information includes financial information and disclosures required by the Governmental Accounting Standards Board but not considered a part of the basic financial statements.	
Required supplementary information includes financial information and disclosures required by the Governmental Accounting Standards Board but not considered a part of the basic financial statements.	

GENERAL FUND BUDGETARY COMPARISON SCHEDULE FOR THE YEAR ENDED AUGUST 31, 2023

Data			1.1		2		3		ariance with inal Budget
Control			Budgete	d A	Amounts			- 1	Positive
Codes		-	Original		Final		Actual		(Negative)
	REVENUES:	-				-		07	,,,,,,,,,,,,,,,,,,,,,,,,,,,,,,,,,,,,,,,
5700	Local and Intermediate Sources	\$	15,396,400	\$	16,133,139	\$	15,968,317	\$	(164,822)
5800	State Program Revenues		11,837,500		12,739,500	1	13,054,479		314,979
5900	Federal Program Revenues		300,000		300,000		278,735		(21, 265)
5020	Total Revenues	-	27,533,900		29,172,639		29,301,531	١Ę	128,892
	EXPENDITURES:								
	Current:								
	Instruction and Instructional Related Services:								
0011	Instruction		15,568,090		16,773,090		16,781,886		(8,796)
0012	Instructional Resources and Media Services		268,150		243,000		238,614		4,386
0013	Curriculum and Staff Development		683,175		622,175		613,285		8,890
	Total Instruction and Instr. Related Services	-	16,519,415		17,638,265	-	17,633,785	-	4,480
	Instructional and School Leadership:								
0021	Instructional Leadership		423,900		438,900		436,974		1,926
0023	School Leadership		627,410		832,410	1	823,106	_	9,304
	Total Instructional and School Leadership	-	1,051,310		1,271,310	-	1,260,080	_	11,230
	Support Services - Student (Pupil):								
0031	Guidance, Counseling and Evaluation Services		1,212,575		1,336,575		1,334,077		2,498
0033	Health Services		350,260		370,260		369,165		1,095
0034	Student (Pupil) Transportation		1,179,305		1,502,305		1,490,898		11,407
0035	Food Services		4,000		16,000		13,662		2,338
0036	Cocurricular/Extracurricular Activities		1,334,700		1,452,700	_	1,451,082	_	1,618
	Total Support Services - Student (Pupil)	-	4,080,840		4,677,840	-	4,658,884	-	18,956
	Administrative Support Services:								
0041	General Administration		1,072,850		1,178,850		1,169,283		9,567
	Total Administrative Support Services	-	1,072,850		1,178,850	-	1,169,283	-	9,567
	Support Services - Nonstudent Based:								
0051	Plant Maintenance and Operations		3,311,885		3,746,885		3,619,868		127,017
0052	Security and Monitoring Services		301,600		411,600		403,021		8,579
0053	Data Processing Services		640,250		736,900		690,631		46,269
	Total Support Services - Nonstudent Based	-	4,253,735		4,895,385	5-	4,713,520	-	181,865
	Ancillary Services:								
0061	Community Services	_	750		1,250		621		629
	Total Ancillary Services	-	750		1,250	-	621	-	629
	Debt Service:								
0071	Principal on Long-Term Debt		102,000		102,000		174,324		(72,324)
0072	Interest on Long-Term Debt		35,000	1	39,500		41,846		(2,346)
	Total Debt Service	-	213,000		217,500	-	216,170		1,330
	Capital Outlay:								
0081	Capital Outlay		<u> </u>		350,000		197,300	-	152,700
	Total Capital Outlay	_	**·		350,000	_	197,300	-	152,700

Page 2 of 2

GENERAL FUND BUDGETARY COMPARISON SCHEDULE FOR THE YEAR ENDED AUGUST 31, 2023

Data		1.4	2	3	Variance with Final Budget
Control		Budgete	d Amounts		Positive
Codes		Original	Final	Actual	(Negative)
	Intergovernmental Charges:				
0095	Payments to Juvenile Justice Alternative				
0095	Education Programs	2,000	2,000	707	1,293
0099	Other Intergovernmental Charges	340,000	332,000	327,947	4,053
	Total Intergovernmental Charges	342,000	334,000	328,654	5,346
6030	Total Expenditures	27,533,900	30,564,400	30,178,297	386,103
1100	Excess (Deficiency) of Revenues Over (Under)				
1100	Expenditures		(1,391,761)	(876,766)	514,995
	Other Financing Sources (Uses):				
7912	Sale of Real or Personal Property	144		18,643	18,643
7913	Issuance of Right to Use Leased Assets	44	64,000	61,640	(2,360)
7949	Other Resources	34.	56,000	22,643	(33,357)
7080	Total Other Financing Sources and (Uses)		120,000	102,926	(17,074)
1200	Net Change in Fund Balance	(w)	(1,271,761)	(773,840)	497,921
0100	Fund Balance - Beginning	10,293,708	10,293,708	10,293,708	+
3000	Fund Balance - Ending	\$ 10,293,708	\$ 9,021,947	\$ 9,519,868	\$ 497,921

BULLARD INDEPENDENT SCHOOL DISTRICT SCHEDULE OF THE DISTRICT'S PROPORTIONATE SHARE OF THE NET PENSION LIABILITY TEACHER RETIREMENT SYSTEM OF TEXAS LAST TEN FISCAL YEARS \*

Districts proportion of the net persion liability (asset)   0.012%   0.011%   0.010%   0.012%   0.012%   0.011%   0.011%   0.011%   0.012%   0.012%   0.011%   0.01						Mes	Measurement Year Ended August 31	Inded August 31				
share of lassed)         6,199,680         6,199,680         6,871,507         3,444,595         3,656,024         3,546,214         1,289,218           share of lassed)         5         7,030,687         2,762,054         5,373,518         6,199,680         6,871,507         3,444,595         8,949,256         8,942,318         1,289,218           (asset)         14,918,590         6,852,792         14,021,313         12,371,201         13,846,589         7,832,312         8,949,256         8,428,334         6,943,198           1         21,949,277         4         16,394,831         7,827,081         20,718,096         11,276,907         11,974,548         8,428,334         6,943,198           3         1         1,836,627         16,810,636         16,702,432         16,463,098         14,796,967         11,974,548         11,944,803           3         1         1,836,627         1,836,036         16,810,636         16,463,098         14,796,967         11,974,548         11,944,803           3         1         1,836,627         1,532,688         16,463,098         14,74%         23,28%         17,732,153         11,944,803           3         1         1,848         1,5702,432         16,463,098         14,74%         23,28% <th></th> <th></th> <th>2022</th> <th>2021</th> <th>2020</th> <th>2019</th> <th>2018</th> <th>2017</th> <th>2016</th> <th>2015</th> <th>2014</th> <th>2013</th>			2022	2021	2020	2019	2018	2017	2016	2015	2014	2013
# \$ 7,030,687 \$ 2,762,054 \$ 5,373,518 \$ 6,199,680 \$ 6,871,507 \$ 3,444,595 \$ 3,656,024 \$ 3,546,214 \$ 1,289,218 \$ 14,918,590 \$ 6,852,792	istrict's proportion of the net ension liability (asset)		0.012%	0.011%	0.010%	0.012%	0.012%	0.011%	0.010%	0.010%	0.005%	1
set) 14,918,590 6,852,792 14,021,313 12,371,201 13,846,589 7,832,312 8,949,256 8,428,334 6,943,198  \$ 21,949,277 \$ 9,614,846 \$ 19,394,831 \$ 18,570,843 \$ 16,463,098 \$ 14,796,967 \$ 13,487,072 \$ 12,732,153 \$ 11,974,548 \$ 11,974,803	4	69	7,030,687 \$	2,762,054 \$			6,871,507	3,444,595 \$		3,546,214 \$		1
21,349,277       \$ 9,614,846       \$ 19,394,831       \$ 18,570,881       \$ 20,718,096       \$ 11,276,907       \$ 12,605,280       \$ 11,974,548       \$ 8,212,416         18,632,629       \$ 17,838,696       \$ 16,702,432       \$ 16,463,098       \$ 14,796,967       \$ 13,487,072       \$ 12,732,153       \$ 11,944,803         37,73%       15,48%       31,96%       39,48%       41,74%       23,28%       27,11%       27,85%       10,63%         75,62%       88,79%       75,54%       75,24%       73,74%       82,17%       78,00%       78,43%       83,25%	ate's proportionate share of e net pension liability (asset) ssociated with the District		14,918,590	6,852,792	14,021,313	12,371,201	13,846,589	7,832,312	8,949,256	8,428,334	6,943,198	}
18,632,629 \$ 17,838,696 \$ 16,810,636 \$ 15,702,432 \$ 16,463,098 \$ 14,796,967 \$ 13,487,072 \$ 12,732,153 \$ 11,944,803	otal	69	21,949,277 \$	9,614,846 \$	19,394,831		20,718,096 \$	11,276,907 \$	12,605,280 \$	11,974,548 \$		1
37.73% 15,48% 31,96% 39.48% 41,74% 23,28% 27.11% 27.85% 75.62% 88,79% 75.54% 73,74% 82,17% 78.00% 78.43%		69	18,632,629 \$	17,838,696 \$	16,810,636 \$	15,702,432 \$	16,463,098 \$	14,796,967 \$		12,732,153 \$	11,944,803 \$	j.
75.62% 88.79% 75.54% 73.74% 82.17% 78.00% 78.43%	istrict's proportionate share of the net ension liability (asset) as a percentage its covered payroll		37,73%	15,48%	31,96%	39.48%	41.74%	23.28%	27.11%	27.85%	10.63%	1.0
	an fiduciary net position as a percentagine the total pension liability	ge	75.62%	88.79%	75.54%	75,24%	73.74%	82,17%	78.00%	78.43%	83,25%	)

This schedule is presented to illustrate the requirement to show information for 10 years. However, until a full 10-year frend is compiled, this schedule provides the information only for those years for which information is available.

<sup>\*\*</sup> The amounts presented are determined as of the Plan's measurement year which was as of August 31 in each prior calendar year from the District's fiscal year end.

BULLARD INDEPENDENT SCHOOL DISTRICT SCHEDULE OF DISTRICT CONTRIBUTIONS TEACHER RETIREMENT SYSTEM OF TEXAS. LAST TEN FISCAL YEARS?

		2023	2022	2021	2020	2019	2018	2017	2016	2015	2014
Contractually required contribution	69	691,279 \$	552,587 \$	453,844 \$	413,968 \$	410,765 \$	407,000 \$	339,359 \$	\$ 866,706	297,054 \$	3
Contributions in relation to the contractually required contribution		(691,279)	(552,587)	(453,844)	(413,968)	(410,765)	(407,000)	(339,359)	(307,398)	(297,054)	1:
Contribution deficiency (excess)	69	1		9	\$	69	\$	99	69		3
District's covered payroll	69	\$ 20,074,897 \$ 18,632,629 \$	18,632,629 \$	17,838,696 \$		16,810,636 \$ 15,702,432 \$ 16,463,098 \$	16,463,098 \$	14,796,767 \$ 13,487,072 \$	13,487,072 \$	12,732,153 \$	J.
Contributions as a percentage of covered payroll		3,44%	2.97%	2.54%	2.46%	2.62%	2.47%	2.29%	2.28%	2.33%	1.0

This schedule is presented to illustrate the requirement to show information for 10 years. However, until a full 10-year trend is compiled, this schedule provides the information for those years for which information is available.

BULLARD INDEPENDENT SCHOOL DISTRICT SCHEDULE OF THE DISTRICT'S PROPORTIONATE SHARE OF THE NET OPEB LIABILITY TEACHER RETIREMENT SYSTEM OF TEXAS LAST TEN FISCAL YEARS \*

1.4			2020	2013	2018	2017	2016	2(	2015	2014		2013
1.4	0.02%	0.02%	0.05%	0.02%	0.10%	0.02%	ď	i		į		d.
the collective net OPEB liability 35	4,778,651 \$	7,527,389 \$	6,961,218 \$	8,722,905 \$	9,754,759 \$	6,925,666 \$	į.	69	69	0	69	1
State proportionate share of the collective net OPEB liability associated with the District 5 Total	5,829,204	5,829,204 10,085,024 \$ 10,607,855 \$ 17,612,413 \$	9,354,209 16,315,427 \$	11,590,788	13,565,637	11,460,979 18,386,645 \$	i i		Θ.	ř. j	65	* 1
District's covered payroll \$ 18	8,632,629 \$	\$ 18,632,629 \$ 17,838,696 \$	16,810,636 \$	16,810,636 \$ 15,702,432 \$ 16,463,098 \$	16,463,098 \$	14,796,967 \$	1,	69	69	ì	69	= k
District's proportionate share of the net OPEB liability as a percentage of its covered payroll	25.65%	42.20%	41.41%	55,55%	59.25%	46.80%	=1			)		= 1,
Plan fiduciary net position as a percentage of the total OPEB liability	11.52%	6.18%	4.99%	2.66%	1.57%	0.91%	-1			Ÿ.		ű.

This schedule is presented to illustrate the requirement to show information for 10 years. However, until a full 10-year trend is compiled, this schedule provides the information only for those years for which information is available.

<sup>\*\*</sup> The amounts presented are determined as of the Plan's measurement year which was as of August 31 in each prior calendar year from the District's fiscal year end.

BULLARD INDEPENDENT SCHOOL DISTRICT SCHEDULE OF THE DISTRICT'S OPER CONTRIBUTIONS TEACHER RETIREMENT SYSTEM OF TEXAS LAST TEN FISCAL YEARS

		2003	0000	2001	DODG	2019	2018	2017		2016		2015		2014
	-	5050	2702	5051	EVEV	2013	0107	2011		2000		200	1	
Statutorily or contractually required District contribution	69	193,249 \$	163,908 \$	152,448 \$	139,184 \$	126,094 \$	126,748 \$	1	49	t)	69	£	69	ŧ
Contributions recognized by OPEB in relation to statutorily or contractually required contribution		193,249	163,908	152,448	139,184	126,094	126,748	1:		ŧ		Į.		{.
Contribution deficiency (excess)	69	<del>69</del>	9	66	69	1	€9	1	69	ī	69	1	49	k
District's covered payroll	69	20,074,897 \$	\$ 20,074,897 \$ 18,632,629 \$	17,838,696 \$	7,838,696 \$ 16,810,636 \$ 15,702,432 \$ 16,463,098	15,702,432 \$	16,463,098 \$	:	60	1	₩.	1	66	ł
Contributions as a percentage of covered payroll		%96.0	0.88%	0.85%	0.83%	0.80%	0.77%	(0)		1		1.		19.1

<sup>.</sup> This schedule is presented to illustrate the requirement to show information for 10 years, However, until a full 10 year trend is compiled, this schedule provides the information for those years for which information is available.

NOTES TO REQUIRED SUPPLEMENTARY INFORMATION FOR THE YEAR ENDED AUGUST 31, 2023

### Budget

The official budget was prepared for adoption for General Fund, National School Breakfast and Lunch Program, Debt Service Fund and Capital Projects Fund. The budget was prepared in accordance with accounting practices generally accepted in the United States of America. The following procedures are followed in establishing the budgetary data::

- a. Prior to August 21 of the preceding fiscal year, the District prepares a budget for the next succeeding fiscal year. The operating budget includes proposed expenditures and the means of financing them.
- b. A meeting of the Board is then called for the purpose of adopting the proposed budget after ten days' public notice of the meeting has been given.
- Prior to the beginning of the fiscal year, the budget is legally enacted through passage of a resolution by the board.

Once a budget is approved, it can be amended at function and fund level only by approval of a majority of the members of the Board. Amendments are presented to the Board at its regular meetings.

Each amendment must have Board approval. Such amendments are made before the fact, are reflected in the official minutes of the Board and are not made after fiscal year end as required by law.

Each amendment is controlled by the budget coordinator at the revenue and expenditure function/object level. Budgeted amounts are as amended by the Board. All budget appropriations lapse at year end.

Encumbrances for goods or purchased services are documented by purchase orders or contracts. Under Texas law, appropriations lapse at August 31, and encumbrances outstanding at that time are to be either cancelled or appropriately provided for in the subsequent year's budget. There were no end-of-year outstanding encumbrances that were provided for in the subsequent year's budget.

### Defined Benefit Pension Plan And Other Post-Benefit Plans

The following factors significantly affect trends in the amounts reported for the District's proportionate share of the net pension liability and OPEB liability:

MA ODED

### Changes in actuarial assumptions and inputs

	Net Pension L	iability	1	Vet OPEB Liability
Measurement Date August 31,	Discount Rate	Expected Rate of Return		Long-term Discount Rate
2022	7.000%	7.000%		3.910%
2021	7.250%	7.250%		1.950%
2020	7.250%	7.250%		2.330%
2019	7.250%	7.250%		2.630%
2018	6.907%	7.250%		3.690%
2017	8.000%	8.000%		3,420%
2016	8.000%	8.000%	-	
2015	8.000%	8.000%	Ties	
2014	8.000%	8.000%	-	

### Changes in demographic and economic assumptions

For measurement date August 31, 2018 - Net Pension Liability and Net OPEB Liability:

Demographic assumptions including post-retirement mortality, termination rates, and rates of retirement and economic assumptions, including rates of salary increase for individual participants were updated based on the experience study performed for TRS for the period ending August 31, 2017.

For measurement date August 31, 2020 - Net OPEB Liability:

The participant rate for pre-65 retirees was lowered from 50% to 40%. This change decreased the total OPEB liability,

The ultimate health care trend assumption was lowered from 4.50% to 4.25% as a result of Congress' repeal of the excise (Cadillac) tax on high-cost employer health plans in December 2019. This change decreased the total OPEB liability.



Supplementary Information
This section includes financial information and disclosures not required by the Governmental Accounting Standards Board and not considered a part of the basic financial statements. It may, however, include information which is required by other entities.

BULLARD INDEPENDENT SCHOOL DISTRICT COMBINING BALANCE SHEET NONMAJOR SPECIAL REVENUE FUNDS AUGUST 31, 2023

Data Contro Codes	ol s		211 SEA Title I Improving sic Programs		224 IDEA-Part B Formula		225 DEA-Pa eschool	art B	Bre	240 ional School akfast/Lunch Program
1110	ASSETS: Cash and Cash Equivalents	\$		\$	·	\$	-		\$	597,412
1240	Due from Other Governments		69,343		180,397			570		33,793
1290	Other Receivables		-							4,586
1000	Total Assets	\$	69,343	\$	180,397	\$		570	\$	635,791
2110	LIABILITIES: Current Liabilities: Accounts Payable	\$		S		\$			\$	53,414
2160	Accrued Wages Payable		24,527		47,975	3	-		-3/	3,621
2170	Due to Other Funds		44,816		132,422			570		
2300	Unearned Revenue				-		**			
2000	Total Liabilities	-	69,343		180,397			570		57,035
	FUND BALANCES: Restricted Fund Balances:									
3450	Federal/State Funds Grant Restrictions Committed Fund Balances:		-		(4)		*			578,756
3545	Other Committed Fund Balance-Campus Activ		-		-		14			MH.
3000	Total Fund Balances	0	*				*			578,756
4000	Total Liabilities and Fund Balances	\$	69,343	\$	180,397	\$		570	\$	635,791

	244 reer and Tech Education Basic Grant	1	255 SEA Title II Training & Recruiting		281 SER Fund II of CRRSA Act	the	282 SER Fund III of a American scue Plan Act		284 IDEA-B e American scue Plan Act
\$	120	\$	3202	\$	4	\$	Δ	\$	+ 14611
	213		25,993		40,524		95,153		13,011
\$	213	\$	25,993	\$	40,524	\$	95,153	\$	13,011
\$		\$		\$		\$	146 15050	s	
	213		25,993		40,524		13,892 81,261		13,011
	110		77	_	+		-		40
-	213	-	25,993	-	40,524	-	95,153	_	13,011
	ā.		-		1.2				1.2
	÷-		144		*		84		in pa
	5		>		~		24		
\$	213	\$	25,993	\$	40,524	\$	95,153	\$	13,011

COMBINING BALANCE SHEET NONMAJOR SPECIAL REVENUE FUNDS AUGUST 31, 2023

Data Contro Codes		th	e Ame	reschool	3	289 Title IV Part A Subpart 1	1.3	397 Advanced Placemen Incentives	nt
1110	ASSETS: Cash and Cash Equivalents	\$	**	43.5	\$	(20,000)	\$	1	85
1240	Due from Other Governments			415		21,955		75	
1290	Other Receivables				.==	-	-	-	
1000	Total Assets	\$		415	\$	1,955	\$		85
	LIABILITIES:								
	Current Liabilities:								
2110	Accounts Payable	\$	149		\$	98.	\$	-	
2160	Accrued Wages Payable					ore.		-	
2170	Due to Other Funds			415		1,955		-	
2300	Unearned Revenue		-			da .			51
2000	Total Liabilities			415	_	1,955			51
	FUND BALANCES:								
	Restricted Fund Balances:								
3450	Federal/State Funds Grant Restrictions		-1					1	34
	Committed Fund Balances:								
3545	Other Committed Fund Balance-Campus Activ.		- 50					**	
3000	Total Fund Balances		A.			u <sub>a</sub>		.1	34
4000	Total Liabilities and Fund Balances	\$		415	\$	1,955	\$	7	85

	410 State Textbook Fund		429 Ite Funded Sial Revenue Fund	461 Campus Activity Funds	492 Bullard Education oundation		Total Nonmajor Special Revenue Funds (See Exhibit C-1)
\$	4,599	\$	6,789	\$ 354,185	\$ 2,500	\$	934,282 492,755 4,586
\$_	4,599	\$	6,789	\$ 354,185	\$ 2,500	\$	1,431,623
\$	2,911 1,688 - 4,599	\$	6,789     6,789	\$ 5,705	\$ 5	\$	68,819 90,015 342,868 51 501,753
	~		0	-	(=)		578,890
_		-	~	348,480 348,480	2,500	-	350,980 929,870
\$	4,599	\$	6,789	\$ 354,185	\$ 2,500	\$	1,431,623

COMBINING STATEMENT OF REVENUES, EXPENDITURES, AND CHANGES IN FUND BALANCES NONMAJOR SPECIAL REVENUE FUNDS FOR THE YEAR ENDED AUGUST 31, 2023

Data Control Codes		-							
(2)40,000			SEA Title I		BE 18 18	7.	and the	16	
			mproving		DEA-Part B		DEA-Part B		EA-Part B
Codes		Bas	sic Programs	-	Formula	Pre	school Grant	Di	scretionary
F700	REVENUES:					*			
5700	Local and Intermediate Sources	\$		\$		\$	-24	\$	24
5800	State Program Revenues						77		
5900	Federal Program Revenues	-	311,103		461,273		2,231		38,035
5020	Total Revenues	-	311,103	_	461,273	_	2,231	_	38,035
	EXPENDITURES:								
	Current:								
0011	Instruction		275,139		149,506		570		38,035
0012	Instructional Resources and Media Services		= 1		-				- 4
0013	Curriculum and Staff Development		30,310				65		949
0021	Instructional Leadership		44		144		22		42
0023	School Leadership				34		See.		
0031	Guidance, Counseling, and Evaluation Service	S	22		311,767		1,661		4
0035	Food Service		97		275		84		45
0036	Cocurricular/Extracurricular Activities		040				la.		
0052	Security and Monitoring Services		42		775		(me)		Q-
0061	Community Services		5,654		4		24		
6030	Total Expenditures	$\equiv$	311,103		461,273		2,231		38,035
1100	Excess (Deficiency) of Revenues Over (Under)								
1100	Expenditures		4		- F		0.44		***
	Net Change in Fund Balances	_	00		~		+		24
0100	Fund Balances - Beginning				-		u.		-01
	Fund Balances - Ending	\$		S		\$		\$	***

240 National School Breakfast/Lunch Program		244 Career and Tech Education Basic Grant		19	255 ESEA Title II Training & Recruiting		281 ESSER Fund II of the CRRSA Act		282 ESSER Fund III of the American Rescue Plan Act		
\$	421,741 5,808	\$	<u>.</u>	\$	247	\$	-	9	В	-	
	839,693		22,437		68,998		466,504			906,552	
	1,267,242	-	22,437		68,998		466,504			906,552	
			ale see		Sec. 2		760 CANAD				
	100		22,437		8,292		(20,168)			61,388	
					00 100		**			207 607	
					29,126		100			207,697	
					3,523		100.070			F00 007	
	~				28,057		486,672			536,037	
	1,266,013						**			101,430	
	1,200,013		-		-						
			22							2	
	2						. 8				
=	1,266,013		22,437		68,998		466,504		_	906,552	
	1,229				4		i i			4	
-	1,229		**		~		77			-	
4.2	577,527	100	75			47	194				
\$	578,756	\$	have ("	\$		\$	94	4	5		

COMBINING STATEMENT OF REVENUES, EXPENDITURES, AND CHANGES IN FUND BALANCES NONMAJOR SPECIAL REVENUE FUNDS FOR THE YEAR ENDED AUGUST 31, 2023

Data Contro Codes			284 IDEA-B e American scue Plan Act	th	285 A-B Prescho American cue Plan Act		289 Title IV Part A Subpart 1		397 Advanced Placement Incentives
	REVENUES:	-				2			
5700	Local and Intermediate Sources	\$		\$		\$	**	\$	***
5800	State Program Revenues				5 33.0				-
5900	Federal Program Revenues		66,649		5,396	_	48,219		144
5020	Total Revenues	-	66,649		5,396	-	48,219		-4
	EXPENDITURES:								
200.	Current:				4.10.22		8002		
0011	Instruction		31,789		5,076		47,714		1000
0012	Instructional Resources and Media Services		-		4		9-6		**
0013	Curriculum and Staff Development		144		320		177		9-
0021	Instructional Leadership		14-1		**		(**)		199
0023	School Leadership		-				A		6-2
0031	Guidance, Counseling, and Evaluation Service	S	34,860		+		505		
0035	Food Service		-		-				~
0036	Cocurricular/Extracurricular Activities		4+1		**				**
0052	Security and Monitoring Services				100		83		
0061	Community Services		340		- 99		-4		
6030	Total Expenditures		66,649		5,396	4	48,219	Œ	
1100	Excess (Deficiency) of Revenues Over (Under)								
1100	Expenditures						-		-
1200	Net Change in Fund Balances		-		4		-		-
0100	Fund Balances - Beginning		-		ú.		Δ,		134
3000	Fund Balances - Ending	\$	. (	\$	**	\$	~	\$	134

410 State Textbook Fund	429 State Funded Special Revenue Fund	461 Campus Activity Funds	492 Bullard Education Foundation	Total Nonmajor Special Revenue Funds (See Exhibit C-2)
\$ 87,411  87,411	\$ 216,119  216,119	\$ 711,039   711,039	\$ 55,765   55,765	\$ 1,188,545 309,338 3,237,090 4,734,973
87,411   	37		48,748  2,032   2,485	755,937 37 269,485 3,523 1,050,766 452,708
87,411	216,082  216,119	738,614  738,614	53,265	1,266,013 738,614 216,082 5,654 4,758,819
\$ <u> </u>	\$	(27,575) (27,575) 376,055 \$ 348,480	2,500 2,500  \$ 2,500	(23,846) (23,846) 953,716 \$ 929,870



# **EXHIBIT H-3**

# **BULLARD INDEPENDENT SCHOOL DISTRICT**

CAPITAL PROJECTS FUND BUDGETARY COMPARISON SCHEDULE FOR THE YEAR ENDED AUGUST 31, 2023

Data Control Codes			1' Budget		2 Actual		3 Variance Positive (Negative)
7	REVENUES:		2 A 1 A 1 A 1 A 1 A 1 A 1 A 1 A 1 A 1 A	- 5	Venilla 18 18		
5700	Local and Intermediate Sources	\$_	3,800,000	\$	3,756,189	\$	(43,811)
5020	Total Revenues	1	3,800,000	-	3,756,189		(43,811)
	EXPENDITURES:						
	Debt Service:						
0073	Bond Issuance Costs and Fees		301,300		301,374		(74)
	Total Debt Service		301,300	1 4	301,374		(74)
	Capital Outlay:						
0081	Capital Outlay		9,900,000		9,860,540		39,460
	Total Capital Outlay		9,900,000	1	9,860,540		39,460
6030	Total Expenditures		10,201,300		10,161,914		39,386
1100	Excess (Deficiency) of Revenues Over (Under)						
1100	Expenditures		(6,401,300)	_	(6,405,725)	_	(4,425)
	Other Financing Sources (Uses):						
7911	Capital-Related Debt Issued (Regular Bonds)		19,430,000		19,430,000		24
7916	Premium or Discount on Issuance of Bonds		885,600		885,572		(28)
7917	Prepaid Interest		50,000		49,691		(309)
8911	Transfers Out		(64,000)		(63,889)		111
7080	Total Other Financing Sources and (Uses)		20,301,600		20,301,374		(226)
1200	Net Change in Fund Balance		13,900,300		13,895,649		(4,651)
0100	Fund Balance - Beginning		83,123,029		83,123,029		۵
3000	Fund Balance - Ending	\$	97,023,329	\$	97,018,678	\$	(4,651)

SCHEDULE OF DELINQUENT TAXES RECEIVABLE FOR THE YEAR ENDED AUGUST 31, 2023

	11711	2	Ass	3 essed/Appraised
Year Ended August 31	Maintenar	Tax Rates nce Debt Service		alue For School Tax Purposes
2014 and Prior Years	\$ Various		\$	Various
2015	1.17	.30		902,627,418
2016	1.17	.50		918,367,475
2017	1.17	.50		1,003,721,975
2018	1.17	.50		1,082,014,686
2019	1.17	.46		1,140,838,040
2020	1.06	.41		1,203,766,459
2021	.9953	.38		1,323,621,574
2022	.952	.4043		1,437,460,718
2023 (School Year Under Audit)	.9346	.50		1,672,948,940
1000 Totals				

	10 Beginning Balance 9/1/22	I20 Current Year's Total Levy	31 Maintenance Collections	T I	32 Debt Service Collections	 40 Entire Year's Adjustments	_	50 Ending Balance 8/31/23
\$	443,887	\$ ×	\$ 18,445	S	4,940	\$ (19,420)	\$	401,082
	54,263	-	2,559		656	(353)		50,695
	56,641	e.c	2,361		1,009	(376)		52,895
	62,160	44	6,294		2,690	(375)		52,801
	76,878		7,470		3,192	(28)		66,188
	97,108		9,780		3,846	(3,248)		80,234
	112,453	4	20,048		7,755	16,314		100,964
	138,432	4.5	23,556		8,994	5,465		111,347
	307,274		92,477		39,208	(20,525)		155,064
	- 1	22,726,819	14,470,683		7,741,646	(110,466)		404,024
\$_	1,349.096	\$ 22,726,819	\$ 14,653,673	\$	7,813,936	\$ (133,012)	\$	1,475,294

FUND BALANCE AND CASH FLOW CALCULATION WORKSHEET (UNAUDITED) GENERAL FUND AS OF AUGUST 31, 2023

Data Control			
Codes	Explanation		Amount
1	Total General Fund Fund Balance as of August 31, 2023 (Exhibit C-1 object 3000 for the General Fund only)	\$	9,519,868
2	Total General Fund Nonspendable Fund Balance (from Exhibit C-1 - total of object 341X-344X for the General Fund only)		13,897
3	Total General Fund Restricted Fund Balance (from Exhibit C-1 - total of object 345X-349X for the General Fund only)		T4-
4	Total General Fund Committed Fund Balance (from Exhibit C-1 - total of object 351X-354X for the General Fund only)		2,000,000
5	Total General Fund Assigned Fund Balance (from Exhibit C-1 - total of object 355X-359X for the General Fund only)		639,826
6	Estimated amount needed to cover fall cash flow deficits in the General Fund (net of borrowed funds and funds representing deferred revenues)		-
7	Estimate of two months' average cash disbursements during the fiscal year		5,300,000
8	Estimate of delayed payments from state sources (58XX)	-	
9	Estimate of underpayment from state sources equal to variance between Legislative Payment Estimate (LPE) and District Planning Estimate (DPE) or District's calculated earned state aid amount	_	_
10	Estimate of delayed payments from federal sources (59XX)		
11	Estimate of expenditures to be reimbursed to General Fund from Capital Projects Fund (uses of General Fund cash after bond referendum and prior to issuance of bonds)		MAC.
12	General Fund Optimum Fund Balance and Cash Flow (Lines 2+3+4+5+6+7+8+9+10+11)		7,953,723
13	Excess (Deficit) Unassigned General Fund Fund Balance (1-12)	\$	1,566,145
			\$

Above amount to be used for future buildings and equipment

BULLARD INDEPENDENT SCHOOL DISTRICT
USE OF FUNDS REPORT - SELECT STATE ALLOTMENT PROGRAM
AS OF AUGUST 31, 2023

Data Control Codes		Responses	
	Section A: Compensatory Education Programs		
AP1	Did your LEA expend any state compensatory education program state allotment funds during the district's fiscal year?	Yes	
AP2	Does the LEA have written policies and procedures for its state compensatory education program?	Yes	
AP3	List the total state allotment funds received for state compensatory education programs during the district's fiscal year.	\$ 1,267,420	
AP4	List the actual direct program expenditures for state compensatory education programs during the LEA's fiscal year. (PICs 24, 26, 28 29, 30, 34)	\$ 824,933	
	Section B: Bilingual Education Programs		
AP5	Did your LEA expend any bilingual education program state allotment funds during the LEA's fiscal year?	Yes	
AP6	Does the LEA have written policies and procedures for its bilingual education program?	Yes	
AP7	List the total state allotment funds received for bilingual education programs during the LEA's fiscal year.	\$ 46,876	
AP8	List the actual direct program expenditures for bilingual education programs during the LEA's fiscal year. (PICs 25, 35)	\$ 26,365	

# **EXHIBIT J-4**

# **BULLARD INDEPENDENT SCHOOL DISTRICT**

NATIONAL SCHOOL BREAKFAST AND LUNCH PROGRAM BUDGETARY COMPARISON SCHEDULE FOR THE YEAR ENDED AUGUST 31, 2023

Data Control Codes	The state of the s		1 Budget		2 Actual		3 Variance Positive (Negative)
5700	REVENUES:	0	105.000		101 711	0	(40.050)
5700	Local and Intermediate Sources	\$	435,000	\$	421,741	\$	(13,259)
5800	State Program Revenues		5,317		5,808		491
5900	Federal Program Revenues	-	885,000	-	839,693	_	(45,307)
5020	Total Revenues	_	1,325,317	-	1,267,242	-	(58,075)
	EXPENDITURES:						
	Current:						
	Support Services - Student (Pupil):						
0035	Food Services		1,322,000		1,266,013		55,987
	Total Support Services - Student (Pupil)		1,322,000		1,266,013		55,987
6030	Total Expenditures		1,322,000	-	1,266,013	Ξ	55,987
1100	Excess (Deficiency) of Revenues Over (Under)						
1100	Expenditures		3,317		1,229		(2,088)
1200	Net Change in Fund Balance		3,317	_	1,229		(2,088)
0100	Fund Balance - Beginning		577,527		577,527		22
3000	Fund Balance - Ending	\$	580,844	\$	578,756	\$	(2,088)

# **EXHIBIT J-5**

# BULLARD INDEPENDENT SCHOOL DISTRICT

DEBT SERVICE FUND BUDGETARY COMPARISON SCHEDULE FOR THE YEAR ENDED AUGUST 31, 2023

REVENUES:	Data Control Codes			f Budget		2 Actual		3 Variance Positive (Negative)
5700         Local and Intermediate Sources         \$ 8,115,030         \$ 8,130,589         \$ 15,55           5800         State Program Revenues         274,175         274,175         -           5020         Total Revenues         8,389,205         8,404,764         15,55           EXPENDITURES:           Debt Service:         Debt Service:           0071         Principal on Long-Term Debt         2,105,000         2,105,000         -           0072         Interest on Long-Term Debt         5,642,155         5,635,434         6,77           0073         Bond Issuance Costs and Fees         12,000         2,557         9,44           Total Debt Service         7,759,155         7,742,991         16,16           6030         Total Expenditures         7,759,155         7,742,991         16,16           1100         Excess (Deficiency) of Revenues Over (Under)         630,050         661,773         31,72           Other Financing Sources (Uses):         -         63,889         63,88           7915         Transfers In         -         63,889         63,88           7080         Total Other Financing Sources and (Uses)         -         63,889         63,88           7090		- Andrew Services and the services are services and the services and the services and the services are services and the services and the services are services and the services and the services are services are services and the services are services are services and the services are services are services are services are services and the services are se		Duager	_	/ lotae/	-	(resgarre)
5800         State Program Revenues         274,175         274,175         -           5020         Total Revenues         8,389,205         8,404,764         15,58           EXPENDITURES:           Debt Service:         -	5700	A1-7	\$	8.115.030	\$	8.130,589	\$	15,559
EXPENDITURES: Debt Service:	5800							
Debt Service:	5020				_			15,559
0071         Principal on Long-Term Debt         2,105,000         2,105,000         -           0072         Interest on Long-Term Debt         5,642,155         5,635,434         6,77           0073         Bond Issuance Costs and Fees         12,000         2,557         9,44           Total Debt Service         7,759,155         7,742,991         16,16           6030         Total Expenditures         7,759,155         7,742,991         16,16           1100         Excess (Deficiency) of Revenues Over (Under)         630,050         661,773         31,72           Other Financing Sources (Uses):         -         63,889         63,88           7080         Total Other Financing Sources and (Uses)         -         63,889         63,88           1200         Net Change in Fund Balance         630,050         725,662         95,6           0100         Fund Balance - Beginning         2,647,127         2,647,127         -								
0072         Interest on Long-Term Debt         5,642,155         5,635,434         6,77           0073         Bond Issuance Costs and Fees         12,000         2,557         9,44           Total Debt Service         7,759,155         7,742,991         16,16           6030         Total Expenditures         7,759,155         7,742,991         16,16           1100         Excess (Deficiency) of Revenues Over (Under)         630,050         661,773         31,72           Other Financing Sources (Uses):         -         63,889         63,889           7080         Total Other Financing Sources and (Uses)         -         63,889         63,889           1200         Net Change in Fund Balance         630,050         725,662         95,6           0100         Fund Balance - Beginning         2,647,127         2,647,127         -	0074			6345566		0.105.000		
0073       Bond Issuance Costs and Fees       12,000       2,557       9,44         Total Debt Service       7,759,155       7,742,991       16,16         6030       Total Expenditures       7,759,155       7,742,991       16,16         1100       Excess (Deficiency) of Revenues Over (Under)       630,050       661,773       31,72         Other Financing Sources (Uses):       —       63,889       63,88         7915       Transfers In       —       63,889       63,88         7080       Total Other Financing Sources and (Uses)       —       630,050       725,662       95,6         0100       Fund Balance - Beginning       2,647,127       2,647,127       —       -	0.00							and the second
Total Debt Service         7,759,155         7,742,991         16,16           6030         Total Expenditures         7,759,155         7,742,991         16,16           1100         Excess (Deficiency) of Revenues Over (Under)         1100         1100         Expenditures         630,050         661,773         31,72           Other Financing Sources (Uses):         —         63,889         63,88         63,88           7080         Total Other Financing Sources and (Uses)         —         63,889         63,88           1200         Net Change in Fund Balance         630,050         725,662         95,6           0100         Fund Balance - Beginning         2,647,127         2,647,127         -								6,721
6030       Total Expenditures       7,759,155       7,742,991       16,16         1100       Excess (Deficiency) of Revenues Over (Under)       630,050       661,773       31,72         Other Financing Sources (Uses):       —       63,889       63,88         7915       Transfers In       —       63,889       63,88         7080       Total Other Financing Sources and (Uses)       —       63,889       63,88         1200       Net Change in Fund Balance       630,050       725,662       95,6         0100       Fund Balance - Beginning       2,647,127       2,647,127       —	0073		-				-	9,443
1100 Excess (Deficiency) of Revenues Over (Under)         1100 Expenditures       630,050       661,773       31,72         Other Financing Sources (Uses):         7915 Transfers In       -       63,889       63,88         7080 Total Other Financing Sources and (Uses)       -       63,889       63,88         1200 Net Change in Fund Balance       630,050       725,662       95,6         0100 Fund Balance - Beginning       2,647,127       2,647,127       -		Total Debt Service	-	7,759,155	9-	7.742,991	-	16,164
1100         Expenditures         630,050         661,773         31,73           Other Financing Sources (Uses):           7915         Transfers In          63,889         63,88           7080         Total Other Financing Sources and (Uses)          63,889         63,88           1200         Net Change in Fund Balance         630,050         725,662         95,6           0100         Fund Balance - Beginning         2,647,127         2,647,127	6030	Total Expenditures	_	7,759,155	_	7,742,991		16,164
Other Financing Sources (Uses):  7915 Transfers In - 63,889 63,88  7080 Total Other Financing Sources and (Uses) - 63,889 63,88  1200 Net Change in Fund Balance 630,050 725,662 95,67	1100	Excess (Deficiency) of Revenues Over (Under)						
7915         Transfers In         -         63,889         63,889           7080         Total Other Financing Sources and (Uses)         -         63,889         63,889           1200         Net Change in Fund Balance         630,050         725,662         95,63           0100         Fund Balance - Beginning         2,647,127         2,647,127         -	1100	Expenditures		630,050	-	661,773	_	31,723
7915         Transfers In         -         63,889         63,889           7080         Total Other Financing Sources and (Uses)         -         63,889         63,889           1200         Net Change in Fund Balance         630,050         725,662         95,63           0100         Fund Balance - Beginning         2,647,127         2,647,127         -		Other Financing Sources (Uses):						
7080 Total Other Financing Sources and (Uses)       —       63,889       63,889         1200 Net Change in Fund Balance       630,050       725,662       95,63         0100 Fund Balance - Beginning       2,647,127       2,647,127       -	7915			(**)		63,889		63,889
1200 Net Change in Fund Balance     630,050     725,662     95,6       0100 Fund Balance - Beginning     2,647,127     2,647,127     -	7080	Total Other Financing Sources and (Uses)	_	- W	-			63,889
	1200			630,050				95,612
	0100	Fund Balance - Beginning		2,647,127		2,647,127		~
	3000		\$	3,277,177	\$	The state of the s	\$	95,612



Overall Compliance, Internal Control Section and Federal Awards

# ANDERSON, MARX & BOHL, P.C.

CERTIFIED PUBLIC ACCOUNTANTS

FRANK MARX, III, CPA DORI BOHL, CPA & CFE CALEB MARX, CPA

On Compliance and Other Matters Based on an Audit of Financial Statements

Performed In Accordance With Government Auditing Standards

Board of Trustees Bullard Independent School District 1426B S Houston St Bullard, Texas 75757

Members of the Board of Trustees:

We have audited, in accordance with auditing standards generally accepted in the United States of America and the standards applicable to financial audits contained in *Government Auditing Standards* issued by the Comptroller General of the United States, the financial statements of the governmental activities, each major fund, and the aggregate remaining fund information of Bullard Independent School District, as of and for the year ended August 31, 2023, and the related notes to the financial statements, which collectively comprise Bullard Independent School District's basic financial statements, and have issued our report thereon dated November 13, 2023.

### Report on Internal Control Over Financial Reporting

In planning and performing our audit of the financial statements, we considered Bullard Independent School District's internal control over financial reporting (internal control) as a basis for designing procedures that are appropriate in the circumstances for the purpose of expressing our opinions on the financial statements, but not for the purpose of expressing an opinion on the effectiveness of Bullard Independent School District's internal control. Accordingly, we do not express an opinion on the effectiveness of Bullard Independent School District's internal control.

A deficiency in internal control exists when the design or operation of a control does not allow management or employees, in the normal course of performing their assigned functions, to prevent, or detect and correct misstatements on a timely basis. A material weakness is a deficiency, or a combination of deficiencies, in internal control, such that there is a reasonable possibility that a material misstatement of the entity's financial statements will not be prevented, or detected and corrected on a timely basis. A significant deficiency is a deficiency, or a combination of deficiencies, in internal control that is less severe than a material weakness, yet important enough to merit attention by those charged with governance.

Our consideration of internal control was for the limited purpose described in the first paragraph of this section and was not designed to identify all deficiencies in internal control that might be material weaknesses or significant deficiencies. Given these limitations, during our audit we did not identify any deficiencies in internal control that we consider to be material weaknesses. However, material weaknesses or significant deficiencies may exist that were not identified.

PHONE: (903) 872-2571

# Report on Compliance and Other Matters

As part of obtaining reasonable assurance about whether Bullard Independent School District's financial statements are free from material misstatement, we performed tests of its compliance with certain provisions of laws, regulations, contracts, and grant agreements, noncompliance with which could have a direct and material effect on the financial statements. However, providing an opinion on compliance with those provisions was not an objective of our audit and, accordingly, we do not express such an opinion. The results of our tests disclosed no instances of noncompliance or other matters that are required to be reported under *Government Auditing Standards*.

# Purpose of this Report

The purpose of this report is solely to describe the scope of our testing of internal control and compliance and the results of that testing, and not to provide an opinion on the effectiveness of the entity's internal control or on compliance. This report is an integral part of an audit performed in accordance with *Government Auditing Standards* in considering the entity's internal control and compliance. Accordingly, this communication is not suitable for any other purpose.

Respectfully submitted,

anderson, Warx or Bohl, P.C.

Anderson, Marx & Bohl, P.C.

Corsicana, Texas November 13, 2023

# ANDERSON, MARX & BOHL, P.C.

CERTIFIED PUBLIC ACCOUNTANTS

FRANK MARX, III, CPA DORI BOHL, CPA & CFE CALEB MARX, CPA

Independent Auditors' Report on Compliance for Each Major Federal Program and Report on Internal Control Over Compliance Required by the Uniform Guidance

Board of Trustees Bullard Independent School District 1426B S Houston St Bullard, Texas 75757

Members of the Board of Trustees:

### Report on Compliance for Each Major Federal Program

# Opinion on Each Major Federal Progam

We have audited Bullard Independent School District's compliance with the types of compliance requirements identified as subject to audit in the OMB Compliance Supplement that could have a direct and material effect on each of Bullard Independent School District's major federal programs for the year ended August 31, 2023. Bullard Independent School District's major federal programs are identified in the summary of auditor's results section of the accompanying schedule of findings and questioned costs.

In our opinion, Bullard Independent School District complied, in all material respects, with the compliance requirements referred to above that could have a direct and material effect on each of its major federal programs for the year ended August 31, 2023.

### Basis for Opinion on Each Major Federal Progam

We conducted our audit of compliance in accordance with auditing standards generally accepted in the United States of America (GAAS); the standards applicable to financial audits contained in Government Auditing Standards, issued by the Comptroller General of the United States (Government Auditing Standards); and the audit requirements of Title 2 U.S. Code of Federal Regulations Part 200, Uniform Administrative Requirements, Cost Principles, and Audit Requirements for Federal Awards (Uniform Guidance). Our responsibilities under those standards and the Uniform Guidance are further described in the Auditor's Responsibilities for the Audit of Compliance section of our report.

We are required to be independent of Bullard Independent School District and to meet our other ethical responsibilities, in accordance with relevant ethical requirements relating to our audit. We believe that the audit evidence we have obtained is sufficient and appropriate to provide a basis for our opinion on compliance for each major federal program. Our audit does not provide a legal determination of Bullard Independent School District's compliance with the compliance requirements referred to above.

### Responsibilities of Management for Compliance

Management is responsible for compliance with the requirements referred to above and for the design, implementation, and maintenance of effective internal control over compliance with the requirements of laws, statutes, regulations, rules and provisions of contracts or grant agreements applicable to Bullard Independent School District's federal programs.

# Auditor's Responsibilities for the Audit of Compliance

Our objectives are to obtain reasonable assurance about whether material noncompliance with the compliance requirements referred to above occurred, whether due to fraud or error, and express an opinion on Bullard Independent School District's compliance based on our audit. Reasonable assurance is a high level of assurance but is not absolute assurance and therefore is not a guarantee that an audit conducted in accordance with GAAS, *Government Auditing Standards*, and the Uniform Guidance will always detect material noncompliance when it exists. The risk of not detecting material noncompliance resulting from fraud is higher than for that resulting from error, as fraud may involve collusion, forgery, intentional omissions, misrepresentations, or the override of internal control. Noncompliance with the compliance requirements referred to above is considered material, if there is a substantial likelihood that, individually or in the aggregate, it would influence the judgment made by a reasonable user of the report on compliance about Bullard Independent School District's compliance with the requirements of each major federal program as a whole.

In performing an audit in accordance with GAAS, Government Auditing Standards, and the Uniform Guidance, we:

- exercise professional judgment and maintain professional skepticism throughout the audit.
- identify and assess the risks of material noncompliance, whether due to fraud or error, and design and
  perform audit procedures responsive to those risks. Such procedures include examining, on a test
  basis, evidence regarding Bullard Independent School District's compliance with the compliance
  requirements referred to above and performing such other procedures as we considered necessary in
  the circumstances.
- obtain an understanding of Bullard Independent School District's internal control over compliance relevant to the audit in order to design audit procedures that are appropriate in the circumstances and to test and report on internal control over compliance in accordance with the Uniform Guidance, but not for the purpose of expressing an opinion on the effectiveness of Bullard Independent School District's internal control over compliance. Accordingly, no such opinion is expressed.

We are required to communicate with those charged with governance regarding, among other matters, the planned scope and timing of the audit and any significant deficiencies and material weaknesses in internal control over compliance that we identified during the audit.

# Report on Internal Control Over Compliance

A deficiency in internal control over compliance exists when the design or operation of a control over compliance does not allow management or employees, in the normal course of performing their assigned functions, to prevent, or detect and correct, noncompliance with a type of compliance requirement of a federal program on a timely basis. A material weakness in internal control over compliance is a deficiency, or a combination of deficiencies, in internal control over compliance, such that there is a reasonable possibility that material noncompliance with a type of compliance requirement of a federal program will not be prevented, or detected and corrected, on a timely basis. A significant deficiency in internal control over compliance is a deficiency, or a combination of deficiencies, in internal control over compliance requirement of a federal program that is less severe than a material weakness in internal control over compliance, yet important enough to merit attention by those charged with governance.

Our consideration of internal control over compliance was for the limited purpose described in the Auditor's Responsibilities for the Audit of Compliance section above and was not designed to identify all deficiencies in internal control over compliance that might be material weaknesses or significant deficiencies in internal control over compliance. Given these limitations, during our audit we did not identify any deficiencies in internal control over compliance that we consider to be material weaknesses, as defined above. However, material weaknesses or significant deficiencies in internal control over compliance may exist that were not identified.

Our audit was not designed for the purpose of expressing an opinion on the effectiveness of internal control over compliance. Accordingly, no such opinion is expressed.

The purpose of this report on internal control over compliance is solely to describe the scope of our testing of internal control over compliance and the results of that testing based on the requirements of the Uniform Guidance. Accordingly, this report is not suitable for any other purpose.

Respectfully submitted,

andrison, Marx or Bohl, Ec.

Anderson, Marx & Bohl, P.C.

Corsicana, Texas November 13, 2023

SCHEDULE OF FINDINGS AND QUESTIONED COSTS FOR THE YEAR ENDED AUGUST 31, 2023

1.6					
A. St	mmary of Auditors' Results				
1.	Financial Statements				
	Type of auditors' report issued:		Unmodified		
	Internal control over financial reporting	g:			
	One or more material weaknesse	es identified?	Yes	X	No
	One or more significant deficienc are not considered to be material		Yes	_X	None Reported
	Noncompliance material to financial statements noted?		Yes	X	No
2.	Federal Awards				
	Internal control over major programs:				
	One or more material weaknesse	Yes	X	No	
	One or more significant deficienc are not considered to be material	Yes	X	None Reported	
	Type of auditors' report issued on commajor programs:	Unmodified			
	Version of compliance supplement use	May 2023			
	Any audit findings disclosed that are re reported in accordance with Title 2 U Federal Regulations (CFR) Part 200,	Yes	X	No	
	Identification of major programs:				
	Assistance Listing Number(s)	Name of Federal P	rogram or Cluster		
	84.425	Funds			
	Dollar threshold used to distinguish be type A and type B programs:	etween	\$750.000		
	Auditee qualified as low-risk auditee?		X Yes		No

- B. Financial Statement Findings NONE
- C. Federal Award Findings and Questioned Costs NONE

SUMMARY SCHEDULE OF PRIOR AUDIT FINDINGS FOR THE YEAR ENDED AUGUST 31, 2023

		Management's Explanation
Finding/Recommendation	Current Status	If Not Implemented
ACC - 0.50 - 50		

CORRECTIVE ACTION PLAN FOR THE YEAR ENDED AUGUST 31, 2023

No findings reported, so no corrective action required.

BULLARD INDEPENDENT SCHOOL DISTRICT SCHEDULE OF EXPENDITURES OF FEDERAL AWARDS FOR THE YEAR ENDED AUGUST 31, 2023

EXHIBIT K-1 Page 1 of 2

(1)	(2)	(2A)		(3)
Federal Grantor/ Pass-Through Grantor/ Program or Cluster Title	Federal ALN Number	Pass- Through Entity Identifying Number	Passed Through to Subrecipients	Federal Expenditures
CHILD NUTRITION CLUSTER:				
U. S. Department of Agriculture Passed Through Texas Department of Agriculture: School Breakfast Program	10.553	212-902	\$ -	\$ 128,704
National School Lunch Program National School Lunch Program National School Lunch Program (Non-cash) Total ALN Number 10.555 Total Passed Through Texas Department of Agriculture Total U. S. Department of Agriculture Total Child Nutrition Cluster	10.555 10.555 10.555	212-902 212-902 212-902		95,449 452,030 163,510 710,989 839,693 839,693 839,693
SPECIAL EDUCATION (IDEA) CLUSTER:				
U. S. Department of Education Passed Through State Department of Education: IDEA-Part B, Formula IDEA-Part B, Formula IDEA-Part B, Discretionary Total ALN Number 84.027a	84.027a 84.027a 84.027a	246600012129026000 236600012129026000 66002306		47,975 413,298 38,035 499,308
COVID-19 IDEA-Pt B, Formula-Amer. Rescue Plan Act of 2021 Total ALN Number 84.027x	84.027x	225350022129025000		66,649 66,649
IDEA-Part B, Preschool Total ALN Number 84.173a	84.173a	236610012129026000	( e	2,231 2,231
COVID-19 IDEA-Pt B, Preschool-Amer. Rescue Plan Act of 202 Total ALN Number 84.173x Total Passed Through State Department of Education Total U. S. Department of Education Total Special Education (IDEA) Cluster	184.173x	225360022129025000	(40) (40) (44)	5,396 5,396 573,584 573,584 573,584
OTHER PROGRAMS:				
U. S. Department of Education  Passed Through State Department of Education:  ESEA Title I Part A - Improving Basic Programs  ESEA Title I Part A - Improving Basic Programs  Total ALN Number 84.010a	84.010a 84.010a	24610101212902 23610101212902		24,527 286,576 311,103
Career and Technical Education - Basic Grant Total ALN Number 84,048a	84.048a	23420006212902	-	22,437 22,437
ESEA Title II, Part A-Teacher & Principal Training & Recruiting ESEA Title II, Part A-Teacher & Principal Training & Recruiting ESEA Title II, Part A-Teacher & Principal Training & Recruiting Total ALN Number 84.367a	84.367a 84.367a 84.367a	22694501212902 24694501212902 23694501212902		531 6,111 62,356 68,998

# **BULLARD INDEPENDENT SCHOOL DISTRICT**

SCHEDULE OF EXPENDITURES OF FEDERAL AWARDS FOR THE YEAR ENDED AUGUST 31, 2023

EXHIBIT K-1 Page 2 of 2

(1)	(2)	(2A)				(3)
Federal Grantor/ Pass-Through Grantor/ Program or Cluster Title	Federal ALN Number	Pass- Through Entity Identifying Number	T	Passed hrough to obrecipients	E	Federal Expenditures
Title IV, Part A, Subpart 1	84.424a	23680101212902	\$	Δ	\$	28,219
Total ALN Number 84.424a				н	_	28,219
COVID-19 ESSER Fund II of the CRRSA Act	84.425d	21521001212902		4		466,504
Total ALN Number 84.425d				44		466,504
COVID-19 ESSER Fund III of the Amer. Rescue Plan Act of 2	02184.425u	21528001212902		70		906,552
Total ALN Number 84.425u				**		906,552
Total Passed Through State Department of Education				44		1,803,813
Total U. S. Department of Education						1,803,813
Federal Communications Commission Direct Programs:						
Emergency Connectivity Fund Program	32.009	( A)		54		20,000
Total Direct Programs				900		20,000
Total Federal Communications Commission						20,000
TOTAL EXPENDITURES OF FEDERAL AWARDS			\$		\$	3,237,090

The accompanying notes are an integral part of this schedule.

# BULLARD INDEPENDENT SCHOOL DISTRICT

NOTES TO THE SCHEDULE OF EXPENDITURES OF FEDERAL AWARDS FOR THE YEAR ENDED AUGUST 31, 2023

#### Basis of Presentation

The accompanying schedule of expenditures of federal awards ("the Schedule") includes the federal grant activity of Bullard Independent School District. The information in the Schedule is presented in accordance with the requirements of Title 2 U.S. Code of Federal Regulations (CFR) Part 200 Uniform Administrative Requirements, Cost Principles, and Audit Requirements for Federal Awards ("Uniform Guidance"). Therefore, some amounts may differ from amounts presented in, or used in the preparation of, the basic financial statements.

## Summary of Significant Accounting Policies

Expenditures reported on the Schedule are reported on the modified accrual basis of accounting. These expenditures are recognized following the cost principles contained in the Uniform Guidance, wherein certain types of expenditures are not allowable or are limited as to reimbursement. Negative amounts shown on the Schedule, if any, represent adjustments or credits made in the normal course of business to amounts reported as expenditures in prior years.

Bullard Independent School District has elected not to use the 10-percent de minimis indirect cost rate allowed under the Uniform Guidance.

Reconciliation of federal awards:

Exhibit C-2 federal amounts	\$ 3,515,825
Less: Student Health and Related Services (not applicable for SEFA)	(278,735)
Total expenditures of federal awards per SEFA	\$ 3,237,090



BULLARD INDEPENDENT SCHOOL DISTRICT SCHEDULE OF REQUIRED RESPONSES TO SELECTED SCHOOL FIRST INDICATORS AS OF AUGUST 31, 2023

Dat Cont Code	ol	Responses
SF	Was there an unmodified opinion in the Annual Financial Report on the financial statements as a whole?	Yes
SF	Were there any disclosures in the Annual Financial Report and/or other sources of information concerning nonpayment of any terms of any debt agreement at fiscal year-end?	No
SF	Did the school district make timely payments to the Teacher Retirement System (TRS), Texas Workforce Commission (TWC), Internal Revenue Service (IRS), and other government agencies? (If the school district was issued a warrant hold and the warrant hold was not cleared within 30 days from the date the warrant hold was issued, the school district is considered to not have made timely payments.)	Yes
	Payments to the TRS and TWC are considered timely if a warrant hold that was issued in connection to the untimely payment was cleared within 30 daysfrom the date the warrant hold was issued.	
	Payments to the IRS are considered timely if a penalty or delinquent payment notice was cleared within 30 days from the date the notice was issued.	
SF4	Was the school district issued a warrant hold? Even if the issue surrounding the initial warrant hold was resolved and cleared within 30 days, the school district is considered to have been issued a warrant hold.	No
SF	Did the Annual Financial Report disclose any instances of material weaknesses in internal controls over financial reporting and compliance for local, state or federal funds?	No
SF	Was there any disclosure in the Annual Financial Report of material noncompliance for grants, contracts and laws related to local, state, or federal funds?	No
SF7	Did the school district post the required financial information on its website in accordance with Government Code, Local Government code, Texas Education Code, Texas Administrative Code and other statutes, laws and rules that were in effect at the school district's fiscal year-end?	Yes
SF8	Did the school board members discuss the school district's property values at a board meeting within 120 days before the school district adopted its budget?	Yes
SF9	Total accumulated accretion on CABs included in government-wide financial statements at fiscal year-end	\$ 294,063

# APPENDIX E

THE PERMANENT SCHOOL FUND GUARANTEE PROGRAM



#### THE PERMANENT SCHOOL FUND GUARANTEE PROGRAM

This disclosure statement provides information relating to the program (the "Guarantee Program") administered by the Texas Education Agency (the "TEA") with respect to the Texas Permanent School Fund guarantee of tax-supported bonds issued by Texas school districts and the guarantee of revenue bonds issued by or for the benefit of Texas charter districts. The Guarantee Program was authorized by an amendment to the Texas Constitution in 1983 and is governed by Subchapter C of Chapter 45 of the Texas Education Code, as amended (the "Act"). While the Guarantee Program applies to bonds issued by or for both school districts and charter districts, as described below, the Act and the program rules for the two types of districts have some districtions. For convenience of description and reference, those aspects of the Guarantee Program that are applicable to school district bonds and to charter district bonds are referred to herein as the "School District Bond Guarantee Program" and the "Charter District Bond Guarantee Program," respectively.

Some of the information contained in this Section may include projections or other forward- looking statements regarding future events or the future financial performance of the Texas Permanent School Fund (the "PSF" or the "Fund"). Actual results may differ materially from those contained in any such projections or forward-looking statements.

During the 87th Regular Session of the Texas Legislature (the "87th Regular Session"), which concluded on May 31, 2021, Senate Bill 1232 ("SB 1232") was enacted and became effective on September 1, 2021. SB 1232 provided for a variety of changes to the operations and management of the Fund, including the creation of the Permanent School Fund Corporation (the "PSF Corporation"), and the delegation of responsibility to manage the portion of the Fund previously under the management supervision of the State Board of Education (the "SBOE") to the PSF Corporation. SB 1232 also required changes with respect to the management of certain investments previously made at the discretion of the Texas School Land Board (the "SLB"), including limiting the types of investments that may be made by the SLB and mandating the transfer of cash and certain other investment properties from the SLB to the PSF Corporation.

The regular session of the 88th Texas Legislature (the "Legislature") was held from January 10, 2023, to May 29, 2023. As of the date of this disclosure, there have been four special sessions held, with the fourth special session ending December 5, 2023. The Texas Governor may call one or more additional special sessions. During this time, the Legislature may enact laws that materially change current law as it relates to the Guarantee Program, the TEA, the SBOE, the Act, the PSF Corporation, and Texas school finance generally. No representation is made regarding any actions the Legislature has taken or may take, but the TEA, SBOE, and PSF Corporation monitor and analyze legislation for any developments applicable thereto.

#### **History and Purpose**

The PSF supports the State's public school system in two major ways: distributions to the constitutionally established Available School Fund (the "ASF"), as described below, and the guarantee of school district and charter district issued bonds through the Guarantee Program. The PSF was created in 1845 and received its first significant funding with a \$2,000,000 appropriation by the Legislature in 1854 expressly for the benefit of the public schools of Texas, with the sole purpose of assisting in the funding of public education for present and future generations. The Constitution of 1876 described that the PSF would be "permanent," and stipulated that certain lands and all proceeds from the sale of these lands should also constitute the PSF. Additional acts later gave more public domain land and rights to the PSF. In 1953, the U.S. Congress passed the Submerged Lands Act that relinquished to coastal states all rights of the U.S. navigable waters within state boundaries. If the State, by law, had set a larger boundary prior to or at the time of admission to the Union, or if the boundary had been approved by Congress, then the larger boundary applied. After three years of litigation (1957-1960), the U.S. Supreme Court on May 31, 1960, affirmed Texas' historic three marine leagues (10.35 miles) seaward boundary. Texas proved its submerged lands property rights to three leagues into the Gulf of Mexico by citing historic laws and treaties dating back to 1836. All lands lying within that limit belong to the PSF. The proceeds from the sale and the mineral-related rental of these lands, including bonuses, delay rentals and royalty payments, become the corpus of the Fund. Prior to the approval by the voters of the State of an amendment to the constitutional Amendment"), and which is further described below, only the income produced by the PSF could be used to complement taxes in financing public education, which primarily consisted of income from securities, capital gains from securities transactions, and produced by Fu

On November 8, 1983, the voters of the State approved a constitutional amendment that provides for the guarantee by the PSF of bonds issued by school districts. On approval by the State Commissioner of Education (the "Education Commissioner"), bonds properly issued by a school district are fully guaranteed by the PSF. See "The School District Bond Guarantee Program."

In 2011, legislation was enacted that established the Charter District Bond Guarantee Program as a new component of the Guarantee Program. That legislation authorized the use of the PSF to guarantee revenue bonds issued by or for the benefit of certain open-enrollment charter schools that are designated as "charter districts" by the Education Commissioner. On approval by the Education Commissioner, bonds properly issued by a charter district participating in the Guarantee Program are fully guaranteed by the PSF. The Charter District Bond Guarantee Program became effective on March 3, 2014. See "The Charter District Bond Guarantee Program."

State law also permits charter schools to be chartered and operated by school districts and other political subdivisions, but bond financing of facilities for school district-operated charter schools is subject to the School District Bond Guarantee Program, not the Charter District Bond Guarantee Program.

While the School District Bond Guarantee Program and the Charter District Bond Guarantee Program relate to different types of bonds issued for different types of Texas public schools, and have different program regulations and requirements, a bond guaranteed under either part of the Guarantee Program has the same effect with respect to the guarantee obligation of the Fund thereto, and all guaranteed bonds are aggregated for purposes of determining the capacity of the Guarantee Program (see "Capacity Limits for the Guarantee Program"). The Charter District Bond Guarantee Program as enacted by State law has not been

reviewed by any court, nor has the Texas Attorney General (the "Attorney General") been requested to issue an opinion, with respect to its constitutional validity.

Audited financial information for the PSF is provided annually through the PSF Corporation's Annual Comprehensive Financial Report (the "Annual Report"), which is filed with the Municipal Securities Rulemaking Board ("MSRB"). Due to the establishment of the PSF Corporation, the most recent financial statements include several restatements related thereto. The SLB's land and real assets investment operations, which are part of the PSF as described below, are also included in the annual financial report of the Texas General Land Office (the "GLO") that is included in the annual comprehensive report of the State of Texas. The Annual Report includes the Message of the Chief Executive Officer of the PSF Corporation (the "Message") and the Management's Discussion and Analysis ("MD&A"). The Annual Report for the year ended August 31, 2023, as filed with the MSRB in accordance with the PSF undertaking and agreement made in accordance with Rule 15c2-12 ("Rule 15c2-12") of the United States Securities and Exchange Commission (the "SEC"), as described below, is hereby incorporated by reference into this disclosure. Information included herein for the year ended August 31, 2023, is derived from the audited financial statements of the PSF, which are included in the Annual Report as it is filed and posted. Reference is made to the Annual Report for the complete Message and MD&A for the year ended August 31, 2023, and for a description of the financial results of the PSF for the year ended August 31, 2023, the most recent year for which audited financial information regarding the Fund is available. The 2023 Annual Report speaks only as of its date and the TEA has not obligated itself to update the 2023 Annual Report or any other Annual Report. The PSF Corporation posts (i) each Annual Report, which includes statistical data regarding the Fund as of the close of each fiscal year, (ii) the most recent disclosure for the Guarantee Program, (iii) the PSF Corporation's Investment Policy Statement (the "IPS"), and (iv) monthly updates with respect to the capacity of the Guarantee Program (collectively, the "Web Site Materials") on the PSF Corporation's web site at https://texaspsf.org/bond-guarantee-program/ and with the MSRB at www.emma.msrb.org. Such monthly updates regarding the Guarantee Program are also incorporated herein and made a part hereof for all purposes. In addition to the Web Site Materials, the Fund is required to make quarterly filings with the SEC under Section 13(f) of the Securities Exchange Act of 1934. Such filings, which consist of a list of the Fund's holdings of securities specified in Section 13(f), including exchange-traded (e.g., NYSE) or NASDAQ-quoted stocks, equity options and warrants, shares of closed-end investment companies and certain convertible debt securities, are available from the SEC at www.sec.gov/edgar. A list of the Fund's equity and fixed income holdings as of August 31 of each year is posted to the PSF Corporation's web site and filed with the MSRB. Such list excludes holdings in the Fund's securities lending program. Such list, as filed, is incorporated herein and made a part hereof for all purposes.

#### Management and Administration of the Fund

The Texas Constitution and applicable statutes delegate to the SBOE and the PSF Corporation the authority and responsibility for investment of the PSF's financial assets. The SBOE consists of 15 members who are elected by territorial districts in the State to four-year terms of office. The PSF Corporation is a special-purpose governmental corporation and instrumentality of the State entitled to sovereign immunity, and is governed by a nine-member board of directors (the "PSFC Board"), which consists of five members of the SBOE, the Land Commissioner, and three appointed members who have substantial background and expertise in investments and asset management, with one member being appointed by the Land Commissioner and the other two appointed by the Governor with confirmation by the Senate.

The PSF's non-financial real assets, including land, mineral and royalty interests, and individual real estate holdings, are held by the GLO and managed by the SLB. The SLB is required to send PSF mineral and royalty revenues to the PSF Corporation for investment, less amounts specified by appropriation to be retained by the SLB.

The Texas Constitution provides that the Fund shall be managed though the exercise of the judgment and care under the circumstances then prevailing which persons of ordinary prudence, discretion, and intelligence exercise in the management of their own affairs, not in regard to speculation, but in regard to the permanent disposition of their funds, considering the probable income therefrom as well as the probable safety of their capital (the "Prudent Person Standard"). In accordance with the Texas Constitution, the SBOE views the PSF as a perpetual endowment, and the Fund is managed as an endowment fund with a long-term investment horizon. For a detailed description of the PSFC Board's investment objectives, as well as a description of the PSFC's roles and responsibilities in managing and administering the fund, see the IPS (available on the PSF Corporation's website).

As described below, the Total Return Constitutional Amendment restricts the annual pay-out from the Fund to both (i) 6% of the average of the market value of the Fund, excluding real property, on the last day of each of the sixteen State fiscal quarters preceding the Regular Session of the Legislature that begins before that State fiscal biennium, and (ii) the total-return on all investment assets of the Fund over a rolling ten-year period.

By law, the Education Commissioner is appointed by the Governor, with Senate confirmation, and assists the SBOE, but the Education Commissioner can neither be hired nor dismissed by the SBOE. The PSF Corporation has also engaged outside counsel to advise it as to its duties with respect to the Fund, including specific actions regarding the investment of the PSF to ensure compliance with fiduciary standards, and to provide transactional advice in connection with the investment of Fund assets in non-traditional investments. TEA's General Counsel provides legal advice to the SBOE but will not provide legal advice directly to the PSF Corporation.

The Total Return Constitutional Amendment shifted administrative costs of the Fund from the ASF to the PSF, providing that expenses of managing the PSF are to be paid "by appropriation" from the PSF. In January 2005, the Attorney General issued a legal opinion, Op. Tex. Att'y Gen. No. GA-0293 (2005), stating that the Total Return Constitutional Amendment does not require the SBOE to pay from such appropriated PSF funds the indirect management costs deducted from the assets of a mutual fund or other investment company in which PSF funds have been invested.

The Act requires that the Education Commissioner prepare, and the SBOE approve, an annual status report on the Guarantee Program (which is included in the Annual Report). The State Auditor audits the financial statements of the PSF, which are separate from other financial statements of the State. Additionally, not less than once each year, the PSFC Board must submit an audit

report to the Legislative Budget Board ("LBB") regarding the operations of the PSF Corporation. The PSF Corporation may contract with a certified public accountant or the State Auditor to conduct an independent audit of the operations of the PSF Corporation, but such authorization does not affect the State Auditor's authority to conduct an audit of the PSF Corporation in accordance with State laws.

With respect to the 2024-2025 State biennium, and for subsequent biennia, the PSF Corporation is required to submit a legislative appropriations request ("LAR") to the LBB and the Office of the Governor that details a request for appropriation of funds to enable the PSF Corporation to carry out its responsibilities for the investment management of the Fund. The requested funding, budget structure, and riders are sufficient to fully support all operations of the PSF Corporation in state fiscal years 2024 and 2025. As described therein, the LAR is designed to provide the PSF Corporation with the ability to operate as a stand-alone state entity in the State budget while retaining the flexibility to fulfill its fiduciary duty and provide oversight and transparency to the Legislature and Governor.

#### The Total Return Constitutional Amendment

The Total Return Constitutional Amendment requires that PSF distributions to the ASF be determined using a "total-return-based" that provides that the total amount distributed from the Fund to the ASF: (1) in each year of a State fiscal biennium must be an amount that is not more than 6% of the average of the market value of the Fund, excluding real property (the "Distribution Rate"), on the last day of each of the sixteen State fiscal quarters preceding the Regular Session of the Legislature that begins before that State fiscal biennium, in accordance with the rate adopted by: (a) a vote of two-thirds of the total membership of the SBOE, taken before the Regular Session of the Legislature convenes or (b) the Legislature by general law or appropriation, if the SBOE does not adopt a rate as provided by clause (a); and (2) over the ten-year period consisting of the current State fiscal year and the nine preceding State fiscal years may not exceed the total return on all investment assets of the Fund over the same ten-year period (the "Ten Year Total Return"). In April 2009, the Attorney General issued a legal opinion, Op. Tex. Att'y Gen. No. GA-0707 (2009) ("GA-0707"), with regard to certain matters pertaining to the Distribution Rate and the determination of the Ten Year Total Return. In GA-0707 the Attorney General opined, among other advice, that (i) the Ten Year Total Return should be calculated on an annual basis, (ii) a contingency plan adopted by the SBOE, to permit monthly transfers equal in aggregate to the annual Distribution Rate to be halted and subsequently made up if such transfers temporarily exceed the Ten Year Total Return, is not prohibited by State law, provided that such contingency plan applies only within a fiscal year time basis, not on a biennium basis, and (iii) the amount distributed from the Fund in a fiscal year may not exceed 6% of the average of the market value of the Fund or the Ten Year Total Return. In accordance with GA-0707, in the event that the Ten Year Total Return is exceed

In determining the Distribution Rate, the SBOE has adopted the goal of maximizing the amount distributed from the Fund in a manner designed to preserve "intergenerational equity." The definition of intergenerational equity that the SBOE has generally followed is the maintenance of purchasing power to ensure that endowment spending keeps pace with inflation, with the ultimate goal being to ensure that current and future generations are given equal levels of purchasing power in real terms. In making this determination, the SBOE takes into account various considerations, and relies upon PSF Corporation and TEA staff and external investment consultants, which undertake analysis for long-term projection periods that includes certain assumptions. Among the assumptions used in the analysis are a projected rate of growth of student enrollment State-wide, the projected contributions and expenses of the Fund, projected returns in the capital markets and a projected inflation rate.

The Texas Constitution also provides authority to the GLO or another entity (described in statute as the SLB or the PSF Corporation) that has responsibility for the management of revenues derived from land or other properties of the PSF to determine whether to transfer an amount each year to the ASF from the revenue derived during the current year from such land or properties. The Texas Constitution limits the maximum transfer to the ASF to \$600 million in each year from the revenue derived during that year from the PSF from the GLO, the SBOE or another entity to the extent such entity has the responsibility for the management of revenues derived from such land or other properties. Any amount transferred to the ASF pursuant to this constitutional provision is excluded from the 6% Distribution Rate limitation applicable to SBOE transfers.

The following table shows amounts distributed to the ASF from the portions of the Fund administered by the SBOE (the "PSF(SBOE)"), the PSF Corporation (the "PSF(CORP)"), and the SLB (the "PSF(SLB)").

#### Annual Distributions to the Available School Fund<sup>1</sup>

Fiscal Year Ending	<u>2014</u>	<u>201</u> 5	<u>2016</u>	<u>2017</u>	<u>2018</u>	<u>2019</u>	<u>2020</u>	<u>2021</u>	<u>2022</u>	<b>2023</b> <sup>2</sup>
PSF(CORP) Distribution	\$ -	\$ -	\$ -	\$ -	\$ -	\$ -	\$ -	\$ -	\$ -	\$ 2,076
PSF(SBOE) Distribution	839	839	1,056	1,056	1,236	1,236	1,102	1,102	1,731	-
PSF(SLB) Distribution	0	0	0	0	0	300	600	$600^{3}$	415	115
Per Student Distribution	175	173	215	212	247	306	347	341	432	440

<sup>&</sup>lt;sup>1</sup> In millions of dollars. Source: Annual Report for year ended August 31, 2023.

<sup>&</sup>lt;sup>2</sup> Reflects the first fiscal year in which distributions were made by the PSF Corporation.

<sup>&</sup>lt;sup>3</sup> In September 2020, the SBOE approved a special, one-time transfer of \$300 million from the portion of the PSF managed by the SBOE to the portion of the PSF managed by the SLB, which amount is to be transferred to the ASF by the SLB in fiscal year

2021. In approving the special transfer, the SBOE determined that the transfer was in the best interest of the PSF due to the historic nature of the public health and economic circumstances resulting from the COVID-19 pandemic and its impact on the school children of Texas.

In November 2022, the SBOE approved a \$3.1 billion distribution to the ASF for State fiscal biennium 2024-2025. In making its determination of the 2024-2025 Distribution Rate, the SBOE took into account the announced planned distribution to the ASF by the SLB of \$1.2 billion for the biennium.

Efforts to achieve the intergenerational equity objective, as described above, result in changes in the Distribution Rate for each biennial period. The following table sets forth the Distribution Rates announced by the SBOE in the fall of each even-numbered year to be applicable for the following biennium.

<u>State Fiscal Biennium</u> 2008-09 2010-11 2012-13 2014-15 2016-17 2018-19 2020-21 2022-23 2024-25 SBOE Distribution Rate<sup>1</sup> 3.5% 2.5% 4.2% 3.3% 3.5% 3.7% 2.974% 4.18% 3.32%<sup>2</sup>

- <sup>1</sup> Includes only distributions made to the ASF by the SBOE; see the immediately preceding table for amounts of direct SLB distributions to the ASF. In addition, the SLB approved transfers of \$600 million per year directly to the ASF for fiscal biennium 2024-25.
- <sup>2</sup> The distribution rate approved by the SBOE for fiscal biennium 2024-25 was based on a number of assumptions, including a mid- to long-term expected return rate for the Fund of 6.35% and a rate of inflation measured by the consumer price index of 2.70% according to the policy adopted by the SBOE in June 2022.

#### **PSF Corporation Strategic Asset Allocation**

The PSFC Board sets the asset allocation policy for the Fund, including determining the available asset classes for investment and approving target percentages and ranges for allocation to each asset class, with the goal of delivering a long-term risk adjusted return through all economic and market environments. Effective January 1, 2023, the IPS includes a combined asset allocation for all Fund assets (consisting of assets transferred for management to the PSF Corporation from the SBOE and the SLB). The IPS provides that the Fund's investment objectives are as follows:

- Generate distributions for the benefit of public schools in Texas;
- Maintain the purchasing power of the Fund, after spending and inflation, in order to maintain intergenerational equity with respect to distributions from the Fund;
- Provide a maximum level of return consistent with prudent risk levels, while maintaining sufficient liquidity needed to support Fund obligations; and
- Maintain a AAA credit rating, as assigned by a nationally recognized securities rating organization.

The table below sets forth the current asset allocation of the Fund that was adopted February 2024 (which is subject to change from time to time):

	Strategic Asset	Range		
Asset Class	Allocation	Min	Max	
Cash	2.0%	0.0%	7.0%	
Core Bonds	10.0%	5.0%	15.0%	
High Yield	2.0%	0.0%	7.0%	
Bank Loans	4.0%	0.0%	9.0%	
Treasury Inflation Protected Securities	2.0%	0.0%	7.0%	
Large Cap Equity	14.0%	9.0%	19.0%	
Small/Mid-Cap Equity	6.0%	1.0%	11.0%	
Non-US Developed Equity	7.0%	2.0%	12.0%	
Absolute Return	3.0%	0.0%	8.0%	
Real Estate	12.0%	7.0%	17.0%	
Private Equity	20.0%	10.0%	30.0%	
Private Credit	8.0%	3.0%	13.0%	
Natural Resources	5.0%	0.0%	10.0%	
Infrastructure	5.0%	0.0%	10.0%	

The table below sets forth the comparative investments of the PSF for the fiscal years ending August 31, 2022 and 2023, as set forth in the Annual Report for the 2023 fiscal year. As of January 1, 2023, the assets of the PSF(SBOE) and the PSF (SLB) were generally combined (referred to herein as the PSF(CORP)) for investment management and accounting purposes.

Fair Value (in millions) August 31, 2023 and 2022

	August 31,	August 31,	Amount of Increas	Percent
ASSET CLASS EQUITY	<u>2023</u>	<u>2022</u>	e <u>(Decrease)</u>	<u>Change</u>
Domestic Small Cap	\$ 2,975.1	\$ 2,858.4	\$ 116.7	4.1%
Domestic Large Cap	7,896.5	φ 2,000. <del>4</del> 6,402.1	1,494.4	23.3%
Total Domestic Equity	10,871.6	9,260.5	1,611.1	17.4%
International Equity	<u>7,945.5</u>	<u>7,197.9</u>	<u>747.6</u>	10.4%
TOTAL EQUITY	18,817.1	16,458.4	2,358.7	14.3%
FIXED INCOME				
Domestic Fixed Income	5,563.7	5,867.5	(303.8)	-5.2%
U.S. Treasuries	937.5	1,140.2	(202.7)	-17.8%
High Yield Bonds	1,231.6	1,142.5	` <u>89.1</u>	7.8%
Emerging Market Debt	869.7	<u>1,190.9</u>	(321.2)	<u>-27.0%</u>
TOTAL FIXED INCOME	8,602.5	9,341.1	(738.6)	-7.9%
ALTERNATIVE INVESTMENTS				
Absolute Return	3,175.8	2,932.3	243.5	8.3%
Real Estate	6,525.2	6,286.9	238.3	3.8%
Private Equity	8,400.7	7,933.1	467.6	5.9%
Emerging Manager Program	134.5	29.9	104.6	349.8%
Real Return	1,663.7	1,620.3	43.4	2.7%
Real Assets	4,712.1	<u>4,341.3</u>	370.8	<u>8.5%</u>
TOT ALT INVESTMENTS	24,612.0	23,143.8	1,468.2	6.3%
UNALLOCATED CASH TOTAL	<u>348.2</u>	<u>231.7</u>	<u>116.5</u>	<u>50.3%</u>
PSF(CORP) INVESTMENTS	\$ 52,379.8	\$ 49,175.0	\$ 3,204.8	6.5%

Source: Annual Report for year ended August 31, 2023.

The table below sets forth the investments of the PSF(SLB) for the year ended August 31, 2023.

# Investment Schedule - PSF(SLB)<sup>1</sup>

# Fair Value (in millions) August 31, 2023

Investment Type Investments in Real	As of <u>8-31-23</u>	
Assets		
Sovereign Lands	\$ 276.14	
Discretionary Internal Investments	264.32	
Other Lands	167.97	
Minerals (2), (3)	<u>5,435.62</u>	(6)
Total Investments <sup>(4)</sup>	6,144.05	
Cash in State Treasury (5)	508.38	
Total Investments & Cash in State		
Treasury	\$ 6,652.44	

<sup>&</sup>lt;sup>1</sup>Unaudited figures from Table 5 in the FY 2023 Unaudited Annual Financial Report of the Texas General Land Office and Veterans Land Board.

- <sup>2</sup> Historical Cost of investments at August 31, 2023 was: Sovereign Lands \$838,776.71; Discretionary Internal Investments \$129,728,504.04; Other Lands \$38,241,863.70; and Minerals \$13,437,063.73.
- <sup>3</sup> Includes an estimated 1,000,000.00 acres in freshwater rivers.
- <sup>4</sup> Includes an estimated 1,747,600.00 in excess acreage.
- <sup>5</sup> Cash in State Treasury is managed by the Treasury Operations Division of the Comptroller of Public Accounts of the State of Texas.
- <sup>6</sup> Future Net Revenues discounted at 10% and then adjusted for risk factors. A mineral reserve report is prepared annually by external third-party petroleum engineers.

The asset allocation of the Fund's financial assets portfolio is subject to change by the PSF Corporation from time to time based upon a number of factors, including recommendations to the PSF Corporation made by internal investment staff and external consultants. Fund performance may also be affected by factors other than asset allocation, including, without limitation, the general performance of the securities markets and other capital markets in the United States and abroad, which may be affected by different levels of economic activity; decisions of political officeholders; significant adverse weather events; development of hostilities in and among nations; cybersecurity threats and events; changes in international trade policies or practices; application of the Prudent Person Standard, which may eliminate certain investment opportunities for the Fund; management fees paid to external managers and embedded management fees for some fund investments; and PSF operational limitations impacted by Texas law or legislative appropriation. The Guarantee Program could also be impacted by changes in State or federal law or regulations or the implementation of new accounting standards.

#### The School District Bond Guarantee Program

The School District Bond Guarantee Program requires an application be made by a school district to the Education Commissioner for a guarantee of its bonds. If the conditions for the School District Bond Guarantee Program are satisfied, the guarantee becomes effective upon approval of the bonds by the Attorney General and remains in effect until the guaranteed bonds are paid or defeased, by a refunding or otherwise.

In the event of default, holders of guaranteed school district bonds will receive all payments due from the corpus of the PSF. Following a determination that a school district will be or is unable to pay maturing or matured principal or interest on any guaranteed bond, the Act requires the school district to notify the Education Commissioner not later than the fifth day before the stated maturity date of such bond or interest payment. Immediately following receipt of such notice, the Education Commissioner must cause to be transferred from the appropriate account in the PSF to the Paying Agent/Registrar an amount necessary to pay the maturing or matured principal and interest. Upon receipt of funds for payment of such principal or interest, the Paying Agent/Registrar must pay the amount due and forward the canceled bond or evidence of payment of the interest to the State Comptroller of Public Accounts (the "Comptroller"). The Education Commissioner will instruct the Comptroller to withhold the amount paid, plus interest, from the first State money payable to the school district. The amount withheld pursuant to this funding "intercept" feature will be deposited to the credit of the PSF. The Comptroller must hold such canceled bond or evidence of payment of the interest on behalf of the PSF. Following full reimbursement of such payment by the school district to the PSF with interest, the Comptroller will cancel the bond or evidence of payment of the interest and forward it to the school district. The Act permits the Education Commissioner to order a school district to set a tax rate sufficient to reimburse the PSF for any payments made with respect to guaranteed bonds, and also sufficient to pay future payments on guaranteed bonds, and provides certain enforcement mechanisms to the Education Commissioner, including the appointment of a board of managers or annexation of a defaulting school district to another school district.

If a school district fails to pay principal or interest on a bond as it is stated to mature, other amounts not due and payable are not accelerated and do not become due and payable by virtue of the district's default. The School District Bond Guarantee Program does not apply to the payment of principal and interest upon redemption of bonds, except upon mandatory sinking fund redemption, and does not apply to the obligation, if any, of a school district to pay a redemption premium on its guaranteed bonds. The guarantee applies to all matured interest on guaranteed school district bonds, whether the bonds were issued with a fixed or variable interest rate and whether the interest rate changes as a result of an interest reset provision or other bond order provision requiring an interest rate change. The guarantee does not extend to any obligation of a school district under any agreement with a third party relating to guaranteed bonds that is defined or described in State law as a "bond enhancement agreement" or a "credit agreement," unless the right to payment of such third party is directly as a result of such third party being a bondholder.

In the event that two or more payments are made from the PSF on behalf of a district, the Education Commissioner shall request the Attorney General to institute legal action to compel the district and its officers, agents and employees to comply with the duties required of them by law in respect to the payment of guaranteed bonds.

Generally, the regulations that govern the School District Bond Guarantee Program (the "SDBGP Rules") limit guarantees to certain types of notes and bonds, including, with respect to refunding bonds issued by school districts, a requirement that the bonds produce debt service savings. The SDBGP Rules include certain accreditation criteria for districts applying for a guarantee of their bonds, and limit guarantees to districts that have less than the amount of annual debt service per average daily attendance that represents the 90th percentile of annual debt service per average daily attendance for all school districts, but such limitation will not apply to school districts that have enrollment growth of at least 25% over the previous five school years. As noted, above, in connection with the Regulatory Recodification, the SDBGP Rules are now codified in the Texas Administrative Code at 19 TAC section 33.6 and are available at https://tea.texas.gov/finance-and- grants/state-funding/facilities-funding-and-standards/bond-guarantee-program.

#### The Charter District Bond Guarantee Program

The Charter District Bond Guarantee Program became effective March 3, 2014. The SBOE published final regulations in the Texas Register that provide for the administration of the Charter District Bond Guarantee Program (the "CDBGP Rules"). As noted,

above, in connection with the Regulatory Recodification, the CDBGP Rules are now codified at 19 TAC section 33.7 and are available at https://tea.texas.gov/finance-and-grants/state-funding/facilities-funding-and-standards/bond-guarantee-program.

The Charter District Bond Guarantee Program has been authorized through the enactment of amendments to the Act, which provide that a charter holder may make application to the Education Commissioner for designation as a "charter district" and for a guarantee by the PSF under the Act of bonds issued on behalf of a charter district by a non-profit corporation. If the conditions for the Charter District Bond Guarantee Program are satisfied, the guarantee becomes effective upon approval of the bonds by the Attorney General and remains in effect until the guaranteed bonds are paid or defeased, by a refunding or otherwise.

Pursuant to the CDBGP Rules, the Education Commissioner annually determines the ratio of charter district students to total public school students, for the 2024 fiscal year, the ratio is 7.69%. At February 26, 2024, there were 186 active open-enrollment charter schools in the State and there were 1,128 charter school campuses authorized under such charters, though as of such date, 212 of such campuses are not currently serving students for various reasons; therefore, there are 916 charter school campuses actively serving students in Texas. Section 12.101, Texas Education Code, limits the number of charters that the Education Commissioner may grant to a total number of 305 charters. While legislation limits the number of charters that may be granted, it does not limit the number of campuses that may operate under a particular charter. For information regarding the capacity of the Guarantee Program, see "Capacity Limits for the Guarantee Program." The Act provides that the Education Commissioner may not approve the guarantee of refunding or refinanced bonds under the Charter District Bond Guarantee Program in a total amount that exceeds one-half of the total amount available for the guarantee of charter district bonds under the Charter District Bond Guarantee Program.

In accordance with the Act, the Education Commissioner may not approve charter district bonds for guarantee if such guarantees will result in lower bond ratings for public school district bonds that are guaranteed under the School District Bond Guarantee Program. To be eligible for a guarantee, the Act provides that a charter district's bonds must be approved by the Attorney General, have an unenhanced investment grade rating from a nationally recognized investment rating firm, and satisfy a limited investigation conducted by the TEA.

The Charter District Bond Guarantee Program does not apply to the payment of principal and interest upon redemption of bonds, except upon mandatory sinking fund redemption, and does not apply to the obligation, if any, of a charter district to pay a redemption premium on its guaranteed bonds. The guarantee applies to all matured interest on guaranteed charter district bonds, whether the bonds were issued with a fixed or variable interest rate and whether the interest rate changes as a result of an interest reset provision or other bond resolution provision requiring an interest rate change. The guarantee does not extend to any obligation of a charter district under any agreement with a third party relating to guaranteed bonds that is defined or described in State law as a "bond enhancement agreement" or a "credit agreement," unless the right to payment of such third party is directly as a result of such third party being a bondholder.

In the event of default, holders of guaranteed charter district bonds will receive all payments due from the corpus of the PSF. Following a determination that a charter district will be or is unable to pay maturing or matured principal or interest on any guaranteed bond, the Act requires a charter district to notify the Education Commissioner not later than the fifth day before the stated maturity date of such bond or interest payment and provides that immediately following receipt of notice that a charter district will be or is unable to pay maturing or matured principal or interest on a guaranteed bond, the Education Commissioner is required to instruct the Comptroller to transfer from the Charter District Reserve Fund to the district's paying agent an amount necessary to pay the maturing or matured principal or interest. If money in the Charter District Reserve Fund is insufficient to pay the amount due on a bond for which a notice of default has been received, the Education Commissioner is required to instruct the Comptroller to transfer from the PSF to the district's paying agent the amount necessary to pay the balance of the unpaid maturing or matured principal or interest. If a total of two or more payments are made under the Charter District Bond Guarantee Program on charter district bonds and the Education Commissioner determines that the charter district is acting in bad faith under the program, the Education Commissioner may request the Attorney General to institute appropriate legal action to compel the charter district and its officers, agents, and employees to comply with the duties required of them by law in regard to the guaranteed bonds. As is the case with the School District Bond Guarantee Program, the Act provides a funding "intercept" feature that obligates the Education Commissioner to instruct the Comptroller to withhold the amount paid with respect to the Charter District Bond Guarantee Program, plus interest, from the first State money payable to a charter district that fails to make a

The CDBGP Rules provide that the PSF may be used to guarantee bonds issued for the acquisition, construction, repair, or renovation of an educational facility for an open-enrollment charter holder and equipping real property of an open-enrollment charter school and/or to refinance promissory notes executed by an open-enrollment charter school, each in an amount in excess of \$500,000 the proceeds of which loans were used for a purpose described above (so-called new money bonds) or for refinancing bonds previously issued for the charter school that were approved by the Attorney General (so-called refunding bonds). Refunding bonds may not be guaranteed under the Charter District Bond Guarantee Program if they do not result in a present value savings to the charter holder.

The CDBGP Rules provide that an open-enrollment charter holder applying for charter district designation and a guarantee of its bonds under the Charter District Bond Guarantee Program satisfy various provisions of the regulations, including the following: It must (i) have operated at least one open-enrollment charter school with enrolled students in the State for at least three years; (ii) agree that the bonded indebtedness for which the guarantee is sought will be undertaken as an obligation of all entities under common control of the open-enrollment charter holder, and that all such entities will be liable for the obligation if the open-enrollment charter holder defaults on the bonded indebtedness, provided, however, that an entity that does not operate a charter school in Texas is subject to this provision only to the extent it has received state funds from the open-enrollment charter holder; (iii) have had completed for the past three years an audit for each such year that included unqualified or unmodified audit opinions; and (iv) have received an investment grade credit rating within the last year. Upon receipt of an application for guarantee under the Charter District Bond Guarantee Program, the Education Commissioner is required to conduct an investigation into the financial status of the applicant charter district and of the accreditation status of all open-enrollment charter schools operated under

the charter, within the scope set forth in the CDBGP Rules. Such financial investigation must establish that an applying charter district has a historical debt service coverage ratio, based on annual debt service, of at least 1.1 for the most recently completed fiscal year, and a projected debt service coverage ratio, based on projected revenues and expenses and maximum annual debt service, of at least 1.2. The failure of an open- enrollment charter holder to comply with the Act or the applicable regulations, including by making any material misrepresentations in the charter holder's application for charter district designation or guarantee under the Charter District Bond Guarantee Program, constitutes a material violation of the open-enrollment charter holder's charter.

From time to time, TEA has limited new guarantees under the Charter District Bond Guarantee Program to conform to capacity limits specified by the Act. The Charter District Bond Guarantee Program Capacity (the "CDBGP Capacity") is made available from the capacity of the Guarantee Program but is not reserved exclusively for the Charter District Bond Guarantee Program. See "Capacity Limits for the Guarantee Program." Other factors that could increase the CDBGP Capacity include Fund investment performance, future increases in the Guarantee Program multiplier, changes in State law that govern the calculation of the CDBGP Capacity, as described below, changes in State or federal law or regulations related to the Guarantee Program limit, growth in the relative percentage of students enrolled in open-enrollment charter schools to the total State scholastic census, legislative and administrative changes in funding for charter districts, changes in level of school district or charter district participation in the Guarantee Program, or a combination of such circumstances.

#### **Capacity Limits for the Guarantee Program**

The capacity of the Fund to guarantee bonds under the Guarantee Program is limited to the lesser of that imposed by State law (the "State Capacity Limit") and that imposed by regulations and a notice issued by the IRS (the "IRS Limit", with the limit in effect at any given time being the "Capacity Limit"). From 2005 through 2009, the Guarantee Program twice reached capacity under the IRS Limit, and in each instance the Guarantee Program was closed to new bond guarantee applications until relief was obtained from the IRS. The most recent closure of the Guarantee Program commenced in March 2009 and the Guarantee Program reopened in February 2010 after the IRS updated regulations relating to the PSF and similar funds.

Prior to 2007, various legislation was enacted modifying the calculation of the State Capacity limit; however, in 2007, Senate Bill 389 ("SB 389") was enacted, providing for increases in the capacity of the Guarantee Program, and specifically providing that the SBOE may by rule increase the capacity of the Guarantee Program from two and one-half times the cost value of the PSF to an amount not to exceed five times the cost value of the PSF, provided that the increased limit does not violate federal law and regulations and does not prevent bonds guaranteed by the Guarantee Program from receiving the highest available credit rating, as determined by the SBOE. SB 389 further provided that the SBOE shall at least annually consider whether to change the capacity of the Guarantee Program. Additionally, on May 21, 2010, the SBOE modified the SDBGP Rules, and increased the State Capacity Limit to an amount equal to three times the cost value of the PSF.

Such modified regulations, including the revised capacity rule, became effective on July 1, 2010. The SDBGP Rules provide that the Education Commissioner will estimate the available capacity of the PSF each month and may increase or reduce the State Capacity Limit multiplier to prudently manage fund capacity and maintain the AAA credit rating of the Guarantee Program but also provide that any changes to the multiplier made by the Education Commissioner are to be ratified or rejected by the SBOE at the next meeting following the change. See "Valuation of the PSF and Guaranteed Bonds" below.

Since September 2015, the SBOE has periodically voted to change the capacity multiplier as shown in the following table.

#### Changes in SBOE-determined multiplier for State Capacity Limit

<u>Date</u>	<u>Multiplier</u>
Prior to May 2010	2.50
May 2010	3.00
September 2015	3.25
February 2017	3.50
September 2017	3.75
February 2018 (current)	3.50

Since December 16, 2009, the IRS Limit was a static limit set at 500% of the total cost value of the assets held by the PSF as of December 16, 2009; however, on May 10, 2023, the IRS released Notice 2023-39 (the "IRS Notice"), stating that the IRS would issue regulations amending the existing regulations to amend the calculation of the IRS limit to 500% of the total cost value of assets held by the PSF as of the date of sale of new bonds, effective as of May 10, 2023.

The IRS Notice changed the IRS Limit from a static limit to a dynamic limit for the Guarantee Program based upon the cost value of Fund assets, multiplied by five. As of December 31, 2023 the cost value of the Guarantee Program was \$44,034,322,531 (unaudited), thereby producing an IRS Limit of \$220,171,612,655 in principal amount of guaranteed bonds outstanding.

As of December 31, 2023, the estimated State Capacity Limit is \$154,120,128,859, which is lower than the IRS Limit, making the State Capacity Limit the current Capacity Limit for the Fund.

Since July 1991, when the SBOE amended the Guarantee Program Rules to broaden the range of bonds that are eligible for guarantee under the Guarantee Program to encompass most Texas school district bonds, the principal amount of bonds guaranteed under the Guarantee Program has increased sharply. In addition, in recent years a number of factors have caused an increase in the amount of bonds issued by school districts in the State. See the table "Permanent School Fund Guaranteed Bonds" below. Effective March 1, 2023, the Act provides that the SBOE may establish a percentage of the Capacity Limit to be reserved from use in guaranteeing bonds (the "Capacity Reserve"). The SDBGP Rules provide for a maximum Capacity Reserve

for the overall Guarantee Program of 5% and provide that the amount of the Capacity Reserve may be increased or decreased by a majority vote of the SBOE based on changes in the cost value, asset allocation, and risk in the portfolio, or may be increased or decreased by the Education Commissioner as necessary to prudently manage fund capacity and preserve the AAA credit rating of the Guarantee Program (subject to ratification or rejection by the SBOE at the next meeting for which an item can be posted). The CDBGP Rules provide for an additional reserve of CDBGP Capacity determined by calculating an equal percentage as established by the SBOE for the Capacity Reserve, applied to the CDBGP Capacity. Effective March 1, 2023, the Capacity Reserve is 0.25%. The Capacity Reserve is noted in the monthly updates with respect to the capacity of the Guarantee Program on the PSF Corporation's web site at https://texaspsf.org/monthly-disclosures/, which are also filed with the MSRB.

Based upon historical performance of the Fund, the legal restrictions relating to the amount of bonds that may be guaranteed has generally resulted in a lower ratio of guaranteed bonds to available assets as compared to many other types of credit enhancements that may be available for Texas school district bonds and charter district bonds. However, the ratio of Fund assets to guaranteed bonds and the growth of the Fund in general could be adversely affected by a number of factors, including Fund investment performance, investment objectives of the Fund, an increase in bond issues by school districts in the State or legal restrictions on the Fund, changes in State laws that implement funding decisions for school districts and charter districts, which could adversely affect the credit quality of those districts, the implementation of the Charter District Bond Guarantee Program, or significant changes in distributions to the ASF. The issuance of the IRS Notice and the Final IRS Regulations resulted in a substantial increase in the amount of bonds guaranteed under the Guarantee Program.

No representation is made as to how the capacity will remain available, and the capacity of the Guarantee Program is subject to change due to a number of factors, including changes in bond issuance volume throughout the State and some bonds receiving guarantee approvals may not close. If the amount of guaranteed bonds approaches the State Capacity Limit, the SBOE or Education Commissioner may increase the State Capacity Limit multiplier as discussed above.

#### 2017 Legislative Changes to the Charter District Bond Guarantee Program

The CDBGP Capacity is established by the Act. During the 85th Texas Legislature, which concluded on May 29, 2017, Senate Bill 1480 ("SB 1480") was enacted. SB 1480 amended the Act to modify how the CDBGP Capacity is established effective as of September 1, 2017, and made other substantive changes to the Charter District Bond Guarantee Program. Prior to the enactment of SB 1480, the CDBGP Capacity was calculated as the Capacity Limit less the amount of outstanding bond guarantees under the Guarantee Program multiplied by the percentage of charter district scholastic population relative to the total public school scholastic population. SB 1480 amended the CDBGP Capacity calculation so that the Capacity Limit is multiplied by the percentage of charter district scholastic population relative to the total public school scholastic population prior to the subtraction of the outstanding bond guarantees, thereby increasing the CDBGP Capacity.

The percentage of the charter district scholastic population to the overall public school scholastic population has grown from 3.53% in September 2012 to 7.69% in February 2024. TEA is unable to predict how the ratio of charter district students to the total State scholastic population will change over time.

In addition to modifying the manner of determining the CDBGP Capacity, SB 1480 provided that the Education Commissioner's investigation of a charter district application for guarantee may include an evaluation of whether the charter district bond security documents provide a security interest in real property pledged as collateral for the bond and the repayment obligation under the proposed guarantee. The Education Commissioner may decline to approve the application if the Education Commissioner determines that sufficient security is not provided. The Act and the CDBGP Rules also require the Education Commissioner to make an investigation of the accreditation status and financial status for a charter district applying for a bond guarantee.

Since the initial authorization of the Charter District Bond Guarantee Program, the Act has established a bond guarantee reserve fund in the State treasury (the "Charter District Reserve Fund"). Formerly, the Act provided that each charter district that has a bond guaranteed must annually remit to the Education Commissioner, for deposit in the Charter District Reserve Fund, an amount equal to 10% of the savings to the charter district that is a result of the lower interest rate on its bonds due to the guarantee by the PSF. SB 1480 modified the Act insofar as it pertains to the Charter District Reserve Fund. Effective September 1, 2017, the Act provides that a charter district that has a bond guaranteed must remit to the Education Commissioner, for deposit in the Charter District Reserve Fund, an amount equal to 20% of the savings to the charter district that is a result of the lower interest rate on the bond due to the guarantee by the PSF. The amount due shall be paid on receipt by the charter district of the bond proceeds. However, the deposit requirement will not apply if the balance of the Charter District Reserve Fund is at least equal to 3.00% of the total amount of outstanding guaranteed bonds issued by charter districts. At January 31, 2024, the Charter District Reserve Fund contained \$97,636,048, which represented approximately 2.32% of the guaranteed charter district bonds. The Reserve Fund is held and invested as a non-commingled fund under the administration of the PSF Corporation staff.

# **Charter District Risk Factors**

Open-enrollment charter schools in the State may not charge tuition and, unlike school districts, charter districts have no taxing power. Funding for charter district operations is largely from amounts appropriated by the Legislature. Additionally, the amount of State payments a charter district receives is based on a variety of factors, including the enrollment at the schools operated by a charter district, and may be affected by the State's economic performance and other budgetary considerations and various political considerations.

Other than credit support for charter district bonds that is provided to qualifying charter districts by the Charter District Bond Guarantee Program, State funding for charter district facilities construction is limited to a program established by the Legislature in 2017, which provides \$60 million per year for eligible charter districts with an acceptable performance rating for a variety of funding purposes, including for lease or purchase payments for instructional facilities. Since State funding for charter facilities is limited, charter schools generally issue revenue bonds to fund facility construction and acquisition, or fund facilities from cash flows of the school. Some charter districts have issued non-guaranteed debt in addition to debt guaranteed under the Charter District Bond Guarantee Program, and such non-guaranteed debt is likely to be secured by a deed of trust covering all or part of the

charter district's facilities. In March 2017, the TEA began requiring charter districts to provide the TEA with a lien against charter district property as a condition to receiving a guarantee under the Charter District Bond Guarantee Program. However, charter district bonds issued and guaranteed under the Charter District Bond Guarantee Program prior to the implementation of the new requirement did not have the benefit of a security interest in real property, although other existing debts of such charter districts that are not guaranteed under the Charter District Bond Guarantee Program may be secured by real property that could be foreclosed on in the event of a bond default.

As a general rule, the operation of a charter school involves fewer State requirements and regulations for charter holders as compared to other public schools, but the maintenance of a State- granted charter is dependent upon on-going compliance with State law and regulations, which are monitored by TEA. TEA has a broad range of enforcement and remedial actions that it can take as corrective measures, and such actions may include the loss of the State charter, the appointment of a new board of directors to govern a charter district, the assignment of operations to another charter operator, or, as a last resort, the dissolution of an open-enrollment charter school. Charter holders are governed by a private board of directors, as compared to the elected boards of trustees that govern school districts.

As described above, the Act includes a funding "intercept" function that applies to both the School District Bond Guarantee Program and the Charter District Bond Guarantee Program. However, school districts are viewed as the "educator of last resort" for students residing in the geographical territory of the district, which makes it unlikely that State funding for those school districts would be discontinued, although the TEA can require the dissolution and merger into another school district if necessary to ensure sound education and financial management of a school district. That is not the case with a charter district, however, and open-enrollment charter schools in the State have been dissolved by TEA from time to time. If a charter district that has bonds outstanding that are guaranteed by the Charter District Bond Guarantee Program should be dissolved, debt service on guaranteed bonds of the district would continue to be paid to bondholders in accordance with the Charter District Bond Guarantee Program, but there would be no funding available for reimbursement of the PSF by the Comptroller for such payments. As described under "The Charter District Bond Guarantee Program," the Act established the Charter District Reserve Fund, to serve as a reimbursement resource for the PSF.

#### Infectious Disease Outbreak

Since the onset of the COVID-19 pandemic in March 2020, TEA and TEA investment management for the PSF have continued to operate and function pursuant to the TEA continuity of operations plan developed as mandated in accordance with Texas Labor Code Section 412.054. That plan was designed to ensure performance of the Agency's essential missions and functions under such threats and conditions in the event of, among other emergencies, a pandemic event.

Circumstances regarding the COVID-19 pandemic continue to evolve; for additional information on these events in the State, reference is made to the website of the Governor, https://gov.texas.gov/, and, with respect to public school events, the website of TEA, https://tea.texas.gov/texas-schools/safe-and-healthy-schools/coronavirus-covid-19-support-and-guidance.

TEA cannot predict whether any school or charter district may experience short- or longer-term cash flow emergencies as a direct or indirect effect of COVID-19 that would require a payment from the PSF to be made to a paying agent for a guaranteed bond. However, through the end of January 2024, no school district or charter district had failed to perform with respect to making required payments on their guaranteed bonds. Information regarding the respective financial operations of the issuer of bonds guaranteed, or to be guaranteed, by the PSF is provided by such issuers in their respective bond offering documents and the TEA takes no responsibility for the respective information, as it is provided by the respective issuers.

#### **Ratings of Bonds Guaranteed Under the Guarantee Program**

Moody's Investors Service, Inc., S&P Global Ratings, and Fitch Ratings, Inc. rate bonds guaranteed by the PSF "Aaa," "AAA" and "AAA," respectively. Not all districts apply for multiple ratings on their bonds, however. See the applicable rating section within the offering document to which this is attached for information regarding a district's underlying rating and the enhanced rating applied to a given series of bonds.

# Valuation of the PSF and Guaranteed Bonds

#### **Permanent School Fund Valuations**

Fiscal Year		
Ended 8/31	Book Value <sup>(1)</sup>	Market Value <sup>(1)</sup>
2019	\$35,288,344,219	\$46,464,447,981
2020	36,642,000,738	46,764,059,745
2021	38,699,895,545	55,582,252,097
2022	42,511,350,050	56,754,515,757
2023(2)	43,915,792,841	59,020,536,667

<sup>(1)</sup> SLB managed assets are included in the market value and book value of the Fund. In determining the market value of the PSF from time to time during a fiscal year, the current, unaudited values for PSF investment portfolios and cash held by the SLB are used. With respect to SLB managed assets shown in the table above, market values of land and mineral interests, internally managed real estate, investments in externally managed real estate funds and cash are based upon information reported to the

PSF Corporation by the SLB. The SLB reports that information to the PSF Corporation on a quarterly basis. The valuation of such assets at any point in time is dependent upon a variety of factors, including economic conditions in the State and nation in general, and the values of these assets, and, in particular, the valuation of mineral holdings administered by the SLB, can be volatile and subject to material changes from period to period.

(2) At August 31, 2023, mineral assets, sovereign and other lands and discretionary internal investments, and cash managed by the SLB had book values of approximately \$13.4 million.

\$168.8 million, and \$708.4 million, respectively, and market values of approximately \$5,435.6 million, \$678.4 million, and \$508.4 million, respectively.

Permanent School Fund Guaranteed Bonds					
At 8/31	Principal Amount <sup>(1)</sup>				
2019	\$84,397,900,203				
2020	90,336,680,245				
2021	95,259,161,922				
2022	103,239,495,929				
2023	115,730,826,682 <sup>(2)</sup>				

<sup>(1)</sup> Represents original principal amount; does not reflect any subsequent accretions in value for compound interest bonds (zero coupon securities). The amount shown excludes bonds that have been refunded and released from the Guarantee Program. The TEA does not maintain records of the accreted value of capital appreciation bonds that are guaranteed under the Guarantee Program.

\$62,789,897,186 represents interest to be paid. As shown in the table above, at August 31, 2023, there were \$115,730,826,682 in principal amount of bonds guaranteed under the Guarantee Program. Using the State Capacity Limit of \$154,120,128,859 (the State Capacity Limit is currently the Capacity Limit), net of the Capacity Reserve, as of December 31, 2023, 7.36% of the Guarantee Program's capacity was available to the Charter District Bond Guarantee Program. As of December 31, 2023, the amount of outstanding bond guarantees represented 76.36% of the Capacity Limit (which is currently the State Capacity Limit). December 31, 2023 values are based on unaudited data, which is subject to adjustment.

Permanent School Fu	nd Guaranteed Bon	ds by Category <sup>(1)</sup>
---------------------	-------------------	-------------------------------

		School District Bonds		Charter District Bon	<u>ids</u>	<u>Totals</u>
Fiscal Year						
Ended 8/31	No. of	Principal	No. of	Principal	No. of	Principal
	<u>Issues</u>	Amount (\$)	<u>Issues</u>	Amount (\$)	<u>Issues</u>	Amount (\$)
2019	3,297	82,537,755,203	49	1,860,145,000	3,346	84,397,900,203
2020	3,296	87,800,478,245	64	2,536,202,000	3,360	90,336,680,245
2021	3,346	91,951,175,922	83	3,307,986,000	3,429	95,259,161,922
2022	3,348	99,528,099,929	94	3,711,396,000	3,442	103,239,495,929
2023(2)	3,339	111,647,914,682	102	4,082,912,000	3,441	115,730,826,682

<sup>(1)</sup> Represents original principal amount; does not reflect any subsequent accretions in value for compound interest bonds (zero coupon securities). The amount shown excludes bonds that have been refunded and released from the Guarantee Program.

# Discussion and Analysis Pertaining to Fiscal Year Ended August 31, 2023

The following discussion is derived from the Annual Report for the year ended August 31, 2023, including the Message from the Chief Executive Officer of the Fund, the Management's Discussion and Analysis, and other schedules contained therein. Reference is made to the Annual Report, as filed with the MSRB, for the complete Message and MD&A. Investment assets managed by the PSFC Board are referred to throughout this MD&A as the PSF(CORP). The Fund's non-financial real assets are managed by the SLB and these assets are referred to throughout as the PSF(SLB) assets.

At the end of fiscal year 2023, the PSF(CORP) net position was \$52.3 billion. During the year, the PSF(CORP) continued implementing the long-term strategic asset allocation, diversifying the investment mix to strengthen the Fund. The asset allocation is projected to increase returns over the long run while reducing risk and portfolio return volatility. The PSF(CORP) is invested in

<sup>(2)</sup> At August 31, 2023 (the most recent date for which such data is available), the TEA expected that the principal and interest to be paid by school districts and charter districts over the remaining life of the bonds guaranteed by the Guarantee Program was \$178,520,723,868, of which

<sup>(2)</sup> At December 31, 2023 (based on unaudited data, which is subject to adjustment), there were

<sup>\$117,374,697,034</sup> in principal amount of bonds guaranteed under the Guarantee Program, representing 3,369 school district issues, aggregating \$113,174,765,034 in principal amount and 105 charter district issues, aggregating \$4,199,932,000 in principal amount. At December 31, 2023 the projected guarantee capacity available was \$26,935,589,587(based on unaudited data, which is subject to adjustment).

global markets and liquid assets experience volatility commensurate with the related indices. The PSF(CORP) is broadly diversified and benefits from the cost structure of its investment program. Changes continue to be researched, crafted, and implemented to make the cost structure more effective and efficient. The PSF(CORP) annual rates of return for the one-year, five-year, and ten- year periods ending August 31, 2023, net of fees, were 6.14%, 6.19%, and 6.78%, respectively (total return takes into consideration the change in the market value of the Fund during the year as well as the interest and dividend income generated by the Fund's investments). See "Comparative Investment Schedule - PSF(CORP)" for the PSF(CORP) holdings as of August 31, 2023.

Beginning January 1, 2023, Texas PSF transitioned into the PSF Corporation combining all PSF financial investment assets under the singular management of the PSF Corporation. The new structure of the PSF Corporation updated the strategic asset allocation among public equities, fixed income, and alternative assets, as discussed herein. Alternative assets now include absolute return, private equity, real estate, natural resources, infrastructure, and real return (TIPS and commodities). The inauguration of the PSF Corporation as a discretely presented component unit of the State of Texas for fiscal year 2023 required a change in the basis of accounting to full accrual. For a description of the full accrual basis of accounting and more information about performance, including comparisons to established benchmarks for certain periods, please see the 2023 Annual Report which is included by reference herein.

PSF Returns	Fiscal Year	Fnded 8	R-31-2023 <sup>1</sup>

	Benchmark	
<u>Portfolio</u>	<u>Return</u>	Return <sup>2</sup>
Total PSF(CORP) Portfolio	6.14	4.38
Domestic Large Cap Equities	16.09	15.94
Domestic Small/Mid Cap Equities	9.31	9.14
International Equities	12.38	11.89
Emerging Market Equity	2.48	1.25
Fixed Income	(1.30)	(1.19)
U.S. Treasuries	(9.21)	(9.69)
Absolute Return	7.59	3.58
Real Estate	(1.96)	(3.13)
Private Equity	4.55	0.20
Real Return	(5.51)	(5.88)
Emerging Market Debt	12.68	11.34
High Yield	7.80	7.19
Emerging Manager Program	33.35	0.97
Natural Resources	5.70	3.67
Infrastructure	14.22	3.67

<sup>&</sup>lt;sup>1</sup> Time weighted rates of return adjusted for cash flows for the PSF(CORP) investment assets. Does not include SLB managed real estate or real assets. Returns are net of fees. Source: Annual Report for year ended August 31, 2023.

The SLB is responsible for the investment of money in the Real Estate Special Fund Account (RESFA) of the PSF (also referred to herein as the PSF(SLB)). Pursuant to applicable law, money in the PSF(SLB) may be invested in land, interest in real estate, mineral and royalty interest, and real property holdings. For more information regarding the investments of the PSF(SLB), please see the 2023 Unaudited Annual Financial Report of the Texas General Land Office and Veterans Land Board.

The Fund directly supports the public school system in the State by distributing a predetermined percentage of its asset value to the ASF. In fiscal year 2023, \$2.1 billion was distributed to the ASF, \$345 million of which was distributed by the PSF(CORP) on behalf of the SLB.

#### Other Events and Disclosures

State ethics laws govern the ethics and disclosure requirements for financial advisors and other service providers who advise certain State governmental entities, including the PSF. The SBOE code of ethics provides ethical standards for SBOE members, the Education Commissioner, TEA staff, and persons who provide services to the SBOE relating to the Fund. The PSF Corporation developed its own ethics policy that provides basic ethical principles, guidelines, and standards of conduct relating to the management and investment of the Fund in accordance with the requirements of §43.058 of the Texas Education Code, as amended. The SBOE code of ethics is codified in the Texas Administrative Code at 19 TAC sections 33.4 et seq. and is available on the TEA web site at https://tea.texas.gov/sites/default/files/ch033a.pdf. The PSF Corporation's ethics policy is posted to the PSF Corporation's website at texaspsf.org.

In addition, the SLB and GLO have established processes and controls over the administration of real estate transactions and are subject to provisions of the Texas Natural Resources Code and internal procedures in administering real estate transactions for Fund assets it manages.

<sup>&</sup>lt;sup>2</sup> Benchmarks are as set forth in the Annual Report for year ended August 31, 2023.

As of August 31, 2023, certain lawsuits were pending against the State and/or the GLO, which challenge the Fund's title to certain real property and/or past or future mineral income from that property, and other litigation arising in the normal course of the investment activities of the PSF. Reference is made to the Annual Report, when filed, for a description of such lawsuits that are pending, which may represent contingent liabilities of the Fund.

### **PSF Continuing Disclosure Undertaking**

The Regulatory Recodification included the codification of the TEA's undertaking pursuant to Rule 15c2-12 (the "TEA Undertaking") pertaining to the PSF and the Guarantee Program. As of March 1, 2023, the TEA Undertaking is codified at 19 TAC 33.8, which relates to the Guarantee Program and is available at available at https://tea.texas.gov/sites/default/files/ch033a.pdf.

Through the codification of the TEA Undertaking and its commitment to guarantee bonds, the TEA has made the following agreement for the benefit of the issuers, holders, and beneficial owners of guaranteed bonds. The TEA (or its successor with respect to the management of the Guarantee Program) is required to observe the agreement for so long as it remains an "obligated person," within the meaning of Rule 15c2-12, with respect to guaranteed bonds. Nothing in the TEA Undertaking obligates the TEA to make any filings or disclosures with respect to guaranteed bonds, as the obligations of the TEA under the TEA Undertaking obligates the Jerus of the Guarantee Program. The issuer or an "obligated person" of the guaranteed bonds has assumed the applicable obligation under Rule 15c2-12 to make all disclosures and filings relating directly to guaranteed bonds, and the TEA takes no responsibility with respect to such undertakings. Under the TEA Undertaking, the TEA is obligated to provide annually certain updated financial information and operating data, and timely notice of specified material events, to the MSRB.

The MSRB has established the Electronic Municipal Market Access ("EMMA") system, and the TEA is required to file its continuing disclosure information using the EMMA system. Investors may access continuing disclosure information filed with the MSRB at www.emma.msrb.org, and the continuing disclosure filings of the TEA with respect to the PSF can be found at https://emma.msrb.org/lssueView/Details/ER355077 or by searching for "Texas Permanent School Fund Bond Guarantee Program" on EMMA.

#### **Annual Reports**

The PSF Corporation, on behalf of the TEA, and the TEA will annually provide certain updated financial information and operating data to the MSRB. The information to be updated includes all quantitative financial information and operating data with respect to the Guarantee Program and the PSF of the general type included in this offering document under the heading "THE PERMANENT SCHOOL FUND GUARANTEE PROGRAM." The information also includes the Annual Report. The PSF Corporation will update and provide this information within six months after the end of each fiscal year.

The TEA and the PSF Corporation may provide updated information in full text or may incorporate by reference certain other publicly-available documents, as permitted by Rule 15c2-12. The updated information includes audited financial statements of, or relating to, the State or the PSF, when and if such audits are commissioned and available. In the event audits are not available by the filing deadline, unaudited financial statements will be provided by such deadline, and audited financial statements will be provided when available. Financial statements of the State will be prepared in accordance with generally accepted accounting principles as applied to state governments, as such principles may be changed from time to time, or such other accounting principles as the Auditor is required to employ from time to time pursuant to State law or regulation. The financial statements of the Fund are required to be prepared to conform to U.S. Generally Accepted Accounting Principles as established by the Governmental Accounting Standards Board.

The Fund is composed of two primary segments: the financial assets (PSF(CORP)) managed by PSF Corporation, and the non-financial assets (PSF(SLB)) managed by the SLB. Each of these segments is reported separately und different bases of accounting.

The PSF Corporation classified as a proprietary endowment fund and reported by the State of Texas as a discretely presented component unit and accounted for on an economic resources measurement focus and the full accrual basis of accounting. Measurement focus refers to the definition of the resource flows measured. Under the full accrual basis of accounting, all revenues reported are recognized in the period they are earned or when the PSF Corporation has a right to receive them. Expenses are recognized in the period they are incurred, and the subsequent amortization of any deferred outflows. Additionally, costs related to capital assets are capitalized and subsequently depreciated over the useful life of the assets. Both current and long-term assets and liabilities are presented in the statement of net position.

The SLB manages the Fund's non-financial assets (PSF(SLB)), is classified as a governmental permanent fund and accounted for using the current financial resources measurement focus and the modified accrual basis of accounting. Under the modified accrual basis of accounting, amounts are recognized as revenues in the period in which they are available to finance expenditures of the current period and are measurable. Amounts are considered measurable if they can be estimated or otherwise determined. Expenditures are recognized in the period in which the related liability is incurred, if measurable.

The State's current fiscal year end is August 31. Accordingly, the TEA and the PSF Corporation must provide updated information by the last day of February in each year, unless the State changes its fiscal year. If the State changes its fiscal year, the TEA will notify the MSRB of the change.

#### **Event Notices**

The TEA and the PSF Corporation will also provide timely notices of certain events to the MSRB. Such notices will be provided not more than ten business days after the occurrence of the event. The TEA or the PSF Corporation will provide notice of any of the following events with respect to the Guarantee Program: (1) principal and interest payment delinquencies; (2) non-payment related

defaults, if such event is material within the meaning of the federal securities laws; (3) unscheduled draws on debt service reserves reflecting financial difficulties; (4) unscheduled draws on credit enhancements reflecting financial difficulties; (5) substitution of credit or liquidity providers, or their failure to perform; (6) adverse tax opinions, the issuance by the IRS of proposed or final determinations of taxability, Notices of Proposed Issue (IRS Form 5701-TEB), or other material notices or determinations with respect to the tax status of the Guarantee Program, or other material events affecting the tax status of the Guarantee Program; (7) modifications to rights of holders of bonds guaranteed by the Guarantee Program, if such event is material within the meaning of the federal securities laws; (8) bond calls, if such event is material within the meaning of the federal securities laws, and tender offers; (9) defeasances; (10) release, substitution, or sale of property securing repayment of bonds guaranteed by the Guarantee Program, if such event is material within the meaning of the federal securities laws; (11) rating changes of the Guarantee Program; (12) bankruptcy, insolvency, receivership, or similar event of the Guarantee Program (which is considered to occur when any of the following occur: the appointment of a receiver, fiscal agent, or similar officer for the Guarantee Program in a proceeding under the United States Bankruptcy Code or in any other proceeding under state or federal law in which a court or governmental authority has assumed jurisdiction over substantially all of the assets or business of the Guarantee Program, or if such jurisdiction has been assumed by leaving the existing governing body and officials or officers in possession but subject to the supervision and orders of a court or governmental authority, or the entry of an order confirming a plan of reorganization, arrangement, or liquidation by a court or governmental authority having supervision or jurisdiction over substantially all of the assets or business of the Guarantee Program); (13) the consummation of a merger, consolidation, or acquisition involving the Guarantee Program or the sale of all or substantially all of its assets, other than in the ordinary course of business, the entry into a definitive agreement to undertake such an action or the termination of a definitive agreement relating to any such actions, other than pursuant to its terms, if such event is material within the meaning of the federal securities laws; (14) the appointment of a successor or additional trustee with respect to the Guarantee Program or the change of name of a trustee, if such event is material within the meaning of the federal securities laws; (15) the incurrence of a financial obligation of the Guarantee Program, if material, or agreement to covenants, events of default, remedies, priority rights, or other similar terms of a financial obligation of the Guarantee Program, any of which affect security holders, if material; and (16) default, event of acceleration, termination event, modification of terms, or other similar events under the terms of a financial obligation of the Guarantee Program, any of which reflect financial difficulties. (Neither the Act nor any other law, regulation or instrument pertaining to the Guarantee Program make any provision with respect to the Guarantee Program for bond calls, debt service reserves, credit enhancement, liquidity enhancement, early redemption, or the appointment of a trustee with respect to the Guarantee Program.) In addition, the TEA or the PSF Corporation will provide timely notice of any failure by the TEA or the PSF Corporation to provide information, data, or financial statements in accordance with its agreement described above under "Annual Reports."

# **Availability of Information**

The TEA and the PSF Corporation have agreed to provide the foregoing information only to the MSRB and to transmit such information electronically to the MSRB in such format and accompanied by such identifying information as prescribed by the MSRB. The information is available from the MSRB to the public without charge at www.emma.msrb.org.

#### **Limitations and Amendments**

The TEA and the PSF Corporation have agreed to update information and to provide notices of material events only as described above. The TEA and the PSF Corporation have not agreed to provide other information that may be relevant or material to a complete presentation of its financial results of operations, condition, or prospects or agreed to update any information that is provided, except as described above. The TEA and the PSF Corporation make no representation or warranty concerning such information or concerning its usefulness to a decision to invest in or sell bonds at any future date. The TEA and the PSF Corporation disclaim any contractual or tort liability for damages resulting in whole or in part from any breach of its continuing disclosure agreement or from any statement made pursuant to its agreement, although holders of Bonds may seek a writ of mandamus to compel the TEA and the PSF Corporation to comply with its agreement.

The continuing disclosure agreement is made only with respect to the PSF and the Guarantee Program. The issuer of guaranteed bonds or an obligated person with respect to guaranteed bonds may make a continuing disclosure undertaking in accordance with Rule 15c2-12 with respect to its obligations arising under Rule 15c2-12 pertaining to financial information and operating data concerning such entity and events notices relating to such guaranteed bonds. A description of such undertaking, if any, is included elsewhere in this offering document.

This continuing disclosure agreement may be amended by the TEA or the PSF Corporation from time to time to adapt to changed circumstances that arise from a change in legal requirements, a change in law, or a change in the identity, nature, status, or type of operations of the TEA or the PSF Corporation, but only if (1) the provisions, as so amended, would have permitted an underwriter to purchase or sell guaranteed bonds in the primary offering of such bonds in compliance with Rule 15c2-12, taking into account any amendments or interpretations of Rule 15c2-12 since such offering as well as such changed circumstances and (2) either (a) the holders of a majority in aggregate principal amount of the outstanding bonds guaranteed by the Guarantee Program consent to such amendment or (b) a person that is unaffiliated with the TEA or the PSF Corporation (such as nationally recognized bond counsel) determines that such amendment will not materially impair the interest of the holders and beneficial owners of the bonds guaranteed by the Guarantee Program. The TEA or the PSF Corporation may also amend or repeal the provisions of its continuing disclosure agreement if the SEC amends or repeals the applicable provision of Rule 15c2-12 or a court of final jurisdiction enters judgment that such provisions of Rule 15c2-12 are invalid, but only if and to the extent that the provisions of this sentence would not prevent an underwriter from lawfully purchasing or selling bonds guaranteed by the Guarantee Program in the primary offering of such bonds.

#### **Compliance with Prior Undertakings**

Except as stated below, during the last five years, the TEA and the PSF Corporation have not failed to substantially comply with their previous continuing disclosure agreements in accordance with Rule 15c2-12. On April 28, 2022, TEA became aware that it had not timely filed its 2021 Annual Report with EMMA due to an administrative oversight. TEA took corrective action and filed the

2021 Annual Report with EMMA on April 28, 2022, followed by a notice of late filing made with EMMA on April 29, 2022. TEA notes that the 2021 Annual Report was timely filed on the TEA website by the required filing date and that website posting has been incorporated by reference into TEA's Bond Guarantee Program disclosures that are included in school district and charter district offering documents.

# **SEC Exemptive Relief**

On February 9, 1996, the TEA received a letter from the Chief Counsel of the SEC that pertains to the availability of the "small issuer exemption" set forth in paragraph (d)(2) of Rule 15c2-12. The letter provides that Texas school districts which offer municipal securities that are guaranteed under the Guarantee Program may undertake to comply with the provisions of paragraph (d)(2) of Rule 15c2-12 if their offerings otherwise qualify for such exemption, notwithstanding the guarantee of the school district securities under the Guarantee Program. Among other requirements established by Rule 15c2-12, a school district offering may qualify for the small issuer exemption if, upon issuance of the proposed series of securities, the school district will have no more than \$10 million of outstanding municipal securities.



# Financial Advisory Services Provided By:

