OFFICIAL STATEMENT Dated: August 19, 2024

NEW ISSUE: BOOK-ENTRY-ONLY

In the opinion of Bond Counsel (defined below), assuming continuing compliance by the District (defined below) after the date of initial delivery of the Bonds (defined below) with certain covenants contained in the Order (defined below) and subject to the matters set forth under "TAX MATTERS" herein, interest on the Bonds for federal income tax purposes under existing statutes, regulations, published rulings, and court decisions (1) will be excludable from the gross income of the owners thereof pursuant to section 103 of the Internal Revenue Code of 1986, as amended to the date of initial delivery of the Bonds, and (2) will not be included in computing the alternative minimum taxable income of the owners thereof who are individuals. See "TAX MATTERS" herein.

\$85,040,000 WHITESBORO INDEPENDENT SCHOOL DISTRICT (A political subdivision of the State of Texas located in Grayson and Cooke Counties, Texas) UNLIMITED TAX SCHOOL BUILDING BONDS, SERIES 2024

Dated Date: September 1, 2024

Due: February 15, as shown on the inside cover page

The Whitesboro Independent School District Unlimited Tax School Building Bonds, Series 2024 (the "Bonds") are being issued pursuant to the Constitution and general laws of the State of Texas, particularly Sections 45.001 and 45.003(b)(1), Texas Education Code, as amended, an election held in the Whitesboro Independent School District (the "District") on May 4, 2024 and the order adopted by the Board of Trustees of the District (the "Board") on August 19, 2024 (the "Order"). The Bonds are payable as to principal and interest from the proceeds of an ad valorem tax levied annually, without legal limit as to rate or amount, against all taxable property located within the District. The District has received conditional approval from the Texas Education Agency for the Bonds to be guaranteed under the State of Texas Permanent School Fund Guarantee Program (hereinafter defined), which guarantee will automatically become effective when the Attorney General of Texas approves the Bonds. (See "THE BONDS – Permanent School Fund Guarantee" and "APPENDIX E - THE PERMANENT SCHOOL FUND GUARANTEE PROGRAM").

Interest on the Bonds will accrue from the Dated Date shown above and will be payable on February 15 and August 15 of each year, commencing February 15, 2025 until stated maturity or prior redemption. The Bonds will be issued in fully registered form in principal denominations of \$5,000 or any integral multiple thereof within a stated maturity. Principal and interest of the Bonds will be payable by the Paying Agent/Registrar, which initially is BOKF, NA, Dallas, Texas (the "Paying Agent/Registrar"), upon presentation and surrender of the Bonds for payment. Interest on the Bonds is payable by check dated as of the interest payment date and mailed by the Paying Agent/Registrar to the registered owners as shown on the records of the Paying Agent/Registrar on the close of business as of the last business day of the month next preceding each interest payment date.

The District intends to utilize the Book-Entry-Only System of The Depository Trust Company, New York, New York ("DTC"). Such Book-Entry-Only System will affect the method and timing of payment and the method of transfer of the Bonds. (See "BOOK-ENTRY-ONLY SYSTEM").

Proceeds from the sale of the Bonds will be used for the purpose of (i) designing, constructing, renovating, improving, upgrading, updating, acquiring, and equipping school facilities (and any necessary or related removal of existing facilities) and the purchase of new school buses, (ii) designing, constructing, renovating, improving, upgrading, updating, acquiring, and equipping a multipurpose activity center and (iii) paying the costs of issuing the Bonds. (See "THE BONDS - Authorization and Purpose").

The Bonds maturing on and after February 15, 2035 are subject to redemption at the option of the District in whole or in part in principal amounts of \$5,000 or any multiple thereof, on August 15, 2034 or any date thereafter, at a price equal to the principal amount thereof, plus accrued interest to the date of redemption. In addition, the Term Bonds (hereinafter defined) are subject to mandatory sinking fund redemption as described herein. (See "THE BONDS - Optional Redemption" and "THE BONDS - Mandatory Sinking Fund Redemption.")

MATURITY SCHEDULE

(On Inside Cover Page)

The Bonds are offered for delivery when, as and if issued, and received by the initial purchasers (the "Underwriters") subject to the approval of legality by the Attorney General of the State of Texas and the approval of certain legal matters by Norton Rose Fulbright US LLP, Dallas, Texas, Bond Counsel. Certain legal matters will be passed upon for the Underwriters by their counsel, McCall, Parkhurst & Horton L.L.P., San Antonio, Texas. The Bonds are expected to be available for initial delivery through the facilities of DTC on or about September 17, 2024 (the "Closing Date").

PIPER SANDLER & CO.

BOK FINANCIAL SECURITIES, INC.

FHN FINANCIAL CAPITAL MARKETS

\$85,040,000

WHITESBORO INDEPENDENT SCHOOL DISTRICT

(A political subdivision of the State of Texas located in Grayson and Cooke Counties, Texas)
UNLIMITED TAX SCHOOL BUILDING BONDS, SERIES 2024

MATURITY SCHEDULE

BASE CUSIP NO: 965611(1)

\$42,665,000 Serial Bonds

Principal	Interest	Initial	CUSIP
<u>Amount</u>	<u>Rate</u>	<u>Yield</u>	Suffix No.(1)
\$805,000	5.00%	2.93%	JD9
1,355,000	5.00	2.85	JE7
1,425,000	5.00	2.85	JF4
1,495,000	5.00	2.84	JG2
1,570,000	5.00	2.83	JH0
1,655,000	5.00	2.90	JJ6
1,740,000	5.00	2.98	JK3
1,825,000	5.00	3.06	JL1
1,920,000	5.00	3.09	JM9
2,020,000	5.00	3.10	JN7
2,125,000	5.00	$3.19^{(2)}$	JP2
2,230,000	5.00	$3.24^{(2)}$	JQ0
2,345,000	5.00	$3.28^{(2)}$	JR8
2,465,000	5.00	$3.34^{(2)}$	JS6
2,595,000	5.00	$3.42^{(2)}$	JT4
2,725,000	5.00	$3.52^{(2)}$	JU1
2,865,000	5.00	$3.62^{(2)}$	JV9
3,010,000	5.00	$3.68^{(2)}$	JW7
3,165,000	5.00	$3.74^{(2)}$	JX5
3,330,000	5.00	$3.79^{(2)}$	JY3
	Amount \$805,000 1,355,000 1,425,000 1,495,000 1,570,000 1,655,000 1,740,000 1,825,000 1,920,000 2,020,000 2,125,000 2,230,000 2,345,000 2,465,000 2,595,000 2,725,000 2,865,000 3,010,000 3,165,000	Amount Rate \$805,000 5.00% 1,355,000 5.00 1,425,000 5.00 1,495,000 5.00 1,570,000 5.00 1,655,000 5.00 1,740,000 5.00 1,825,000 5.00 1,920,000 5.00 2,020,000 5.00 2,125,000 5.00 2,345,000 5.00 2,465,000 5.00 2,725,000 5.00 2,725,000 5.00 2,865,000 5.00 3,010,000 5.00 3,165,000 5.00	Amount Rate Yield \$805,000 5.00% 2.93% 1,355,000 5.00 2.85 1,425,000 5.00 2.85 1,495,000 5.00 2.84 1,570,000 5.00 2.90 1,740,000 5.00 2.98 1,825,000 5.00 3.06 1,920,000 5.00 3.10 2,125,000 5.00 3.19(2) 2,230,000 5.00 3.24(2) 2,345,000 5.00 3.28(2) 2,465,000 5.00 3.34(2) 2,595,000 5.00 3.52(2) 2,865,000 5.00 3.68(2) 3,010,000 5.00 3.68(2) 3,165,000 5.00 3.74(2)

(Interest to accrue from the Dated Date)

\$42,375,000 Term Bonds

\$19,015,000 4.25% Term Bond due February 15, 2049 – Price \$99.845 (yield 4.26%) CUSIP Suffix No. JZ0⁽¹⁾ \$23,360,000 4.00% Term Bond due February 15, 2054 – Price \$95.176 (yield 4.29%) CUSIP Suffix No. KA3⁽¹⁾

(Interest to accrue from the Dated Date)

⁽¹⁾ CUSIP® is a registered trademark of the American Bankers Association. CUSIP Global Services ("CGS") is managed on behalf of the American Bankers Association by FactSet Research Systems Inc. Copyright(c) 2024 CGS. All rights reserved. CUSIP® data herein is provided by CGS. This data is not intended to create a database and does not serve in any way as a substitute for the CGS database. CUSIP® numbers are provided for convenience of reference only. None of the District, the Financial Advisor, the Underwriters or their agents or counsel assume responsibility for the accuracy of such numbers.

⁽²⁾ Yield calculated based on the assumption that the Bonds denoted and sold at a premium will be redeemed on August 15, 2034, the first optional call date for such Bonds, at a redemption price of par, plus accrued interest to the redemption date.

WHITESBORO INDEPENDENT SCHOOL DISTRICT

BOARD OF TRUSTEES

	Date Initially	Current Term	
<u>Name</u>	Elected	Expires	Occupation
Jeff Patterson, President	2015	2027	Fire Chief
Kevin Hartless, Vice President	2021	2027	Fire Chief
Michael Parish, Secretary	2019	2025	Retail
Shannon Blake, Member	2019	2025	Accountant
Michael Hinsley, Member	2021	2026	Real Estate / Business Owner
Austin Miles, Member	2023	2026	Farm Bureau Agent
Aaron Park, Member	2023	2026	Lumber Sales & Acquisitions

APPOINTED OFFICIALS

<u>Name</u>	<u>Position</u>	Length of Education Service	Length of Service with District
Ryan Harper	Superintendent	22 Years	10 Years
Ryan Prock	Assistant Superintendent	21 Years	4 Years

CONSULTANTS AND ADVISORS

Norton Rose Fulbright US LLP, Dallas, Texas Bond Counsel

SAMCO Capital Markets, Inc., Plano, Texas Financial Advisor

Morgan, Davis, & Company, P.C., Greenville, Texas Certified Public Accountants

For additional information, contact:

Ryan Harper Superintendent Whitesboro Independent School District 115 Fourth Street Whitesboro, Texas 76273 (903) 564-4200 Brian Grubbs / Doug Whitt SAMCO Capital Markets, Inc. 5800 Granite Parkway, Suite 210 Plano, Texas 75024 (214) 765-1470 (214) 279-8683 (Fax)

USE OF INFORMATION IN OFFICIAL STATEMENT

This Official Statement, which includes the cover page and the Appendices hereto, does not constitute an offer to sell or the solicitation of an offer to buy in any jurisdiction to any person to whom it is unlawful to make such offer. solicitation or sale.

No dealer, broker, salesperson or other person has been authorized to give information or to make any representation other than those contained in this Official Statement, and, if given or made, such other information or representations must not be relied upon.

The Underwriters have provided the following sentence for inclusion in this Official Statement. The Underwriters have reviewed the information in the Official Statement pursuant to their respective responsibilities to investors under the federal securities laws, but the Underwriters do not guarantee the accuracy or completeness of such information.

The information set forth herein has been obtained from the District and other sources believed to be reliable, but such information is not guaranteed as to accuracy or completeness and is not to be construed as the promise or guarantee of the Financial Advisor or the Underwriters. This Official Statement contains, in part, estimates and matters of opinion which are not intended as statements of fact, and no representation is made as to the correctness of such estimates and opinions, or that they will be realized.

The information and expressions of opinion contained herein are subject to change without notice, and neither the delivery of this Official Statement nor any sale made hereunder shall, under any circumstances, create any implication that there has been no change in the affairs of the District or other matters described herein. See "APPENDIX E - THE PERMANENT SCHOOL FUND GUARANTEE PROGRAM – PSF Continuing Disclosure Undertaking" and "CONTINUING DISCLOSURE OF INFORMATION" for a description of the Texas Education Agency's ("TEA") and the District's undertakings to provide certain information on a continuing basis.

THE BONDS ARE EXEMPT FROM REGISTRATION WITH THE UNITED STATES SECURITIES AND EXCHANGE COMMISSION AND CONSEQUENTLY HAVE NOT BEEN REGISTERED THEREWITH. THE REGISTRATION, QUALIFICATION, OR EXEMPTION OF THE BONDS IN ACCORDANCE WITH APPLICABLE SECURITIES LAW PROVISIONS OF THE JURISDICTIONS IN WHICH THE BONDS HAVE BEEN REGISTERED, QUALIFIED, OR EXEMPTED SHOULD NOT BE REGARDED AS A RECOMMENDATION THEREOF.

IN CONNECTION WITH THIS OFFERING, THE UNDERWRITERS MAY OVER-ALLOT OR EFFECT TRANSACTIONS WHICH STABILIZE THE MARKET PRICE OF THE BONDS AT A LEVEL ABOVE THAT WHICH MIGHT OTHERWISE PREVAIL IN THE OPEN MARKET. SUCH STABILIZING, IF COMMENCED, MAY BE DISCONTINUED AT ANY TIME

NONE OF THE DISTRICT, ITS FINANCIAL ADVISOR, OR THE UNDERWRITERS MAKE ANY REPRESENTATION OR WARRANTY WITH RESPECT TO THE INFORMATION CONTAINED IN THIS OFFICIAL STATEMENT REGARDING THE DEPOSITORY TRUST COMPANY OR ITS BOOK-ENTRY-ONLY SYSTEM DESCRIBED UNDER "BOOK-ENTRY-ONLY SYSTEM" OR THE AFFAIRS OF THE TEA DESCRIBED UNDER "APPENDIX E - THE PERMANENT SCHOOL FUND GUARANTEE PROGRAM", AS SUCH INFORMATION WAS PROVIDED BY THE DEPOSITORY TRUST COMPANY AND THE TEA, RESPECTIVELY.

THIS OFFICIAL STATEMENT CONTAINS "FORWARD-LOOKING" STATEMENTS WITHIN THE MEANING OF SECTION 21E OF THE SECURITIES EXCHANGE ACT OF 1934, AS AMENDED. SUCH STATEMENTS MAY INVOLVE KNOWN AND UNKNOWN RISKS, UNCERTAINTIES AND OTHER FACTORS WHICH MAY CAUSE THE ACTUAL RESULTS, PERFORMANCE AND ACHIEVEMENTS TO BE DIFFERENT FROM THE FUTURE RESULTS, PERFORMANCE AND ACHIEVEMENTS EXPRESSED OR IMPLIED BY SUCH FORWARD-LOOKING STATEMENTS. INVESTORS ARE CAUTIONED THAT THE ACTUAL RESULTS COULD DIFFER MATERIALLY FROM THOSE SET FORTH IN THE FORWARD-LOOKING STATEMENTS. SEE "FORWARD LOOKING STATEMENTS" HEREIN.

The agreements of the District and others related to the Bonds are contained solely in the contracts described herein. Neither this Official Statement nor any other statement made in connection with the offer or sale of the Bonds is to be construed as constituting an agreement with the purchaser of the Bonds. INVESTORS SHOULD READ THE ENTIRE OFFICIAL STATEMENT, INCLUDING ALL APPENDICES ATTACHED HERETO, TO OBTAIN INFORMATION ESSENTIAL TO MAKING AN INFORMED INVESTMENT DECISION.

TABLE OF CONTENTS

SELECTED DATA FROM THE OFFICIAL STATEMENT1	CURRENT PUBLIC SCHOOL FINANCE SYSTEM	7
INTRODUCTORY STATEMENT2	AD VALOREM TAX PROCEDURES	11
THE BONDS 2	TAX RATE LIMITATIONS	13
Authorization and Purpose2	THE PROPERTY TAX CODE AS APPLIED TO THE DISTRICT	15
General Description2	EMPLOYEES' RETIREMENT PLAN AND OTHER POST-EMPLOYMEN	Т
Optional Redemption2	BENEFITS	15
Mandatory Sinking Fund Redemption2	RATING	15
Notice of Redemption and DTC Notices	LEGAL MATTERS	15
Security3	TAX MATTERS	16
Permanent School Fund Guarantee3	LEGAL INVESTMENTS AND ELIGIBILITY TO SECURE PUBLIC FUNDS	S IN
Legality3	TEXAS	17
Payment Record3	INVESTMENT POLICES	17
Amendments3	REGISTRATION AND QUALIFICATION OF BONDS FOR SALE	19
Defeasance3	CYBERSECURITY RISK MANAGEMENT	19
Sources and Uses of Funds4	FINANCIAL ADVISOR	19
REGISTERED OWNERS' REMEDIES4	CONTINUING DISCLOSURE OF INFORMATION	19
BOOK-ENTRY-ONLY SYSTEM5	LITIGATION	21
REGISTRATION, TRANSFER AND EXCHANGE6	FORWARD LOOKING STATEMENTS	21
THE PERMANENT SCHOOL FUND GUARANTEE PROGRAM6	UNDERWRITING	21
STATE AND LOCAL FUNDING OF SCHOOL DISTRICTS IN TEXAS7	CONCLUDING STATEMENT	21

Financial Information of the District	Appendix A
General Information Regarding the District and Its Economy	Appendix B
Form of Legal Opinion of Bond Counsel	Appendix C
Audited Financial Report Fiscal Year Ended August 31, 2023	Appendix D
The Permanent School Fund Guarantee Program	Appendix E

SELECTED DATA FROM THE OFFICIAL STATEMENT

The selected data is subject in all respects to the more complete information and definitions contained or incorporated in this Official Statement. The offering of the Bonds to potential investors is made only by means of this entire Official Statement. No person is authorized to detach this page from this Official Statement or to otherwise use it without the entire Official Statement.

The District

The Whitesboro Independent School District (the "District") is a political subdivision of the State of Texas located in Grayson and Cooke Counties, Texas. The District is governed by a seven-member Board of Trustees (the "Board"). Policy-making and supervisory functions are the responsibility of, and are vested in, the Board. The Board delegates administrative responsibilities to the Superintendent of Schools who is the chief administrative officer of the District. Support services are

supplied by consultants and advisors.

The Bonds

The Bonds are being issued in the principal amount of \$85,040,000 pursuant to the Constitution and general laws of the State of Texas, particularly Sections 45.001 and 45.003(b)(1), Texas Education Code, as amended, an election held in the District on May 4, 2024 and the order adopted by the Board on August 19, 2024 (the "Order"). Proceeds from the sale of the Bonds will be used for the purpose of (i) designing, constructing, renovating, improving, upgrading, updating, acquiring, and equipping school facilities (and any necessary or related removal of existing facilities) and the purchase of new school buses, (ii) designing, constructing, renovating, improving, upgrading, updating, acquiring, and equipping a multipurpose activity center and (iii) paying the costs of issuing the Bonds. (See "THE BONDS - Authorization and Purpose")

The initial Paying Agent/Registrar is BOKF, NA, Dallas, Texas. The District intends to use the Book-Entry-Only System of DTC. (See "BOOK-ENTRY-ONLY SYSTEM.") Paying Agent/Registrar

The Bonds will constitute direct and voted obligations of the District, payable as to principal and Security interest from ad valorem taxes levied annually against all taxable property located within the District, without legal limitation as to rate or amount. Payments of principal and interest on the Bonds will be

Further secured by the corpus of the Permanent School Fund of Texas. (See "THE BONDS – Security", "STATE AND LOCAL FUNDING OF SCHOOL DISTRICTS IN TEXAS", "CURRENT PUBLIC SCHOOL FINANCE SYSTEM" and "APPENDIX E - THE PERMANENT SCHOOL FUND

GUARANTEE PROGRAM.")

Redemption The Bonds maturing on and after February 15, 2035 are subject to redemption at the option of the District in whole or in part in principal amounts of \$5,000 or any multiple thereof, on August 15, 2034 or any date thereafter, at a price equal to the principal amount thereof, plus accrued interest

to the date of redemption. In addition, the Term Bonds (hereafter defined) are subject to mandatory sinking fund redemption as described herein. (See "THE BONDS – Optional Redemption." and "THE BONDS – Mandatory Sinking Fund Redemption.")

The District has received conditional approval from the Texas Education Agency for the payment of the Bonds to be guaranteed under the Permanent School Fund Guarantee Program, which guarantee **Permanent School Fund Guarantee** will automatically become effective when the Attorney General of Texas approves the Bonds. (See "THE BONDS – Permanent School Fund Guarantee" and "APPENDIX E – THE PERMANENT SCHOOL FUND GUARANTEE PROGRAM.")

Rating

The Bonds are rated "Aaa" by Moody's Investors Service, Inc. ("Moody's") based upon the guaranteed repayment thereof under the Permanent School Fund Guarantee Program of the TEA. The District's unenhanced, underlying rating, including the Bonds, is "Aa3" by Moody's. (See "APPENDIX E - THE PERMANENT SCHOOL FUND GUARANTEE PROGRAM" and "RATING"

In the opinion of Bond Counsel for the District, interest on the Bonds is excludable from gross **Tax Matters** income for federal income tax purposes under statutes, regulations, published rulings and court

decisions existing on the date thereof, subject to the matters described under "TAX MATTERS" herein. (See "TAX MATTERS" and "Appendix C - Form of Legal Opinion of Bond Counsel.")

The District has never defaulted on the payment of its bonded indebtedness. **Payment Record**

Delivery of the Bonds is subject to the approval by the Attorney General of the State of Texas and the rendering of an opinion as to legality by Norton Rose Fulbright US LLP, Dallas, Texas, Bond Counsel. (See "Appendix C – Form of Legal Opinion of Bond Counsel.") **Legal Opinion**

When issued, anticipated to occur on or about September 17, 2024. Delivery

INTRODUCTORY STATEMENT

This Official Statement, including Appendices A, B and D, has been prepared by the Whitesboro Independent School District (the "District"), a political subdivision of the State of Texas located in Grayson and Cooke Counties, Texas, in connection with the offering by the District of its Unlimited Tax School Building Bonds, Series 2024 (the "Bonds").

All financial and other information presented in this Official Statement has been provided by the District from its records, except for information expressly attributed to other sources. The presentation of information, including tables of receipts from taxes and other sources, is intended to show recent historic information, and is not intended to indicate future or continuing trends in the financial position or other affairs of the District. No representation is made that past experience, as is shown by such financial and other information, will necessarily continue or be repeated in the future.

There follows in this Official Statement descriptions of the Bonds, the order (the "Order") adopted by the Board of Trustees of the District (the "Board") on August 19, 2024, authorizing the issuance of the Bonds and certain other information about the District and its finances. All descriptions of documents contained herein are only summaries and are qualified in their entirety by reference to each such document. Copies of such documents may be obtained upon request by writing the Whitesboro Independent School District, 115 Fourth Street, Whitesboro, Texas 76273 and, during the offering period, from the Financial Advisor, SAMCO Capital Markets, Inc., 5800 Granite Parkway, Suite 210, Plano, Texas 75024, by electronic mail or upon payment of reasonable copying, mailing, and handling charges.

This Official Statement speaks only as of its date, and the information contained herein is subject to change. A copy of the Final Official Statement pertaining to the Bonds will be deposited with the Municipal Securities Rulemaking Board through its Electronic Municipal Market Access (EMMA) system. See "CONTINUING DISCLOSURE OF INFORMATION" herein for a description of the District's undertaking to provide certain information on a continuing basis.

THE BONDS

Authorization and Purpose

The Bonds are being issued in the principal amount of \$85,040,000 pursuant to the Constitution and general laws of the State, including particularly Sections 45.001 and 45.003(b)(1), as amended, Texas Education Code, an election held in the District on May 4, 2024 (the "Election") and the Order adopted on August 19, 2024 (the "Order"). Proceeds from the sale of the Bonds will be used for the purpose (i) designing, constructing, renovating, improving, upgrading, updating, acquiring, and equipping school facilities (and any necessary or related removal of existing facilities) and the purchase of new school buses, (ii) designing, constructing, renovating, improving, upgrading, updating, acquiring, and equipping a multipurpose activity center and (iii) paying the costs of issuing the Bonds.

General Description

The Bonds are dated September 1, 2024 (the "Dated Date") and will bear interest from the Dated Date. The Bonds will mature on the dates and in the principal amounts set forth on the inside cover page of this Official Statement. Interest on the Bonds will be computed on the basis of a 360-day year of twelve months, and is payable initially on February 15, 2025, and on each February 15 and August 15 thereafter until stated maturity or prior redemption.

The Bonds will be issued only as fully registered bonds. The Bonds will be issued in the denominations of \$5,000 of principal amount or any integral multiple thereof within a stated maturity. Interest on the Bonds is payable by check mailed on or before each interest payment date by the Paying Agent/Registrar, initially, BOKF, NA, Dallas, Texas, to the registered owner at the last known address as it appears on the Paying Agent/Registrar's books on the Record Date (as defined herein) or by such other customary banking arrangement acceptable to the Paying Agent/Registrar and the registered owner to whom interest is to be paid, provided, however, that such person shall bear all risk and expense of such other arrangements. Principal of the Bonds will be payable only upon presentation of such Bonds at the corporate trust office of the Paying Agent/Registrar at stated maturity or prior redemption. So long as the Bonds are registered in the name of CEDE & CO. or other nominee for The Depository Trust Company, New York, New York ("DTC"), payments of principal and interest of the Bonds will be made as described in "BOOK-ENTRY-ONLY SYSTEM" herein.

If the date for any payment due on any Bond shall be a Saturday, Sunday, legal holiday, or day on which banking institutions in the city in which the designated office of the Paying Agent/Registrar is located are authorized by law or executive order to close, then the date for such payment shall be the next succeeding day which is not such a day. The payment on such date shall have the same force and effect as if made on the original date payment was due.

Optional Redemption

The Bonds maturing on and after February 15, 2035 are subject to redemption at the option of the District in whole or in part in principal amounts of \$5,000 or any multiple thereof, on August 15, 2034 or any date thereafter, at a price equal to the principal amount thereof, plus accrued interest to the date of redemption. If less than all of the Bonds are to be redeemed, the District shall determine the amounts and maturities thereof to be redeemed and shall direct the Paying Agent/Registrar to select by lot the Bonds, or portions thereof, to be redeemed.

Mandatory Sinking Fund Redemption

In addition to the optional redemption provision described above, the Bonds maturing on February 15, 2049 and February 15, 2054 (the "Term Bonds") are subject to mandatory sinking fund redemption prior to their stated maturity, and will be redeemed by the District, at a redemption price equal to the principal amount thereof plus interest accrued thereon to the redemption date, on the dates and in the principal amounts shown in the following schedule:

Term Bonds		Term Bonds		
February 15, 2049		February 15, 2054		
Date		Date		
(2/15)	<u>Amount</u>	(2/15)	<u>Amount</u>	
2045	\$3,485,000	2050	\$4,305,000	
2046	3,640,000	2051	4,480,000	
2047	3,795,000	2052	4,665,000	
2048	3,960,000	2053	4,855,000	
2049*	4,135,000	2054*	5,055,000	

2

^{*}Stated Maturity

Approximately forty-five (45) days prior to each mandatory redemption date for any Term Bond, the Paying Agent/Registrar shall randomly select by lot or other customary method the numbers of the Term Bonds within the applicable Stated Maturity to be redeemed on the next following February 15 from moneys set aside for that purpose in the Interest and Sinking Fund (as defined in the Bond Order). Any Term Bonds not selected for prior redemption shall be paid on the date of their Stated Maturity.

The principal amount of a Term Bond required to be redeemed pursuant to the operation of such mandatory redemption provisions shall be reduced, at the option of the District, by the principal amount of any Term Bonds of such Stated Maturity which, at least fifty (50) days prior to the mandatory redemption date (i) shall have been acquired by the District at a price not exceeding the principal amount of such Term Bonds plus accrued interest to the date of purchase, thereof, and delivered to the Paying Agent/Registrar for cancellation, (ii) shall have been purchased and canceled by the Paying Agent/Registrar at the request of the District at a price not exceeding the principal amount of such Term Bonds plus accrued interest to the date of purchase, or (iii) shall have been redeemed pursuant to the optional redemption provisions set forth above and not theretofore credited against a mandatory redemption requirement.

Notice of Redemption and DTC Notices

Not less than 30 days prior to a redemption date for the Bonds, the District shall cause a notice of redemption to be sent by United States mail, first class, postage prepaid, to each registered owner of a Bond to be redeemed, in whole or in part, at the address of the registered owner appearing on the registration books of the Paying Agent/Registrar at the close of business on the business day next preceding the date of mailing such notice. ANY NOTICE OF REDEMPTION SO MAILED SHALL BE CONCLUSIVELY PRESUMED TO HAVE BEEN DULY GIVEN IRRESPECTIVE OF WHETHER RECEIVED BY THE BONDHOLDER, AND, SUBJECT TO PROVISION FOR PAYMENT OF THE REDEMPTION PRICE HAVING BEEN MADE AND THE SATISFACTION OF ANY OTHER CONDITION SPECIFIED IN THE NOTICE, INTEREST ON THE REDEEMED BONDS SHALL CEASE TO ACCRUE FROM AND AFTER SUCH REDEMPTION DATE NOTWITHSTANDING THAT A BOND HAS NOT BEEN PRESENTED FOR PAYMENT.

The Paying Agent/Registrar and the District, so long as a Book-Entry-Only System is used for the Bonds, will send any notice of redemption, notice of proposed amendment to the Order or other notices with respect to the Bonds only to DTC. Any failure by DTC to advise any DTC participant, or of any DTC participant or indirect participant to notify the beneficial owner, shall not affect the validity of the redemption of the Bonds called for redemption or any other action premised on any such notice. Redemption of portions of the Bonds by the District will reduce the outstanding principal amount of such Bonds held by DTC. In such event, DTC may implement, through its Book-Entry-Only System, a redemption of such Bonds held for the account of DTC participants in accordance with its rules or other agreements with DTC participants and then DTC participants and indirect participants may implement a redemption of such Bonds from the beneficial owners. Any such selection of Bonds to be redeemed will not be governed by the Order and will not be conducted by the District or the Paying Agent/Registrar. Neither the District nor the Paying Agent/Registrar will have any responsibility to DTC participants, indirect participants or the persons for whom DTC participants act as nominees, with respect to the payments on the Bonds or the providing of notice to DTC participants, indirect participants, or beneficial owners of the selection of portions of the Bonds for redemption. See "BOOK-ENTRY-ONLY SYSTEM" herein.

Security

The Bonds are direct and voted obligations of the District and are payable as to both principal and interest from ad valorem taxes levied annually on all taxable property within the District, without legal limitation as to rate or amount. The District has received conditional approval from the Texas Education Agency for the payment of the Bonds to be guaranteed under the State of Texas Permanent School Fund Guarantee Program (hereinafter defined), which guarantee will automatically become effective when the Attorney General of Texas approves the Bonds. (See "STATE AND LOCAL FUNDING OF SCHOOL DISTRICTS IN TEXAS", "CURRENT PUBLIC SCHOOL FINANCE SYSTEM", and "APPENDIX E - THE PERMANENT SCHOOL FUND GUARANTEE PROGRAM").

Permanent School Fund Guarantee

In connection with the sale of the Bonds, the District has received conditional approval from the Commissioner of Education of the State for the guarantee of the Bonds under the Permanent School Fund Guarantee Program (Chapter 45, Subchapter C, of the Texas Education Code, as amended). Subject to meeting certain conditions discussed under the heading "APPENDIX E - THE PERMANENT SCHOOL FUND GUARANTEE PROGRAM" herein, the Bonds will be absolutely and unconditionally guaranteed by the Corpus of the Permanent School Fund of the State of Texas. In the event of a payment default by the District, registered owners will receive all payments due from the corpus of the Permanent School Fund.

In the event the District defeases any of the Bonds, the payment of such defeased Bonds will cease to be guaranteed by the Permanent School Fund Guarantee. See "APPENDIX E - THE PERMANENT SCHOOL FUND GUARANTEE PROGRAM" and "REGISTERED OWNERS' REMEDIES" herein.

Legality

The Bonds are offered when, as and if issued, subject to the approval of legality by the Attorney General of the State and Norton Rose Fulbright US LLP, Dallas, Texas, Bond Counsel. (See "LEGAL MATTERS" and "APPENDIX C – FORM OF LEGAL OPINION OF BOND COUNSEL").

Payment Record

The District has never defaulted on the payment of its bonded indebtedness.

Amendments

The District, may, without the consent of or notice to any holders of the Bonds, from time to time and at any time, amend the Order in any manner not detrimental to the interests of the holders of the Bonds, including the curing of any ambiguity, inconsistency, or formal defect or omission therein. In addition, the District may, with the written consent of holders of the Bonds holding a majority in aggregate principal amount of the Bonds then outstanding, amend, add to, or rescind any of the provisions of the Order; provided, however, that, without the consent of all holders of outstanding Bonds, no such amendment, addition, or rescission shall (1) extend the time or times of payment of the principal of, premium, if any, and interest on the Bonds, reduce the principal amount thereof or the rate of interest thereon, or in any other way modify the terms of payment of the principal of, redemption premium, if any, or interest on the Bonds, (2) give any preference to any Bond over any other Bond, or (3) reduce the aggregate principal amount of Bonds required to be held by holders for consent to any such amendment, addition, or rescission.

Defeasance

The Order provides for the defeasance of the Bonds when payment of the principal amount of the Bonds plus interest accrued on the Bonds to their due date (whether such due date be by reason of stated maturity, redemption, or otherwise) is provided by irrevocably depositing with a paying agent, or other authorized escrow agent, in trust (1) money in an amount sufficient to make such payment and/or (2) Government Securities, that will mature as to principal and interest in such amounts and at such times to

insure the availability, without reinvestment, of sufficient money to make such payment, and all necessary and proper fees, compensation and expenses of the paying agent for the Bonds, and thereafter the District will have no further responsibility with respect to amounts available to such paying agent (or other financial institution permitted by applicable law) for the payment of such defeased bonds, including any insufficiency therein caused by the failure of such paying agent (or other financial institution permitted by applicable law) to receive payment when due on the Government Securities. The District has additionally reserved the right, subject to satisfying the requirements of (1) and (2) above, to substitute other Government Securities originally deposited, to reinvest the uninvested moneys on deposit for such defeasance and to withdraw for the benefit of the District moneys in excess of the amount required for such defeasance. The Order provides that "Government Securities" means (a) direct, noncallable obligations of the United States of America, including obligations that are unconditionally guaranteed by the United States of America, including obligations that are unconditionally guaranteed or insured by the agency or instrumentality of the United States of America, including obligations that are unconditionally guaranteed or insured by the agency or instrumentality and that, on the date of their acquisition or purchaser by the District, are rated as to investment quality by a nationally recognized investment rating firm not less than AAA or its equivalent, (c) noncallable obligations of a state or an agency or a county, municipality, or other political subdivision of a state that have been refunded and that, on the date of their acquisition or purchaser by the District, are rated as to investment quality by a nationally recognized investment rating firm not less than AAA or its equivalent, and (d) any other then authorized securities or obligations under applicable State law that may be used to d rating category.

Upon such deposit as described above, such Bonds shall no longer be regarded to be outstanding or unpaid. After firm banking and financial arrangements for the discharge and final payment of the Bonds have been made as described above, all rights of the District to initiate proceedings to call the Bonds for redemption or take any other action amending the terms of the Bonds are extinguished; provided, however, the District has the option, to be exercised at the time of the defeasance of the Bonds, to call for redemption at an earlier date those Bonds which have been defeased to their maturity date, if the District (i) in the proceedings providing for the firm banking and financial arrangements, expressly reserves the right to call the Bonds for redemption, (ii) gives notice of the reservation of that right to the owners of the Bonds immediately following the making of the firm banking and financial arrangements, and (iii) directs that notice of the reservation be included in any redemption notices that it authorizes.

Defeasance of the Bonds will automatically cancel the Permanent School Fund Guarantee with respect to those defeased Bonds.

Sources and Uses of Funds

The proceeds from the sale of the Bonds will be applied approximately as follows:

_						
٠.	n	п	r	•	Δ	•

Sources		
Par Amount of Bonds	\$	85,040,000.00
Net Reoffering Premium		3,721,678.00
Accrued Interest on Bonds		172,257.22
Total Sources of Funds	\$ _	88,933,935.22
Uses		
Deposit to Construction Fund	\$	88,000,000.00
Costs of Issuance		323,778.15
Underwriters' Discount		437,899.85
Deposit to Interest and Sinking Fund	_	172,257.22
Total Uses of Funds	\$	88,933,935.22

REGISTERED OWNERS' REMEDIES

REGISTERED OWNERS' REMEDIES

If the District defaults in the payment, when due, of principal or interest, or redemption price of the Bonds when due, or if it fails to make payments into any fund or funds created in the Order, or defaults in the observation or performance of any other covenants, conditions, or obligations set forth in the Order, and the State fails to honor the Permanent School Fund Guarantee as hereinafter discussed, the failure to perform which materially, adversely affects the rights of the owners, including but not limited to, their prospective ability to be repaid in accordance with the Order any registered owner may seek a writ of mandamus from a court of proper jurisdiction to compel the District to make such payment or observe and perform such covenants, obligations, or conditions. The issuance of a writ of mandamus may be sought if there is no other available remedy at law to compel performance of the Bonds or the Order and the District's obligations are not uncertain or disputed as well as to enforce the rights of payment under the Permanent School Fund Guarantee. The issuance of a writ of mandamus is controlled by equitable principles, and rests with the discretion of the court, but may not be arbitrarily refused. There is no acceleration of maturity of the Bonds in the event of default and, consequently, the remedy of mandamus may have to be relied upon from year to year. The Order does not provide for the appointment of a trustee to represent the interest of the owners upon any failure of the District to perform in accordance with the terms of the Order, or upon any other condition and accordingly all legal actions to enforce such remedies would have to be undertaken at the initiative of, and be financed by, the registered owners. The Texas Supreme Court ruled in Tooke v. City of Mexia, 197 S.W.3d 325 (Tex. 2006), that a waiver of sovereign immunity in a contractual dispute must be provided for by statute in "clear and unambiguous" language. Chapter 1371, Texas Government Code, as a

Therefore, should the District avail itself of Chapter 9 protection from creditors, the ability to enforce creditors' rights would be subject to the approval of the Bankruptcy Court (which could require that the action be heard in Bankruptcy Court instead of other federal or state court); and the Bankruptcy Code provides for broad discretionary powers of a Bankruptcy Court in administering any proceeding brought before it. See "APPENDIX E - THE PERMANENT SCHOOL FUND GUARANTEE PROGRAM" herein for a description of the procedures to be followed for payment of the Bonds by the Permanent School Fund in the event the District fails to make a payment on the Bonds when due. The opinion of Bond Counsel will note that all opinions relative to the enforceability of the Order and the Bonds are qualified with respect to the customary rights of debtors relative to their creditors and by general principles of equity which permit the exercise of judicial discretion.

BOOK-ENTRY-ONLY SYSTEM

This section describes how ownership of the Bonds is to be transferred and how the principal of, premium, if any, and interest on the Bonds are to be paid to and credited by DTC while the Bonds are registered in its nominee name. The information in this section concerning DTC and the Book-Entry-Only System has been provided by DTC for use in disclosure documents such as this Official Statement. The District, the Financial Advisor and the Underwriters believe the source of such information to be reliable, but take no responsibility for the accuracy or completeness thereof.

The District and the Underwriters cannot and do not give any assurance that (1) DTC will distribute payments of debt service on the Bonds, or redemption notices or other notices to DTC Participants, (2) DTC Participants or others will distribute debt service payments paid to DTC or its nominee (as the registered owner of the Bonds), or redemption notices or other notices to the Beneficial Owners, or that they will do so on a timely basis, or (3) DTC will serve and act in the manner described in this Official Statement. The current rules applicable to DTC are on file with the United States Securities and Exchange Commission, and the current procedures of DTC to be followed in dealing with DTC Participants are on file with DTC.

DTC will act as securities depository for the Bonds. The Bonds will be issued as fully-registered securities registered in the name of Cede & Co. (DTC's partnership nominee) or such other name as may be requested by an authorized representative of DTC. One fully-registered Bond certificate will be issued for each stated maturity of the Bonds, each in the aggregate principal amount of such maturity and will be deposited with DTC.

DTC, the world's largest securities depository, is a limited-purpose trust company organized under the New York Banking Law, a "banking organization" within the meaning of the New York Banking Law, a member of the Federal Reserve System, a "clearing corporation" within the meaning of the New York Uniform Commercial Code, and a "clearing agency" registered pursuant to the provisions of Section 17A of the Securities Exchange Act of 1934. DTC holds and provides asset servicing for over 3.5 million issues of U.S. and non-U.S. equity issues, corporate and municipal debt issues, and money market instruments (from over 100 countries) that DTC's participants ("Direct Participants") deposit with DTC. DTC also facilitates the post-trade settlement among Direct Participants of sales and other securities transactions in deposited securities, through electronic computerized book-entry transfers and pledges between Direct Participants' accounts. This eliminates the need for physical movement of securities certificates. Direct Participants include both U.S. and non-U.S. securities brokers and dealers, banks, trust companies, clearing corporations, and certain other organizations. DTC is a wholly-owned subsidiary of The Depository Trust & Clearing Corporation ("DTCC"). DTCC is the holding company for DTC, National Securities Clearing Corporation and Fixed Income Clearing Corporation, all of which are registered clearing agencies. DTCC is owned by the users of its regulated subsidiaries. Access to the DTC system is also available to others such as both U.S. and non-U.S. securities brokers and dealers, banks, trust companies, and clearing corporations that clear through or maintain a custodial relationship with a Direct Participant, either directly or indirectly ("Indirect Participants"). DTC has a S&P Global Ratings rating of AA+. The DTC Rules applicable to its Participants are on file with the United States Securities and Exchange Commission. More information about DTC can be found at www.dtcc.com.

Purchases of Bonds under the DTC system must be made by or through Direct Participants, which will receive a credit for the Bonds on DTC's records. The ownership interest of each actual purchaser of each Bond ("Beneficial Owner") is in turn to be recorded on the Direct and Indirect Participants' records. Beneficial Owners will not receive written confirmation from DTC of their purchase. Beneficial Owners are, however, expected to receive written confirmations providing details of the transaction, as well as periodic statements of their holdings, from the Direct or Indirect Participant through which the Beneficial Owner entered into the transaction. Transfers of ownership interests in the Bonds are to be accomplished by entries made on the books of Direct and Indirect Participants acting on behalf of Beneficial Owners. Beneficial Owners will not receive certificates representing their ownership interests in Bonds, except in the event that use of the book-entry system for the Bonds is discontinued.

To facilitate subsequent transfers, all Bonds deposited by Direct Participants with DTC are registered in the name of DTC's partnership nominee, Cede & Co., or such other name as may be requested by an authorized representative of DTC. The deposit of Bonds with DTC and their registration in the name of Cede & Co. or such other DTC nominee do not effect any change in beneficial ownership. DTC has no knowledge of the actual Beneficial Owners of the Bonds; DTC's records reflect only the identity of the Direct Participants to whose accounts such Bonds are credited, which may or may not be the Beneficial Owners. The Direct and Indirect Participants will remain responsible for keeping account of their holdings on behalf of their customers. Conveyance of notices and other communications by DTC to Direct Participants, by Direct Participants to Indirect Participants, and by Direct Participants and Indirect Participants to Beneficial Owners will be governed by arrangements among them, subject to any statutory or regulatory requirements as may be in effect from time to time. Beneficial Owners of Bonds may wish to take certain steps to augment the transmission to them of notices of significant events with respect to the Bonds, such as redemptions, tenders, defaults, and proposed amendments to the Bond documents. For example, Beneficial Owners of Bonds may wish to ascertain that the nominee holding the Bonds for their benefit has agreed to obtain and transmit notices to Beneficial Owners. In the alternative, Beneficial Owners may wish to provide their names and addresses to the registrar and request that copies of notices be provided directly to them.

Redemption notices shall be sent to DTC. If less than all of the Bonds within a maturity are being redeemed, DTC's practice is to determine by lot the amount of the interest of each Direct Participant in such maturity to be redeemed.

Neither DTC nor Cede & Co. (nor any other DTC nominee) will consent or vote with respect to Bonds unless authorized by a Direct Participant in accordance with DTC's MMI Procedures. Under its usual procedures, DTC mails an Omnibus Proxy to the District as soon as possible after the record date. The Omnibus Proxy assigns Cede & Co.'s consenting or voting rights to those Direct Participants to whose accounts Bonds are credited on the record date (identified in a listing attached to the Omnibus Proxy).

All payments on the Bonds will be made to Cede & Co., or such other nominee as may be requested by an authorized representative of DTC. DTC's practice is to credit Direct Participants' accounts upon DTC's receipt of funds and corresponding detail information from the District or the Paying Agent/Registrar, on payable date in accordance with their respective holdings shown on DTC's records. Payments by Participants to Beneficial Owners will be governed by standing instructions and customary practices, as is the case with securities held for the accounts of customers in bearer form or registered in "street name," and will be the responsibility of such Participant and not of DTC, the Paying Agent/Registrar, or the District, subject to any statutory or regulatory requirements as may be in effect from time to time. All payments, with respect to the Bonds, to Cede & Co. (or such other nominee as may be requested by an authorized representative of DTC) are the responsibility of the District or the Paying Agent/Registrar, disbursement of such payments to Direct Participants will be the responsibility of DTC, and disbursement

of such payments to the Beneficial Owners will be the responsibility of Direct and Indirect Participants.

DTC may discontinue providing its services as depository with respect to the Bonds at any time by giving reasonable notice to the District or the Paying Agent/Registrar. Under such circumstances, in the event that a successor depository is not obtained, Bond certificates are required to be printed and delivered.

The District may decide to discontinue use of the system of book-entry-only transfers through DTC (or a successor Securities depository). In that event, Bond certificates will be printed and delivered to bond holders.

The information in this section concerning DTC and DTC's book-entry system has been obtained from sources that the District, the Financial Advisor and the Underwriters believe to be reliable, but none of the District, the Financial Advisor or the Underwriters take any responsibility for the accuracy thereof.

Use of Certain Terms in Other Sections of this Official Statement

In reading this Official Statement it should be understood that while the Bonds are in the Book-Entry-Only System, references in other sections of this Official Statement to registered owners should be read to include the person for which the Direct or Indirect Participant acquires an interest in the Bonds, but (i) all rights of ownership must be exercised through DTC and the Book-Entry-Only System, and (ii) except as described above, notices that are to be given to registered owners under the Order will be given only to DTC.

REGISTRATION, TRANSFER AND EXCHANGE

Paying Agent/Registrar

The initial Paying Agent/Registrar for the Bonds is BOKF, NA, Dallas, Texas. In the Order, the District covenants to maintain and provide a Paying Agent/Registrar until the Bonds are duly paid.

Successor Paying Agent/Registrar

Provision is made in the Order for replacing the Paying Agent/Registrar. If the District replaces the Paying Agent/Registrar, such Paying Agent/Registrar shall, promptly upon the appointment of a successor, deliver the Paying Agent/Registrar's records to the successor Paying Agent/Registrar, and the successor Paying Agent/Registrar shall act in the same capacity as the previous Paying Agent/Registrar. Any successor Paying Agent/Registrar selected by the District shall be a commercial bank, trust company, organized under the laws of the United States or any state or other entity duly qualified and legally authorized to serve and perform the duties of the Paying Agent/Registrar for the Bonds. Upon any change in the Paying Agent/Registrar for the Bonds, the District has agreed to promptly cause a written notice thereof to be sent to each registered owner of the Bonds by United States mail, first class, postage prepaid, which notice shall also give the address of the new Paying Agent/Registrar.

Initial Registration

Definitive Bonds will be initially registered and delivered only to CEDE & CO., the nominee of DTC pursuant to the Book-Entry-Only System described herein.

Future Registration

In the event the Book-Entry-Only System is discontinued, the Bonds will be printed and delivered to the beneficial owners thereof and thereafter may be transferred, registered and assigned on the registration books only upon presentation and surrender of the Bonds to the Paying Agent/Registrar, and such registration and transfer shall be without expense or service charge to the registered owner, except for any tax or other governmental charges required to be paid with respect to such registration and transfer. A Bond may be assigned by the execution of an assignment form on the Bonds or by other instrument of transfer and assignment acceptable to the Paying Agent/Registrar. A new Bond or Bonds will be delivered by the Paying Agent/Registrar in lieu of the Bond or Bonds being transferred or exchanged at the corporate trust office of the Paying Agent/Registrar, or sent by United States mail, first class postage prepaid to the new registered owner at the registered owner's request, risk and expense. To the extent possible, new Bonds issued in an exchange or transfer of Bonds will be delivered to the registered owner or assignee of the registered owner in not more than three (3) business days after the receipt of the Bonds to be canceled in the exchange or transfer and the written instrument of transfer or request for exchange duly executed by the registered owner or his duly authorized agent, in form satisfactory to the Paying Agent/Registrar. New Bonds registered and delivered in an exchange or transfer shall be in authorized denominations and for a like aggregate principal amount as the Bonds surrendered for exchange or transfer.

Record Date For Interest Payment

The "Record Date" for determining the party to whom the interest payable on a Bond on any interest payment date means the close of business on the last business day of the next preceding month. In the event of a non-payment of interest on a scheduled payment date, and for 30 days thereafter, a new record date for such interest payment (a "Special Record Date") will be established by the Paying Agent/Registrar, if and when funds for the payment of such interest have been received from the District. Notice of the Special Record Date and of the scheduled payment date of the past due interest (the "Special Payment Date", which shall be 15 days after the Special Record Date) shall be sent at least five business days prior to the Special Record Date by United States mail, first class, postage prepaid, to the address of each registered owner of a Bond appearing on the books of the Paying Agent/Registrar at the close of business on the last business day next preceding the date of mailing of such notice.

Limitation on Transfer of Bonds

The Paying Agent/Registrar shall not be required to make any such transfer, conversion or exchange (i) during the period commencing with the close of business on any Record Date and ending with the opening of business on the next following principal or interest payment date or (ii) with respect to any Bond or any portion thereof called for redemption prior to maturity, within 45 days prior to its redemption date.

Replacement Bonds

If any Bond is mutilated, destroyed, stolen or lost, a new Bond in the same principal amount as the Bond so mutilated, destroyed, stolen or lost will be issued. In the case of a mutilated Bond, such new Bond will be delivered only upon surrender and cancellation of such mutilated Bond. In the case of any Bond issued in lieu of and substitution for a Bond which has been destroyed, stolen or lost, such new Bond will be delivered only (a) upon filing with the District and the Paying Agent/Registrar a certificate to the effect that such Bond has been destroyed, stolen or lost and proof of the ownership thereof, and (b) upon furnishing the District and the Paying Agent/Registrar with indemnity satisfactory to them. The person requesting the authentication and delivery of a new Bond must pay such expenses as the Paying Agent/Registrar may incur in connection therewith.

THE PERMANENT SCHOOL FUND GUARANTEE PROGRAM

Subject to satisfying certain conditions, the payment of the Bonds will be guaranteed by the corpus of the Permanent School Fund of the State of Texas. In the event of default, registered owners will receive all payments due on the Bonds from the Permanent School Fund, and the Charter District Bond Guarantee Reserve would be the first source to pay debt service if a charter school was

unable to make such payment. See "APPENDIX E – THE PERMANENT SCHOOL FUND GUARANTEE PROGRAM" for pertinent information regarding the Permanent School Fund Guarantee Program. The disclosure regarding the Permanent School Fund Guarantee Program in Appendix E is incorporated herein and made a part hereof for all purposes.

STATE AND LOCAL FUNDING OF SCHOOL DISTRICTS IN TEXAS

Litigation Relating to the Texas Public School Finance System

On seven occasions in the last thirty years, the Texas Supreme Court (the "Court") has issued decisions assessing the constitutionality of the Texas public school finance system (the "Finance System"). The litigation has primarily focused on whether the Finance System, as amended by the Texas Legislature (the "Legislature") from time to time (i) met the requirements of article VII, section 1 of the Texas Constitution, which requires the Legislature to "establish and make suitable provision for the support and maintenance of an efficient system of public free schools," or (ii) imposed a statewide ad valorem tax in violation of article VIII, section 1-e of the Texas Constitution because the statutory limit on property taxes levied by school districts for maintenance and operation purposes had allegedly denied school districts meaningful discretion in setting their tax rates. In response to the Court's previous decisions, the Legislature enacted multiple laws that made substantive changes in the way the Finance System is funded in efforts to address the prior decisions declaring the Finance System unconstitutional.

On May 13, 2016, the Court issued its opinion in the most recent school finance litigation, *Morath v. The Texas Taxpayer & Student Fairness Coal.*, 490 S.W.3d 826 (Tex. 2016) ("*Morath*"). The plaintiffs and intervenors in the case had alleged that the Finance System, as modified by the Legislature in part in response to prior decisions of the Court, violated article VII, section 1 and article VIII, section 1-e of the Texas Constitution. In its opinion, the Court held that "[d]espite the imperfections of the current school funding regime, it meets minimum constitutional requirements." The Court also noted that:

Lawmakers decide if laws pass, and judges decide if those laws pass muster. But our lenient standard of review in this policy-laden area counsels modesty. The judicial role is not to second-guess whether our system is optimal, but whether it is constitutional. Our Byzantine school funding "system" is undeniably imperfect, with immense room for improvement. But it satisfies minimum constitutional requirements.

Possible Effects of Changes in Law on District Bonds

The Court's decision in *Morath* upheld the constitutionality of the Finance System but noted that the Finance System was "undeniably imperfect". While not compelled by the *Morath* decision to reform the Finance System, the Legislature could enact future changes to the Finance System. Any such changes could benefit or be a detriment to the District. If the Legislature enacts future changes to, or fails adequately to fund the Finance System, or if changes in circumstances otherwise provide grounds for a challenge, the Finance System could be challenged again in the future. In its 1995 opinion in *Edgewood Independent School District v. Meno*, 917 S.W.2d 717 (Tex. 1995), the Court stated that any future determination of unconstitutionality "would not, however, affect the district's authority to levy the taxes necessary to retire previously issued bonds, but would instead require the Legislature to cure the system's unconstitutionality in a way that is consistent with the Contract Clauses of the U.S. and Texas Constitutions" (collectively, the "Contract Clauses"), which prohibit the enactment of laws that impair prior obligations of contracts.

Although, as a matter of law, the Bonds, upon issuance and delivery, will be entitled to the protections afforded previously existing contractual obligations under the Contract Clauses, the District can make no representations or predictions concerning the effect of future legislation, or any litigation that may be associated with such legislation, on the District's financial condition, revenues or operations. While the enactment of future legislation to address school funding in Texas could adversely affect the financial condition, revenues or operations of the District, the District does not anticipate that the security for payment of the Bonds, specifically, the District's obligation to levy an unlimited debt service tax and any Permanent School Fund guarantee of the Bonds would be adversely affected by any such legislation. See "CURRENT PUBLIC SCHOOL FINANCE SYSTEM".

CURRENT PUBLIC SCHOOL FINANCE SYSTEM

During the 2019 Legislative Session, the State Legislature made numerous changes to the Finance System, the levy and collection of ad valorem taxes, and the calculation of defined tax rates, including particularly those contained in House Bill 3 ("HB 3") and Senate Bill 2 ("SB 2"). During the 2021 Legislative Session, the 87th Texas Legislature introduced House Bill 1525 ("HB 1525"), which was originally intended as a "HB 3 cleanup" bill, but covered many school finance and education-related matters. The District continues to monitor the ongoing guidance provided by TEA in connection with recent legislation. The information contained herein under the captions "CURRENT PUBLIC SCHOOL FINANCE SYSTEM" and "TAX RATE LIMITATIONS" is subject to change, and only reflects the District's understanding based on information available to the District as of the date of this Official Statement. Prospective investors are encouraged to review HB 3, SB 2, HB 1525 and the Property Tax Code for definitive requirements for the levy and collection of ad valorem taxes, the calculation of the defined tax rates, and the administration of the Finance System.

Overview

The following language constitutes only a summary of the Finance System as it is currently structured. The information contained under the captions "CURRENT PUBLIC SCHOOL FINANCE SYSTEM" and "TAX RATE LIMITATIONS" is subject to change, and only reflects the District's understanding based on information available to the District as of the date of this Official Statement. For a more complete description of school finance and fiscal management in the State, reference is made to Chapters 43 through 49 of the Texas Education Code, as amended. Additionally, prospective investors are encouraged to review the Property Tax Code (as defined herein) for definitive requirements for the levy and collection of ad valorem taxes and the calculation of the defined tax rates.

Local funding is derived from collections of ad valorem taxes levied on property located within each school district's boundaries. School districts are authorized to levy two types of property taxes: a maintenance and operations ("M&O") tax to pay current expenses and an interest and sinking fund ("I&S") tax to pay debt service on bonds. School districts may not increase their M&O tax rate for the purpose of creating a surplus to pay debt service on bonds. School districts are prohibited from levying an M&O tax rate for the purpose of creating a surplus in M&O tax revenues to pay the district's debt service. Current law also requires school districts to demonstrate their ability to pay debt service on outstanding bonded indebtedness through the levy of an I&S tax at a rate not to exceed \$0.50 per \$100 of taxable value at the time bonds are issued. Once bonds are issued, however, school districts generally may levy an I&S tax sufficient to pay debt service on such bonds unlimited as to rate or amount (See "TAX RATE LIMITATIONS – I&S Tax Rate Limitations" herein). Because property values vary widely among school districts, the amount of local funding generated by school districts with the same I&S tax rate and M&O tax rate is also subject to wide variation; however, the public school finance funding formulas are designed to generally equalize local funding generated by a school district's M&O tax rate.

2023 Regular and Special Legislative Sessions

The regular session of the 88th Texas Legislature began on January 10, 2023 and adjourned on May 29, 2023. The Texas Legislature (the "Legislature") meets in regular session in odd numbered years for 140 days. When the Legislature is not in session, the Governor may call one or more special sessions, at the Governor's discretion, each lasting no more than 30 days, and for which the Governor sets the agenda. The Governor has called and the Legislature has concluded four special sessions during the 88th

Texas Legislature (such special sessions, together with the 88th Regular Session, the "2023 Legislative Sessions"). During the 88th Regular Session, the Legislature considered a general appropriations act and legislation affecting the Finance System and ad valorem taxation procedures and exemptions, and investments, among other legislation affecting school districts and the administrative agencies that oversee school districts. Legislation enacted by the Legislature fully-funded the Foundation School Program for the 2023-2024 State fiscal biennium and increased the state guaranteed yield on the first \$0.08 cents of tax effort beyond a school district's Maximum Compressed Tax Rate (as defined herein) to \$126.21 per penny of tax effort per student in WADA (as defined herein) in 2024 (from \$98.56 in 2023) and \$129.52 per penny of tax effort per student in WADA in 2025. See "— State Funding for School Districts — Tier Two" herein. The Legislature also provided for an increase in funding for the school safety allotment to \$10.00 (from \$9.72 in the prior year) per ADA (as defined herein) and \$15,000 per campus. The Legislature set aside approximately \$4,000,000,000 in additional funding for public education contingent on certain legislation passing in future special sessions. However, the Legislature did not take action on such funding during 2023 Legislative Sessions.

During the second called special session, legislation was passed to (i) reduce the Maximum Compressed Tax Rate for school districts by approximately \$0.107 for the 2023-2024 school year; (ii) increase the amount of the mandatory school district general residential homestead exemption from ad valorem taxation from \$40,000 to \$100,000 and to hold districts hamnless from certain M&O and I&S tax revenue losses associated with the increase in the mandatory homestead exemption; (iii) adjust the amount of the limitation on school district ad valorem taxes imposed on the residence homesteads of the elderly or disabled to reflect increases in exemption amounts; (iv) prohibit school districts, cities and counties from repealing or reducing an optional homestead exemption that was granted in tax year 2022 (the prohibition expires on December 31, 2027); (v) establish a three year pilot program limiting growth in the taxable assessed value of non-residence homestead property valued at \$5,000,000 or less to 20 percent (school districts are not held harmless for any negative revenue impacts associated with such limits); (vi) except certain appropriations to pay for ad valorem tax relief from the constitutional limitation on the rate of growth of appropriations; and (vii) expand the size of the governing body of an appraisal district in a county with a population of more than 75,000 by adding elected directors and authorizing the Legislature to provide for a four-year term of office for a member of the board of directors of certain appraisal districts.

During any additional called special session, the Legislature may enact laws that materially change current law as it relates to the funding of public schools, including the District. The District can make no representations or predictions regarding any actions the Legislature has taken or may take concerning the substance or the effect of any legislation passed in a previous session or a future session of the Legislature.

Local Funding for School Districts

A school district's M&O tax rate is composed of two distinct parts: the "Tier One Tax Rate", which is the local M&O tax rate required for a school district to receive any part of the basic level of State funding (referred to herein as "Tier One") under the Foundation School Program, as further described below, and the "Enrichment Tax Rate", which is any local M&O tax effort in excess of its Tier One Tax Rate. Formulas for the State Compression Percentage and Maximum Compressed Tax Rate (each as described below) are designed to compress M&O tax rates in response to year-over-year increases in property values across the State and within a school district, respectively. The discussion in this subcaption "Local Funding For School Districts" is generally intended to describe funding provisions applicable to all school districts; however, there are distinctions in the funding formulas for school districts that generate local M&O tax revenues in excess of the school districts' funding entitlements, as further discussed under the subcaption "CURRENT PUBLIC SCHOOL FINANCE SYSTEM – Local Revenue Level In Excess of Entitlement" herein.

State Compression Percentage

The State Compression Percentage is a statutorily-defined percentage of the rate of \$1.00 per \$100 that is used to determine a school district's Maximum Compressed Tax Rate (described below). The State Compression Percentage is the lesser of three alternative calculations: (1) 93% or a lower percentage set by appropriation for a school year; (2) a percentage determined by formula if the estimated total taxable property value of the State (as submitted annually to the State Legislature by the State Comptroller) has increased by at least 2.5% over the prior year; and (3) the prior year State Compression Percentage. For any year, the maximum State Compression Percentage is 93%. For the State fiscal year ending in 2024, the State Compression Percentage is set at 68.80%.

Maximum Compressed Tax Rate

The Maximum Compressed Tax Rate (the "MCR") is the tax rate per \$100 of valuation of taxable property at which a school district must levy its Tier One Tax Rate to receive the full amount of the Tier One funding to which the school district is entitled. The MCR is equal to the lesser of three alternative calculations: (1) the school district's prior year MCR; (2) a percentage determined by formula if the school district experienced a year-over-year increase in property value of at least 2.5%; or (3) the product of the State Compression Percentage for the current year multiplied by \$1.00. However, each year the TEA shall evaluate the MCR for each school district in the State, and for any given year, if a school district's MCR is calculated to be less than 90% of any other school district's MCR for the current year, then the school district's MCR is instead equal to the school district's prior year MCR, until TEA determines that the difference between the school district's MCR and any other school district's MCR is not more than 10%. These compression formulas are intended to more closely equalize local generation of Tier One funding among districts with disparate tax bases and generally reduce the Tier One Tax Rates of school districts as property values increase. During the 2023 Legislative Session, the Legislature took action to reduce the MCR for the 2023-2024 school year. It established \$0.6880 as the maximum rate and \$0.6192 as the floor. The MCR for the 2024-2025 school year is \$0.6855 and the floor is \$0.6169.

Tier One Tax Rate

A school district's Tier One Tax Rate is defined as a school district's M&O tax rate levied that does not exceed the school district's MCR.

Enrichment Tax Rate

The Enrichment Tax Rate is the number of cents a school district levies for M&O in excess of the Tier One Tax Rate, up to an additional \$0.17. The Enrichment Tax Rate is divided into two components: (i) "Golden Pennies" which are the first \$0.08 of tax effort in excess of a school district's Tier One Tax Rate; and (ii) "Copper Pennies" which are the next \$0.09 in excess of a school district's Tier One Tax Rate plus Golden Pennies.

School districts may levy an Enrichment Tax Rate at a level of their choice, subject to the limitations described under "TAX RATE LIMITATIONS – Public Hearing and Voter-Approval Tax Rate"; however to levy any of the Enrichment Tax Rate in a given year, a school district must levy a Tier One Tax Rate equal to the school district's MCR. Additionally, a school district's levy of Copper Pennies is subject to compression if the guaranteed yield (i.e., the guaranteed level of local tax revenue and State aid generated for each cent of tax effort) of Copper Pennies is increased from one year to the next (see "CURRENT PUBLIC SCHOOL FINANCE SYSTEM – State Funding for School Districts – Tier Two").

State Funding for School Districts

State funding for school districts is provided through the two-tiered Foundation School Program, which guarantees certain levels of funding for school districts in the State. School districts are entitled to a legislatively appropriated guaranteed yield on their Tier One Tax Rate and Enrichment Tax Rate. When a school district's Tier One Tax Rate and Enrichment Tax Rate generate tax revenues at a level below the respective entitlement, the State will provide "Tier One" funding or "Tier Two" funding, respectively, to fund the difference between the school district's entitlements and the actual M&O revenues generated by the school district's respective M&O tax rates.

The first level of funding, Tier One, is the basic level of funding guaranteed to all school districts based on a school district's Tier One Tax Rate. Tier One funding may then be "enriched" with Tier Two funding. Tier Two provides a guaranteed entitlement for each cent of a school district's Enrichment Tax Rate, allowing a school district to increase or decrease its Enrichment Tax Rate to supplement Tier One funding at a level of the school district's own choice. While Tier One funding may be used for the payment of debt service (except for school districts subject to the recapture provisions of Chapter 49 of the Texas Education Code, as discussed herein), and in some instances is required to be used for that purpose (see "TAX RATE LIMITATIONS – I&S Tax Rate Limitations"), Tier Two funding may not be used for the payment of debt service or capital outlay.

The current public school finance system also provides an Existing Debt Allotment ("EDA") to subsidize debt service on eligible outstanding school district bonds, an Instructional Facilities Allotment ("IFA") to subsidize debt service on newly issued bonds, and a New Instructional Facilities Allotment ("NIFA") to subsidize operational expenses associated with the opening of a new instructional facility. IFA primarily addresses the debt service needs of property-poor school districts. For the 2024-2025 State fiscal biennium, the State Legislature appropriated funds in the amount of \$1,072,511,740 for the EDA, IFA, and NIFA.

Tier One and Tier Two allotments represent the State's share of the cost of M&O expenses of school districts, with local M&O taxes representing the school district's local share. EDA and IFA allotments supplement a school district's local I&S taxes levied for debt service on eligible bonds issued to construct, acquire and improve facilities, provided that a school district qualifies for such funding and that the State Legislature makes sufficient appropriations to fund the allotments for a State fiscal biennium. Tier One and Tier Two allotments and existing EDA and IFA allotments are generally required to be funded each year by the State Legislature.

Tier One

Tier One funding is the basic level of funding guaranteed to a school district, consisting of a State-appropriated baseline level of funding (the "Basic Allotment") for each student in "Average Daily Attendance" (being generally calculated as the sum of student attendance for each State-mandated day of instruction divided by the number of State-mandated days of instruction, defined herein as "ADA"). The Basic Allotment is revised downward if a school district's Tier One Tax Rate is less than the State-determined threshold. The Basic Allotment is supplemented by additional State funds, allotted based upon the unique school district characteristics and demographics of students in ADA, to make up most of a school district's Tier One entitlement under the

The Basic Allotment for school districts with a Tier One Tax Rate equal to the District's MCR, is \$6,160 for each student in ADA and is revised downward for school districts with a Tier One Tax Rate lower than the District's MCR. For the State fiscal year ending in 2021 and subsequent State fiscal years, the Basic Allotment for a school district with a Tier One Tax Rate equal to the school district's MCR, is \$6,160 (or a greater amount as may be provided by appropriation) for each student in ADA and is revised downward for a school district with a Tier One Tax Rate lower than the school district's MCR. The Basic Allotment is then supplemented for all school districts by various weights to account for differences among school districts and their student populations. Such additional allotments include, but are not limited to, increased funds for students in ADA who: (i) attend a qualified special education program, (ii) are diagnosed with dyslexia or a related disorder, (iii) are economically disadvantaged, or (iv) have limited English language proficiency. Additional allotments to mitigate differences among school districts include, but are (iv) have limited English language proficiency. Additional allotments to mitigate differences among school districts include, but are not limited to: (i) a transportation allotment for mileage associated with transporting students who reside two miles or more from their home campus, (ii) a fast growth allotment (for school districts in the top 25% of enrollment growth relative to other school districts), (iii) a college, career and military readiness allotment to further Texas' goal of increasing the number of students who attain a post-secondary education or workforce credential, and (iv) a teacher incentive allotment to increase teacher compensation retention in disadvantaged or rural school districts. A school district's total Tier One funding, divided by \$6,160, is a school district's measure of students in "Weighted Average Daily Attendance" ("WADA"), which serves to calculate Tier Two funding.

For the 2023-2024 school year, the fast growth allotment weight is 0.48 for districts in the top 40% of school districts for growth, 0.33 for districts in the middle 30% of school districts for growth and 0.18 for districts in the bottom 30% of school districts for growth. The fast growth allotment is limited to \$315 million for the 2023-2024 school year and \$320 million for the 2024-2025 school vear.

Tier Two

Tier Two supplements Tier One funding and provides two levels of enrichment with different guaranteed yields (i.e., Golden Pennies and Copper Pennies) depending on the school district's Enrichment Tax Rate. Golden Pennies generate a guaranteed yield equal to the greater of (i) the local revenue per student in WADA per cent of tax effort available to a school district at the ninety-sixth (96th) percentile of wealth per student in WADA, or (ii) the Basic Allotment (or a greater amount as may be provided by appropriation) multiplied by 0.016. For the 2024-2025 State fiscal biennium, school districts are guaranteed a yield of \$126.21 per student in WADA in 2024 and \$129.52 per student in WADA in 2025 for each Golden Penny levied. Copper Pennies generate a guaranteed yield per student in WADA equal to the school district's Basic Allotment (or a greater amount as may be provided by appropriation) multiplied by 0.008. For the 2024-2025 State fiscal biennium, school districts are guaranteed a yield of \$49.28 per student in WADA for each Copper Penny levied. For any school year in which the guaranteed yield of Copper Pennies per student in WADA for the preceding school year, a school district is required to reduce its Copper Pennies levied so as to generate no more revenue per student in WADA than was available to the school district for the preceding year. school district for the preceding year.

Existing Debt Allotment, Instruction Facilities Allotment, and New Instructional Facilities Allotment

The Foundation School Program also includes facilities funding components consisting of the IFA and the EDA, subject to legislative appropriation each State fiscal biennium. To the extent funded for a biennium, these programs assist school districts in funding facilities by, generally, equalizing a school district's I&S tax effort. The IFA guarantees each awarded school district a specified amount per student (the "IFA Yield") in State and local funds for each cent of I&S tax levied to pay the principal of and interest on eligible bonds issued to construct, acquire, renovate or improve instructional facilities. The IFA Yield has been \$35 since this program first began in 1997. New awards of IFA are only available if appropriated funds are allocated for such purpose by the State Legislature. To receive an IFA award, in years where new IFA awards are available, a school district must apply to the Commissioner in accordance with rules adopted by the TEA before issuing the bonds to be paid with IFA State assistance. The total amount of debt service assistance over a biennium for which a school district may be awarded is limited to the lesser of (1) the actual debt service payments made by the school district in the biennium in which the bonds are issued; or (2) the greater of (a) \$100,000 or (b) \$250 multiplied by the number of students in ADA. The IFA is also available for lease-purchase agreements and refunding bonds meeting certain prescribed conditions. Once a school district receives an IFA award for bonds, it is entitled to continue receiving State assistance for such bonds without reapplying to the Commissioner. The guaranteed level of State and

local funds per student per cent of local tax effort applicable to the bonds may not be reduced below the level provided for the year in which the bonds were issued. For the 2024-2025 State fiscal biennium, the State Legislature did not appropriate any funds for new IFA awards; however, awards previously granted in years the State Legislature did appropriate funds for new IFA awards will continue to be funded.

State financial assistance is provided for certain existing eligible debt issued by school districts through the EDA program. The EDA guaranteed yield (the "EDA Yield") is the lesser of (i) \$40 per student in ADA or a greater amount for any year provided by appropriation; or (ii) the amount that would result in a total additional EDA of \$60 million more than the EDA to which school districts would have been entitled to if the EDA Yield were \$35. The portion of a school district's local debt service rate that qualifies for EDA assistance is limited to the first \$0.29 of its I&S tax rate (or a greater amount for any year provided by appropriation by the State Legislature). In general, a school district's bonds are eligible for EDA assistance if (i) the school district made payments on the bonds during the final fiscal year of the preceding State fiscal biennium, or (ii) the school district levied taxes to pay the principal of and interest on the bonds for that fiscal year. Each biennium, access to EDA funding is determined by the debt service taxes collected in the final year of the preceding biennium. A school district may not receive EDA funding for the principal and interest on a series of otherwise eligible bonds for which the school district receives IFA funding.

Since future-year IFA awards were not funded by the State Legislature for the 2024-2025 State fiscal biennium and debt service assistance on school district bonds that are not yet eligible for EDA is not available, debt service payments during the 2024-2025 State fiscal biennium on new bonds issued by school districts in the 2024-2025 State fiscal biennium to construct, acquire and improve facilities must be funded solely from local I&S taxes, except to the extent that the bonds of a school district are eligible for hold-harmless funding from the state for local tax revenue lost as a result of an increase in the mandatory homestead exemption from \$40,000 to \$100,000.

A school district may also qualify for a NIFA allotment, which provides assistance to school districts for operational expenses associated with opening new instructional facilities. In the 2023 Legislative Session, the State Legislature appropriated funds in the amount of \$100,000,000 for each fiscal year of the 2024-2025 State fiscal biennium for NIFA allotments.

Tax Rate and Funding Equity

The Commissioner may proportionally reduce the amount of funding a school district receives under the Foundation School Program and the ADA calculation if the school district operates on a calendar that provides less than the State-mandated minimum instruction time in a school year. The Commissioner may also adjust a school district's ADA as it relates to State funding where disaster, flood, extreme weather or other calamity has a significant effect on a school district's attendance.

Furthermore, "property-wealthy" school districts that received additional State funds under the public school finance system prior to the enactment of the 2019 Legislation are entitled to an equalized wealth transition grant on an annual basis through the 2023-2024 school year in an amount equal to the amount of additional revenue such school district would have received under former Texas Education Code Sections 41.002(e) through (g), as those sections existed on January 1, 2019. This grant is phased out through the 2023-2024 school year as follows: (1) 20% reduction for the 2020-2021 school year, (2) 40% reduction for the 2021-2022 school year, (3) 60% reduction for the 2022-2023 school year, and (4) 80% reduction for the 2023-2024 school year. Additionally, school districts (through the fiscal year ending in 2025) and open-enrollment charter schools (through the fiscal year ending in 2024) are entitled to receive an allotment in the form of a formula transition grant meant to ensure a smooth transition into the funding formulas enacted by the 86th State Legislature. Beginning with the 2021-2022 school year, if the total amount of allotments to which school districts and open enrollment charter schools are entitled for a school year exceeds \$400 million, the Commissioner shall proportionately reduce each district's or school's allotment. The reduction in the amount to which a district or school is entitled may not result in an amount that is less than zero.

Local Revenue Level in Excess of Entitlement

A school district that has sufficient property wealth per student in ADA to generate local revenues on the school district's Tier One Tax Rate and Copper Pennies in excess of the school district's respective funding entitlements (a "Chapter 49 school district"), is subject to the local revenue reduction provisions contained in Chapter 49 of the Texas Education Code, as amended ("Chapter 49"). Additionally, in years in which the amount of State funds appropriated specifically excludes the amount necessary to provide the guaranteed yield for Golden Pennies, local revenues generated on a school district's Golden Pennies in excess of the school district's respective funding entitlement are subject to the local revenue reduction provisions of Chapter 49. To reduce local revenue, Chapter 49 school districts are generally subject to a process known as "recapture", which requires a Chapter 49 school district to exercise certain options to remit local M&O tax revenues collected in excess of the Chapter 49 school district's funding entitlements to the State (for redistribution to other school districts) or otherwise expending the respective M&O tax revenues for the benefit of students in school districts that are not Chapter 49 school districts, as described in the subcaption "Options for Local Revenue Levels in Excess of Entitlement". Chapter 49 school districts receive their allocable share of funds distributed from the constitutionally-prescribed Available School Fund, but are generally not eligible to receive State aid under the Foundation School Program, although they may continue to receive State funds for certain competitive grants and certain programs that remain outside the Foundation School Program.

Recapture is measured by the "local revenue level" (being the M&O tax revenues generated in a school district) in excess of the entitlements appropriated by the State Legislature each fiscal biennium. Therefore, school districts are now guaranteed that recapture will not reduce revenue below their statutory entitlement.

Options for Local Revenue Levels in Excess of Entitlement

Under Chapter 49, a school district has six options to reduce local revenues to a level that does not exceed the school district's respective entitlements: (1) a school district may consolidate by agreement with one or more school districts to form a consolidated school district; all property and debt of the consolidating school districts vest in the consolidated school district; (2) a school district may detach property from its territory for annexation by a property-poor school district; (3) a school district may purchase attendance credits from the State; (4) a school district may contract to educate nonresident students from a property-poor school district by sending money directly to one or more property-poor school districts; (5) a school district may exceute an agreement to provide students of one or more other school districts with career and technology education through a program designated as an area program for career and technology education; or (6) a school district may consolidate by agreement with one or more school districts to form a consolidated taxing school district solely to levy and distribute either M&O taxes or both M&O taxes and I&S taxes. A Chapter 49 school district may also exercise any combination of these remedies. Options (3), (4) and (6) require prior approval by the Chapter 49 school district's voters.

Furthermore, a school district may not adopt a tax rate until its effective local revenue level is at or below the level that would produce its guaranteed entitlement under the Foundation School Program. If a school district fails to exercise a permitted option, the Commissioner must reduce the school district's local revenue level to the level that would produce the school district's guaranteed entitlement, by detaching certain types of property from the school district and annexing the property to a property-poor school district or, if necessary, consolidate the school district with a property-poor school district. Provisions governing detachment and annexation of taxable property by the Commissioner do not provide for assumption of any of the transferring school district's existing debt.

Possible Effects of Wealth Transfer Provisions on the District's Financial Condition

For the 2024-2025 fiscal year, the District was designated as an "excess local revenue" district by the TEA. Accordingly, the District is subject to recapture and, therefore, is required to exercise one of the wealth equalization options permitted under applicable State law. The District has notified the TEA that it intends to reduce its wealth per student pursuant to Option 3, an agreement to purchase attendance credits pursuant to Chapter 49, Texas Education Code, as amended (see "CURRENT PUBLIC SCHOOL FINANCE SYSTEM - LOCAL REVENUE IN EXCESS OF ENTITLEMENT" herein).

A district's "excess local revenues" must be tested for each future school year and, if it exceeds the maximum permitted level, the District must reduce its wealth per student by the exercise of one of the permitted wealth equalization options. Accordingly, if the District's wealth per student should exceed the maximum permitted value in future school years, it will be required to exercise one or more of the permitted wealth equalization options. If the District were to consolidate (or consolidate its tax base for all purposes) with a property-poor district, the outstanding debt of each district could become payable from the consolidated district's combined property tax base, and the District's ration of taxable property to debt could become diluted. If the District were to detach property voluntarily, a portion of its outstanding debt (including the Bonds) could be assumed by the district to which the property is annexed, in which case timely payment of the Bonds could become dependent in part on the financial performance of an annexing district.

For a detailed discussion of State funding for school district see "CURRENT PUBLIC SCHOOL FINANCE SYSTEM - State Funding for School Districts."

AD VALOREM TAX PROCEDURES

The following is a summary of certain provisions of State law as it relates to ad valorem taxation and is not intended to be complete. Reference is made to Title I of the Texas Tax Code, as amended (the "Property Tax Code"), for identification of property subject to ad valorem taxation, property exempt or which may be exempted from ad valorem taxation if claimed, the appraisal of property for ad valorem tax purposes, and the procedures and limitations applicable to the levy and collection of ad valorem taxes.

Valuation of Taxable Property

The Property Tax Code provides for countywide appraisal and equalization of taxable property values and establishes in each county of the State an appraisal district and an appraisal review board (the "Appraisal Review Board") responsible for appraising property for all taxing units within the county. The appraisal of property within the District is the collective responsibility of the Grayson Central and Cooke County Appraisal Districts (collectively, the "Appraisal District"). Except as generally described below, the Appraisal District is required to appraise all property within the Appraisal District on the basis of 100% of its market value and is prohibited from applying any assessment ratios. In determining market value of property, the Appraisal District is required to consider the cost method of appraisal, the income method of appraisal and the market data comparison method of appraisal, and use the method the chief appraiser of the Appraisal District considers most appropriate. The Property Tax Code requires appraisal districts to reappraise all property in its jurisdiction at least once every three (3) years. A taxing unit may require annual review at its own expense, and is entitled to challenge the determination of appraised value of property within the taxing unit by petition filed with the Appraisal Review Board.

State law requires the appraised value of an owner's principal residence ("homestead" or "homesteads") to be based solely on the property's value as a homestead, regardless of whether residential use is considered to be the highest and best use of the property. State law further limits the appraised value of a homestead to the lesser of (1) the market value of the property or (2) 110% of the appraised value of the property for the preceding tax year plus the market value of all new improvements to the property.

Effective January 1, 2024, an appraisal district is prohibited from increasing the appraised value of real property during the 2024 tax year on certain non-homestead properties (the "Subjected Property") whose appraised values are not more than \$5 million dollars (the "maximum property value") to an amount not to exceed the lesser of: (1) the market value of the Subjected Property for the most recent tax year that the market value was determined by the appraisal office or (2) the sum of: (a) 20 percent of the appraised value of the Subjected Property for the preceding tax year; and (c) the market value of all new improvements to the Subjected Property. After the 2024 tax year, through December 31, 2026 (unless extended by the Legislature), the maximum property value may be increased or decreased by the product of the preceding state fiscal year's increase or decrease in the consumer price index, as applicable, to the maximum property value.

State law provides that eligible owners of both agricultural land and open-space land, including open-space land devoted to farm or ranch purposes or open-space land devoted to timber production, may elect to have such property appraised for property taxation on the basis of its productive capacity. The same land may not be qualified as both agricultural and open-space land.

The appraisal values set by the Appraisal District are subject to review and change by the Appraisal Review Board. The appraisal rolls, as approved by the Appraisal Review Board, are used by taxing units, such as the District, in establishing their tax rolls and tax rates (see "AD VALOREM TAX PROCEDURES – District and Taxpayer Remedies").

State Mandated Homestead Exemptions

State law grants, with respect to each school district in the State, (1) a \$100,000 exemption (as described below) of the appraised value of all homesteads, (2) a \$10,000 exemption of the appraised value of the homesteads of persons sixty-five (65) years of age or older and the disabled, and (3) various exemptions for disabled veterans and their families, surviving spouses of members of the armed services killed in action and surviving spouses of first responders killed or fatally wounded in the line of duty. On November 2, 2021, the Texas Constitution was amended to provide that the surviving spouse of an individual who received a limitation on the school district property taxes on the person's residence homestead on the basis of disability continued to receive that limitation while the property remained the spouse's residence homestead if the spouse was at least 55 years old. See "Appendix A – Financial Information of the District – Assessed Valuation" for the reduction in taxable valuation attributable to state-mandated homestead exemptions.

Additional legislation concerning the required homestead exemption was passed in the 2nd Special Session of the 88th Texas Legislature. See "CURRENT PUBLIC SCHOOL FINANCE SYSTEM – 2023 Regular and Any Special Legislative Sessions" herein.

Local Option Homestead Exemptions

The governing body of a taxing unit, including a city, county, school district, or special district, at its option may grant: (1) an exemption of up to 20% of the appraised value of all homesteads (but not less than \$5,000) and (2) an additional exemption of at least \$3,000 of the appraised value of the homesteads of persons sixty-five (65) years of age or older and the disabled. Each taxing unit decides if it will offer the local option homestead exemptions and at what percentage or dollar amount, as applicable. The exemption described in (2), above, may also be created, increased, decreased or repealed at an election called by the governing body of a taxing unit upon presentment of a petition for such creation, increase, decrease, or repeal of at least 20% of the number of qualified voters who voted in the preceding election of the taxing unit. See "Appendix A – Financial Information of the District – Assessed Valuation" for the reduction in taxable valuation, if any, attributable to local option homestead exemptions. Cities, counties and school districts are prohibited from repealing or reducing an optional homestead exemption that was granted in tax year 2022 through December 31, 2027.

State Mandated Freeze on School District Taxes

Except for increases attributable to certain improvements, a school district is prohibited from increasing the total ad valorem tax on the homestead of persons sixty-five (65) years of age or older or of disabled persons above the amount of tax imposed in the year such homestead qualified for such exemption. This freeze is transferable to a different homestead if a qualifying taxpayer moves and, under certain circumstances, is also transferable to the surviving spouse of persons sixty-five (65) years of age or older, but not the disabled. See "Appendix A – Financial Information of the District – Assessed Valuation" for the reduction in taxable valuation attributable to the freeze on taxes for the elderly and disabled.

Personal Property

Tangible personal property (furniture, machinery, supplies, inventories, etc.) used in the "production of income" is taxed based on the property's market value. Taxable personal property includes income-producing equipment and inventory. Intangibles such as goodwill, accounts receivable, and proprietary processes are not taxable. Tangible personal property not held or used for production of income, such as household goods, automobiles or light trucks, and boats, is exempt from ad valorem taxation unless the governing body of a taxing unit elects to tax such property.

Freeport and Goods-In-Transit Exemptions

Certain goods that are acquired in or imported into the State to be forwarded outside the State, and are detained in the State for 175 days or less for the purpose of assembly, storage, manufacturing, processing or fabrication ("Freeport Property") are exempt from ad valorem taxation unless a taxing unit took official action to tax Freeport Property before April 1, 1990 and has not subsequently taken official action to exempt Freeport Property. Decisions to continue taxing Freeport Property may be reversed in the future; decisions to exempt Freeport Property are not subject to reversal.

Certain goods, that are acquired in or imported into the State to be forwarded to another location within or outside the State, stored in a location that is not owned by the owner of the goods and are transported to another location within or outside the State within 175 days ("Goods-in-Transit"), are generally exempt from ad valorem taxation; however, the Property Tax Code permits a taxing unit, on a local option basis, to tax Goods-in-Transit if the taxing unit takes official action, after conducting a public hearing, before January 1 of the first tax year in which the taxing unit proposes to tax Goods-in-Transit. Goods-in-Transit and Freeport Property do not include oil, natural gas or petroleum products, and Goods-in-Transit does not include aircraft or special inventories such as manufactured housing inventory, or a dealer's motor vehicle, boat, or heavy equipment inventory.

A taxpayer may receive only one of the Goods-in-Transit or Freeport Property exemptions for items of personal property. See "Appendix A – Financial Information of the District – Assessed Valuation" for the reduction in taxable valuation, if any, attributable to Goods-in-Transit or Freeport Property exemptions.

Other Exempt Property

Other major categories of exempt property include property owned by the State or its political subdivisions if used for public purposes, property exempt by federal law, property used for pollution control, farm products owned by producers, property of nonprofit corporations used for scientific research or educational activities benefitting a college or university, designated historic sites, solar and wind-powered energy devices, and certain classes of intangible personal property.

Temporary Exemption for Qualified Property Damaged by a Disaster

The Property Tax Code entitles the owner of certain qualified (i) tangible personal property used for the production of income, (ii) improvements to real property, and (iii) manufactured homes located in an area declared by the Governor to be a disaster area following a disaster and is at least 15 percent damaged by the disaster, as determined by the chief appraiser, to an exemption from taxation of a portion of the appraised value of the property. The amount of the exemption ranges from 15 percent to 100 percent based upon the damage assessment rating assigned by the chief appraiser. Except in situations where the territory is declared a disaster on or after the date the taxing unit adopts a tax rate for the year in which the disaster declaration is issued, the governing body of the taxing unit is not required to take any action in order for the taxpayer to be eligible for the exemption. If a taxpayer qualifies for the exemption after the beginning of the tax year, the amount of the exemption is prorated based on the number of days left in the tax year following the day on which the Governor declares the area to be a disaster area. Section 11.35 of the Property Tax Code was recently amended to limit the temporary tax exemption to apply to property physically harmed as a result of a declared disaster. For more information on the exemption, reference is made to Section 11.35 of the Tax Code, as amended.

Tax Increment Reinvestment Zones

A city or county, by petition of the landowners or by action of its governing body, may create one or more tax increment reinvestment zones ("TIRZ") within its boundaries. At the time of the creation of the TIRZ, a "base value" for the real property in the TIRZ is established and the difference between any increase in the assessed valuation of taxable real property in the TIRZ in excess of the base value is known as the "tax increment". During the existence of the TIRZ, all or a portion of the taxes levied against the tax increment by a city or county, and all other overlapping taxing units that elected to participate, are restricted to paying only planned project and financing costs within the TIRZ and are not available for the payment of other obligations of such taxing units.

Until September 1, 1999, school districts were able to reduce the value of taxable property reported to the State to reflect any taxable value lost due to TIRZ participation by the school district. The ability of the school district to deduct the taxable value of the tax increment that it contributed prevented the school district from being negatively affected in terms of state school funding. However, due to a change in law, local M&O tax rate revenue contributed to a TIRZ created on or after May 31, 1999 will count toward a school district's Tier One entitlement (reducing Tier One State funds for eligible school districts) and will not be considered in calculating any school district's Tier Two entitlement (see "CURRENT PUBLIC SCHOOL FINANCE SYSTEM – State Funding for School Districts"). The 87th Texas Legislature did not vote to extend this program, which expired by its terms effective December 31, 2022

Tax Limitation Agreements

The Texas Economic Development Act (Chapter 313, Texas Tax Code, as amended) allowed school districts to grant limitations on appraised property values to certain corporations and limited liability companies to encourage economic development within the school district. Generally, during the last eight (8) years of the ten-year term of a tax limitation agreement, a school district could only levy and collect M&O taxes on the agreed-to limited appraised property value. For the purposes of calculating its Tier One and Tier Two entitlements, the portion of a school district's property that is not fully taxable is excluded from the school district's taxable property values. Therefore, a school district will not be subject to a reduction in Tier One or Tier Two State funds as a result of lost M&O tax revenues due to entering into a tax limitation agreement (see "CURRENT PUBLIC SCHOOL FINANCE SYSTEM – State Funding for School Districts"). The 87th Texas Legislature did not vote to extend this program, which expired by its terms effective December 31, 2022.

During the regular session of the 88th Texas Legislature, House Bill 5 ("HB 5") was enacted into law. HB 5 is intended as a replacement of former Chapter 313, Texas Tax Code ("Chapter 313"), but it contains significantly different provisions than the prior program under Chapter 313. The effective date of HB 5 was January 1, 2024. Under HB 5, a school district may offer a 50% abatement on taxable value for maintenance and operations property taxes for certain eligible projects, except that projects in a federally designated economic opportunity zone receive a 75% abatement. HB 5 also provides a 100% abatement of maintenance and operations taxes for eligible property during a project's construction period. Taxable valuation for purposes of the debt services taxes securing the Bonds cannot be abated under HB 5. Eligible projects must relate to manufacturing, provision of utility services, dispatchable electric generation (such as non-renewable energy), development of natural resources, critical infrastructure, or research and development for high-tech equipment or technology, and projects must create and maintain jobs and meet certain minimum investment requirements. The District is still in the process of reviewing HB 5 and cannot make any representations as to what impact, if any, HB 5 will have on its finances or operations. what impact, if any, HB 5 will have on its finances or operations. .

For a discussion of how the various exemptions described above are applied by the District, see "THE PROPERTY TAX CODE AS APPLIED TO THE DISTRICT" herein.

Tax Abatement Agreements

Taxing units may also enter into tax abatement agreements to encourage economic development. Under the agreements, a property owner agrees to construct certain improvements on its property. The taxing unit, in turn, agrees not to levy a tax on all or part of the increased value attributable to the improvements until the expiration of the agreement. The abatement agreement could last for a period of up to 10 years.

For a discussion of how the various exemptions described above are applied by the District, see "THE PROPERTY TAX CODE AS APPLIED TO THE DISTRICT" herein.

District and Taxpayer Remedies

Under certain circumstances, taxpayers and taxing units, including the District, may appeal the determinations of the Appraisal District by timely initiating a protest with the Appraisal Review Board. Additionally, taxing units such as the District may bring suit against the Appraisal District to compel compliance with the Property Tax Code.

Owners of certain property with a taxable value in excess of the current year "minimum eligibility amount", as determined by the State Comptroller, and situated in a county with a population of one million or more, may protest the determinations of an appraisal district directly to a three-member special panel of the appraisal review board, appointed by the chairman of the appraisal review board, consisting of highly qualified professionals in the field of property tax appraisal. The minimum eligibility amount is set at approximately \$59,562,331 million for the 2024 tax year and is adjusted annually by the State Comptroller to reflect the inflation

The Property Tax Code sets forth notice and hearing procedures for certain tax rate increases by the District and provides for taxpayer referenda that could result in the repeal of certain tax increases (see "TAX RATE LIMITATIONS – Public Hearing and Voter-Approval Tax Rate"). The Property Tax Code also establishes a procedure for providing notice to property owners of reappraisals reflecting increased property value, appraisals which are higher than renditions, and appraisals of property not previously on an appraisal roll.

Levy and Collection of Taxes

The District is responsible for the collection of its taxes, unless it elects to transfer such functions to another governmental entity. Taxes are due October 1, or when billed, whichever comes later, and become delinquent after January 31 of the following year. A delinquent tax incurs a penalty of six percent (6%) of the amount of the tax for the first calendar month it is delinquent, plus one percent (1%) for each additional month or portion of a month the tax remains unpaid prior to July 1 of the year in which it becomes delinquent, if the tax is not paid by July 1 of the year in which it becomes delinquent, the tax incurs a total penalty of twelve percent (12%) regardless of the number of months the tax has been delinquent and incurs an additional penalty of up to twenty percent (20%) if imposed by the District. The delinquent tax also accrues interest at a rate of one percent (1%) for each month or portion of a month it remains unpaid. The Property Tax Code also makes provision for the split payment of taxes, discounts for early payment and the postponement of the delinquency date of taxes for certain taxpayers. Furthermore, the District may provide, on a local option basis, for the split payment, partial payment, and discounts for early payment of taxes under certain circumstances. The Property Tax Code permits taxpayers owning homes or certain businesses located in a disaster area and damaged as a direct result of the declared disaster to pay taxes imposed in the year following the disaster in four equal installments without penalty or interest, commencing on February 1 and ending on August 1. See "AD VALOREM TAX PROCEDURES — Temporary Exemption for Qualified Property Damaged by a Disaster" for further information related to a discussion of the applicability of this section of the Property Tax Code.

District's Rights in the Event of Tax Delinquencies

Taxes levied by the District are a personal obligation of the owner of the property. On January 1 of each year, a tax lien attaches to property to secure the payment of all state and local taxes, penalties, and interest ultimately imposed for the year on the property. The lien exists in favor of each taxing unit, including the District, having power to tax the property. The District's tax lien is on a parity with tax liens of such other taxing units. A tax lien on real property takes priority over the claim of most creditors and other holders of liens on the property encumbered by the tax lien, whether or not the debt or lien existed before the attachment of the tax lien; however, whether a lien of the United States is on a parity with or takes priority over a tax lien of the District is determined by applicable federal law. Personal property, under certain circumstances, is subject to seizure and sale for the payment of delinquent taxes penalty and interest. taxes, penalty, and interest.

At any time after taxes on property become delinquent, the District may file suit to foreclose the lien securing payment of the tax, to enforce personal liability for the tax, or both. In filing a suit to foreclose a tax lien on real property, the District must join other taxing units that have claims for delinquent taxes against all or part of the same property.

Collection of delinquent taxes may be adversely affected by the amount of taxes owed to other taxing units, adverse market conditions, taxpayer redemption rights, or bankruptcy proceedings which restrain the collection of a taxpayer's debt.

Federal bankruptcy law provides that an automatic stay of actions by creditors and other entities, including governmental units, goes into effect with the filing of any petition in bankruptcy. The automatic stay prevents governmental units from foreclosing on property and prevents liens for post-petition taxes from attaching to property and obtaining secured creditor status unless, in either case, an order lifting the stay is obtained from the bankruptcy court. In many cases, post-petition taxes are paid as an administrative expense of the estate in bankruptcy or by order of the bankruptcy court.

TAX RATE LIMITATIONS

M&O Tax Rate Limitations

A school district is authorized to levy maintenance and operation ("M&O") taxes subject to approval of a proposition submitted to district voters under Section 45.003(d) of the Texas Education Code, as amended. The maximum M&O tax rate that may be

levied by a district cannot exceed the voted maximum rate or the maximum rate described in the next succeeding paragraph. The maximum voted M&O tax rate for the District is \$1.50 per \$100 of assessed valuation as approved by the voters at an election held on March 4, 1972 under Chapter 20, Texas Education Code (now codified as Section 45.003, Texas Education Code).

The maximum maintenance tax rate per \$100 of taxable value that may be adopted by an independent school district is the sum of \$0.17 and the school district's MCR. The District's MCR is, generally, inversely proportional to the change in taxable property values both within the District and the State, and is subject to recalculation annually. For any year, the highest possible MCR for an independent school district is \$0.93.

Furthermore, a school district cannot annually increase its tax rate in excess of the school district's Voter-Approval Tax Rate without submitting such tax rate to an election and a majority of the voters voting at such election approving the adopted rate. See "TAX RATE LIMITATIONS – Public Hearing and Voter-Approval Tax Rate" herein.

I&S Tax Rate Limitations

A school district is also authorized to issue bonds and levy taxes for payment of bonds subject to voter approval of one or more propositions submitted to the voters under Section 45.003(b)(1), Texas Education Code, as amended, which provides a tax unlimited as to rate or amount for the support of school district bonded indebtedness (see "THE BONDS – Security").

Section 45.0031 of the Texas Education Code, as amended, requires a school district to demonstrate to the Texas Attorney General that it has the prospective ability to pay its maximum annual debt service on a proposed issue of bonds and all previously issued bonds, other than bonds approved by voters of a school district at an election held on or before April 1, 1991 and issued before September 1, 1992 (or debt issued to refund such bonds, collectively, "exempt bonds"), from a tax levied at a rate of \$0.50 per \$100 of assessed valuation before bonds may be issued (the "50-cent Test"). In demonstrating the ability to pay debt service at a rate of \$0.50, a school district may take into account EDA and IFA allotments to the school district, which effectively reduces the school district's local share of debt service, and may also take into account Tier One funds allotted to the school district. If a school district exercises this option, it may not adopt an I&S tax until it has credited to the school district's I&S fund an amount equal to all State allotments provided solely for payment of debt service and any Tier One funds needed to demonstrate compliance with the threshold tax rate test and which is received or to be received in that year. Additionally, a school district may demonstrate its ability to comply with the 50-cent Test by applying the \$0.50 tax rate to an amount equal to 90% of projected future taxable value of property in the school district, as certified by a registered professional appraiser, anticipated for the earlier of the tax year five (5) years after the current tax year or the tax year in which the final payment for the bonds is due. However, if a school district uses projected future taxable values to meet the 50-cent Test and subsequently imposes a tax at a rate greater than \$0.50 per \$100 of valuation to pay for bonds subject to the test, then for subsequent bond issues, the Texas Attorney General must find that the school district has the projected ability to pay principal and interest o

Public Hearing and Voter-Approval Tax Rate

A school district's total tax rate is the combination of the M&O tax rate and the I&S tax rate. Generally, the highest rate at which a school district may levy taxes for any given year without holding an election to approve the tax rate is the "Voter-Approval Tax Rate", as described below.

A school district is required to adopt its annual tax rate before the later of September 30 or the sixtieth (60th) day after the date the certified appraisal roll is received by the taxing unit, except that a tax rate that exceeds the Voter-Approval Tax Rate must be adopted not later than the seventy-first (71st) day before the next occurring November uniform election date. A school district's failure to adopt a tax rate equal to or less than the Voter-Approval Tax Rate by September 30 or the sixtieth (60th) day after receipt of the certified appraisal roll, will result in the tax rate for such school district for the tax year to be the lower of the "nonew-revenue tax rate" calculated for that tax year or the tax rate adopted by the school district for the preceding tax year. A school district's failure to adopt a tax rate in excess of the Voter-Approval Tax Rate on or prior to the seventy-first (71st) day before the next occurring November uniform election date, will result in the school district adopting a tax rate equal to or less than its Voter-Approval Tax Rate by the later of September 30 or the sixtieth (60th) day after receipt of the certified appraisal roll. "No-new-revenue tax rate" means the rate that will produce the prior year's total tax levy from the current year's total taxable values are not included in the current year's taxable values and new values are not included in the current year's taxable values.

The Voter-Approval Tax Rate for a school district is the sum of (i) the school district's MCR; (ii) the greater of (a) the school district's Enrichment Tax Rate for the preceding year, less any amount by which the school district is required to reduce its current year Enrichment Tax Rate pursuant to Section 48.202(f), Education Code, as amended, or (b) the rate of \$0.05 per \$100 of taxable value; and (iii) the school district's current I&S tax rate. A school district's M&O tax rate may not exceed the rate equal to the sum of (i) \$0.17 and (ii) the school district's MCR (see "CURRENT PUBLIC SCHOOL FINANCE SYSTEM" herein, for more information regarding the State Compression Percentage, MCR, and the Enrichment Tax Rate).

The governing body of a school district generally cannot adopt a tax rate exceeding the school district's Voter-Approval Tax Rate without approval by a majority of the voters approving the higher rate at an election to be held on the next uniform election date. Further, subject to certain exceptions for areas declared disaster areas, State law requires the board of trustees of a school district to conduct an efficiency audit before seeking voter approval to adopt a tax rate exceeding the Voter-Approval Tax Rate and sets certain parameters for conducting and disclosing the results of such efficiency audit. An election is not required for a tax increase to address increased expenditures resulting from certain natural disasters in the year following the year in which such disaster occurs; however, the amount by which the increased tax rate exceeds the school district's Voter-Approval Tax Rate.

The calculation of the Voter-Approval Tax Rate does not limit or impact the District's ability to set an I&S tax rate in each year sufficient to pay debt service on all of the District's tax-supported debt obligations, including the Bonds.

Before adopting its annual tax rate, a public meeting must be held for the purpose of adopting a budget for the succeeding year. A notice of public meeting to discuss the school district's budget and proposed tax rate must be published in the time, format and manner prescribed in Section 44.004 of the Texas Education Code. Section 44.004(e) of the Texas Education Code provides that a person who owns taxable property in a school district is entitled to an injunction restraining the collection of taxes by the school district if the school district has not complied with such notice requirements or the language and format requirements of such notice as set forth in Section 44.004(b), (c), (c-1), (c-2), and (d), and, if applicable, subsection (i), and if such failure to comply was not in good faith. Section 44.004(e) further provides the action to enjoin the collection of taxes must

be filed before the date the school district delivers substantially all of its tax bills. A school district that elects to adopt a tax rate before the adoption of a budget for the fiscal year that begins in the current tax year may adopt a tax rate for the current tax year before receipt of the certified appraisal roll, so long as the chief appraiser of the appraisal district in which the school district participates has certified to the assessor for the school district an estimate of the taxable value of property in the school district. If a school district adopts its tax rate prior to the adoption of its budget, both the no-new-revenue tax rate and the Voter-Approval Tax Rate of the school district shall be calculated based on the school district's certified estimate of taxable value. A school district that adopts a tax rate before adopting its budget must hold a public hearing on the proposed tax rate followed by another public hearing on the proposed budget rather than holding a single hearing on the two items.

A school district must annually calculate and prominently post on its internet website and submit to the county tax assessor-collector for each county in which all or part of the school district is located its Voter-Approval Tax Rate in accordance with forms prescribed by the State Comptroller.

THE PROPERTY TAX CODE AS APPLIED TO THE DISTRICT

The Appraisal District has the responsibility for appraising property in the District as well as other taxing units in Grayson and Cooke Counties, Texas (the "Counties"). The Appraisal District is governed by a board of directors appointed by members of the governing bodies of various political subdivisions within the Counties.

Property within the District is assessed as of January 1 of each year, taxes become due October 1 of the same year and become delinquent on February 1 of the following year.

The District does not tax personal property not used in the production of income, such as personal automobiles.

The District does not collect an additional 20% penalty to defray attorney costs in the collection of delinquent taxes over and above the penalty automatically assessed under the Tax Code.

The District's taxes are collected by the County Appraisal District.

The District does not allow split payments and does not give discounts for early payment of taxes.

The District has not granted any tax abatements.

The District does not grant a portion of the additional local option exemption of up to 20% of the market value of residence homesteads. The District does not grant the local over-65 exemption.

The District has not taken action to tax "Goods-in-Transit".

The District has not granted the Freeport Property exemption.

EMPLOYEES' RETIREMENT PLAN AND OTHER POST-EMPLOYMENT BENEFITS

The District's employees participate in a retirement plan (the "Plan") with the State of Texas. The Plan is administered by the Teacher Retirement System of Texas ("TRS"). State contributions are made to cover costs of the TRS retirement plan up to certain statutory limits. The District is obligated for a portion of TRS costs relating to employee salaries that exceed the statutory limit. Aside from the District's contribution to TRS, the District has no pension fund expenditures or liabilities. For fiscal year ended August 31, 2023 the District made a contribution to TRS on a portion of their employee's salaries that exceeded the statutory minimum. For a discussion of the TRS retirement plan, see "Note III. L. Defined Benefit Pension Plan" in the audited financial statements of the District that are attached hereto as Appendix D (the "Financial Statements").

During the year ended August 31, 2023, employees of the District were covered by a fully-insured health insurance plan (the "Health Care Plan"). The District contributed \$305 per month per employee to the Health Care Plan. Employees, at their option, authorize payroll withholdings to pay premiums for dependents. See "Note III. K. Risk Management – Health Care Coverage" in the Financial Statements.

The District contributes to the Texas Public School Retired Employees Group Insurance Program (TRS-Care), a cost-sharing, multiple-employer defined benefit postemployment health care plan administered by the Teacher Retirement System of Texas. Contribution requirements to TRS-Care are legally established each biennium by the Texas legislature. See "Note III. M. Defined Other Post-Employment Benefit Plans" in the Financial Statements.

Formal collective bargaining agreements relating directly to wages and other conditions of employment are prohibited by State law, as are strikes by teachers. There are various local, state and national organized employee groups who engage in efforts to better terms and conditions of employment of school employees. Some districts have adopted a policy to consult with employer groups with respect to certain terms and conditions of employment. Some examples of these groups are the Texas State Teachers Association, the Texas Classroom Teachers Association, the Association of Texas Professional Educators and the National Education Association.

RATING

The Bonds are rated "Aaa" by Moody's Investors Service, Inc. ("Moody's") based upon the guaranteed repayment thereof under the Permanent School Fund Guarantee Program of the TEA. (See "THE PERMANENT SCHOOL FUND GUARANTEE PROGRAM"). The District's unenhanced, underlying rating, including the Bonds, is "Aa3" by Moody's.

An explanation of the significance of such rating may be obtained from Moody's. The rating of the Bonds by Moody's reflects only the view of said company at the time the rating is given, and the District makes no representations as to the appropriateness of any rating. The rating of the Bonds is not a recommendation to buy, sell or hold the Bonds, and there is no assurance that any rating will continue for any given period of time, or that a rating will not be revised downward or withdrawn entirely by Moody's, if, in the judgment of Moody's, circumstances so warrant. Any such downward revision or withdrawal of a rating may have an adverse effect on the market price and marketability of the Bonds.

Periodically, rating agencies will evaluate and, on occasion as a result of these evaluations revise, their rating methodologies and criteria for municipal issuers such as the District. A revision in a rating agency's rating methodology could result in a positive or negative change in a rating assigned by that agency, even if the rated entity has experienced no material change in financial condition or operation. Any of the rating agencies at any time while the Bonds remain outstanding could undertake such an evaluation process.

LEGAL MATTERS

The delivery of the Bonds is subject to the approval of the Attorney General of Texas, who will deliver its opinion, to the effect that the Bonds are valid and legally binding obligations of the District payable from the proceeds of an annual ad valorem tax levied, without legal limit as to rate or amount, upon all taxable property in the District, and based upon examination of such transcript of proceedings, the approval of certain legal matters by Bond Counsel, which will deliver its opinion to the effect that the Bonds are valid

and legally binding obligations of the District and, subject to the qualifications set forth herein under "TAX MATTERS," the interest on the Bonds is excludable from the gross income of the owners thereof for federal income tax purposes under existing statutes, published rulings, regulations, and court decisions. The form of Bond Counsel's opinion is attached hereto as Appendix C. Certain legal matters will be passed upon for the Underwriters by their counsel, McCall, Parkhurst & Horton L.L.P., San Antonio, Texas. The legal fee to be paid to counsel to the Underwriters for services rendered in connection with the issuance of the Bonds is contingent upon the sale of the delivery of the Bonds. McCall, Parkhurst & Horton L.L.P. also advises the TEA in connection with its disclosure obligations under the federal securities laws, but such firm has not passed upon any TEA disclosures contained in the Official Statement.

Though it represents the Financial Advisor and the Underwriters from time to time in matters unrelated to the issuance of the Bonds, Bond Counsel has been engaged by and only represents the District in connection with the issuance of the Bonds. Except as noted below, Bond Counsel was not requested to participate, and did not take part in the preparation of this Official Statement, and such firm has not assumed any responsibility with respect thereto or undertaken independently to verify any of the information contained herein except that in its capacity as Bond Counsel, such firm has reviewed the information appearing under the captions or subcaptions "THE BONDS" (except under the subcaptions "Permanent School Fund Guarantee", "Payment Record", "Sources and Uses of Funds", and the third paragraph under "Notice of Redemption and DTC Notices", as to which no opinion will be expressed), "REGISTRATION, TRANSFER AND EXCHANGE", "STATE AND LOCAL FUNDING OF SCHOOL DISTRICTS IN TEXAS", "CURRENT PUBLIC SCHOOL FINANCE SYSTEM", "TAX RATE LIMITATIONS", (first paragraph only), "LEGAL MATTERS" (except for the last three sentences of the first paragraph thereof, as to which no opinion will be expressed), "TAX MATTERS", "LEGAL INVESTMENTS AND ELIGIBILITY TO SECURE PUBLIC FUNDS IN TEXAS", "REGISTRATION AND QUALIFICATION OF BONDS FOR SALE" and "CONTINUING DISCLOSURE OF INFORMATION" (except under the subcaption "Compliance with Prior Undertakings," as to which no opinion will be expressed) and such firm is of the opinion that the information relating to the Bonds and the Order contained under such captions is a fair and accurate summary of the provisions of applicable state and federal laws are correct as to matters of law.

The various legal opinions to be delivered concurrently with the delivery of the Bonds express the professional judgment of the attorneys rendering the opinions as to the legal issues explicitly addressed therein. In rendering a legal opinion, the attorney does not become an insurer or guarantor of the expression of professional judgment, of the transaction opined upon, or of the future performance of the parties to the transaction. Nor does the rendering of an opinion guarantee the outcome of any legal dispute that may arise out of the transaction.

TAX MATTERS

Tax Exemption

The delivery of the Bonds is subject to the opinion of Bond Counsel to the effect that interest on the Bonds for federal income tax purposes (1) is excludable from the gross income, as defined in section 61 of the Internal Revenue Code of 1986, as amended to the date of delivery of the Bonds (the "Code"), of the owners thereof pursuant to section 103 of the Code and existing regulations, published rulings, and court decisions, and (2) will not be included in computing the alternative minimum taxable income of the owners thereof who are individuals. The statutes, regulations, rulings, and court decisions on which such opinion is based are subject to change. A form of Bond Counsel's legal opinion appears in Appendix C hereto.

In rendering the foregoing opinions, Bond Counsel will rely upon representations and certifications of the District made in a certificate dated the date of delivery of the Bonds pertaining to the use, expenditure, and investment of the proceeds of the Bonds and will assume continuing compliance by the District with the provisions of the Order subsequent to the issuance of the Bonds. The Order contains covenants by the District with respect to, among other matters, the use of the proceeds of the Bonds and the facilities financed therewith by persons other than state or local governmental units, the manner in which the proceeds of the Bonds are to be invested, the periodic calculation and payment to the United States Treasury of arbitrage "profits" from the investment of the proceeds, and the reporting of certain information to the United States Treasury. Failure to comply with any of these covenants may cause interest on the Bonds to be includable in the gross income of the owners thereof from the date of the issuance of the Bonds.

Except as described above, Bond Counsel will express no other opinion with respect to any other federal, state or local tax consequences under present law, or proposed legislation, resulting from the receipt or accrual of interest on, or the acquisition or disposition of, the Bonds. Bond Counsel's opinion is not a guarantee of a result, but represents its legal judgment based upon its review of existing statutes, regulations, published rulings and court decisions and the representations and covenants of the District described above. No ruling has been sought from the Internal Revenue Service (the "IRS") with respect to the matters addressed in the opinion of Bond Counsel, and Bond Counsel's opinion is not binding on the IRS. The IRS has an ongoing program of auditing the tax-exempt status of the interest on municipal obligations. If an audit of the Bonds is commenced, under current procedures the IRS is likely to treat the District as the "taxpayer," and the owners of the Bonds would have no right to participate in the audit process. In responding to or defending an audit of the tax-exempt status of the interest on the Bonds, the District may have different or conflicting interests from the owners of the Bonds. Public awareness of any audit of the Bonds could adversely affect the value and liquidity of the Bonds during the pendency of the audit, regardless of its ultimate outcome.

Tax Changes

Existing law may change to reduce or eliminate the benefit to bondholders of the exclusion of interest on the Bonds from gross income for federal income tax purposes. Any proposed legislation or administrative action, whether or not taken, could also affect the value and marketability of the Bonds. Prospective purchasers of the Bonds should consult with their own tax advisors with respect to any proposed or future changes in tax law.

Ancillary Tax Consequences

Prospective purchasers of the Bonds should be aware that the ownership of tax-exempt obligations such as the Bonds may result in collateral federal tax consequences to, among others, financial institutions, property and casualty insurance companies, life insurance companies, certain foreign corporations doing business in the United States, S corporations with subchapter C earnings and profits, corporations subject to the alternative minimum tax on adjusted financial statement income, owners of an interest in a financial asset securitization investment trust (FASIT), individual recipients of Social Security or Railroad Retirement benefits, individuals otherwise qualifying for the earned income tax credit and taxpayers who may be deemed to have incurred or continued indebtedness to purchase or carry, or who have paid or incurred certain expenses allocable to, tax-exempt obligations. Prospective purchasers should consult their own tax advisors as to the applicability of these consequences to their particular circumstances.

For taxable years beginning after 2022, the Code imposes a minimum tax of 15 percent of the adjusted financial statement income of certain large corporations, generally consisting of corporations (other than S corporations, regulated investment companies and real estate investment trusts) with more than \$1 billion in average annual adjusted financial statement income,

determined over a three-year period. For this purpose, adjusted financial statement income generally consists of the net income or loss of the taxpayer set forth on the taxpayer's applicable financial statement for the taxable year, subject to various adjustments, but is not reduced for interest earned on tax-exempt obligations, such as the Bonds. Prospective purchasers that could be subject to this minimum tax should consult with their own tax advisors regarding the potential impact of owning the Bonds.

Tax Accounting Treatment of Discount Bonds

The initial public offering price to be paid for certain Bonds may be less than the amount payable on such Bonds at maturity (the "Discount Bonds"). An amount equal to the difference between the initial public offering price of a Discount Bond (assuming that a substantial amount of the Discount Bonds of that maturity are sold to the public at such price) and the amount payable at maturity constitutes original issue discount to the initial purchaser of such Discount Bonds. A portion of such original issue discount, allocable to the holding period of a Discount Bond by the initial purchaser, will be treated as interest for federal income tax purposes, excludable from gross income on the same terms and conditions as those for other interest on the Bonds. Such interest is considered to be accrued actuarially in accordance with the constant interest method over the life of a Discount Bond, taking into account the semiannual compounding of accrued interest, at the yield to maturity on such Discount Bond and generally will be allocated to an initial purchaser in a different amount from the amount of the payment denominated as interest actually received by the initial purchaser during his taxable year.

However, such accrued interest may be required to be taken into account in determining the amount of the branch profits tax applicable to certain foreign corporations doing business in the United States, even though there will not be a corresponding cash payment. In addition, the accrual of such interest may result in certain other collateral federal income tax consequences to, among others, financial institutions, property and casualty insurance companies, life insurance companies, S corporations with subchapter C earnings and profits, corporations subject to the alternative minimum tax on adjusted financial statement income, owners of an interest in a FASIT, individual recipients of Social Security or Railroad Retirement benefits, individuals otherwise qualifying for the earned income tax credit, and taxpayers who may be deemed to have incurred or continued indebtedness to purchase or carry, or who have paid or incurred certain expenses allocable to, tax-exempt obligations.

In the event of the redemption, sale or other taxable disposition of a Discount Bond prior to maturity, the amount realized by such owner in excess of the basis of such Discount Bond in the hands of such owner (adjusted upward by the portion of the original issue discount allocable to the period for which such Discount Bond was held) is includable in gross income.

Owners of Discount Bonds should consult with their own tax advisors with respect to the determination for federal income tax purposes of accrued interest upon disposition of Discount Bonds and with respect to the state and local tax consequences of owning and disposing of Discount Bonds. It is possible that, under applicable provisions governing determination of state and local income taxes, accrued interest on the Discount Bonds may be deemed to be received in the year of accrual even though there will not be a corresponding cash payment.

Tax Accounting Treatment of Premium Bonds

The purchase price of certain Bonds (the "Premium Bonds") paid by an owner may be greater than the amount payable on such Bonds at maturity. An amount equal to the excess of a purchaser's tax basis in a Premium Bond over the amount payable at maturity constitutes premium to such purchaser. The basis for federal income tax purposes of a Premium Bond in the hands of such purchaser must be reduced each year by the amortizable bond premium, although no federal income tax deduction is allowed as a result of such reduction in basis for amortizable bond premium. Such reduction in basis will increase the amount of any gain (or decrease the amount of any loss) to be recognized for federal income tax purposes upon a sale or other taxable disposition of a Premium Bond. The amount of premium that is amortizable each year by a purchaser is determined by using such purchaser's yield to maturity (or, in some cases with respect to a callable Bond, the yield based on a call date that results in the lowest yield on the Bond).

Purchasers of the Premium Bonds should consult with their own tax advisors with respect to the determination of amortizable bond premium on Premium Bonds for federal income tax purposes and with respect to the state and local tax consequences of owning and disposing of Premium Bonds.

LEGAL INVESTMENTS AND ELIGIBILITY TO SECURE PUBLIC FUNDS IN TEXAS

Section 1201.041 of the Public Securities Procedures Act (Chapter 1201, Texas Government Code, as amended) provides that the Bonds are negotiable instruments, investment securities governed by Chapter 8, Texas Business and Commerce Code, and are legal and authorized investments for insurance companies, fiduciaries, and trustees, and for the sinking funds of municipalities or other political subdivisions or public agencies of the State of Texas. With respect to investment in the Bonds by municipalities or other political subdivisions or public agencies of the State of Texas, the Public Funds Investment Act, Chapter 2256, Texas Government Code, as amended (the "PFIA"), requires that the Bonds be assigned a rating of not less than "A" or its equivalent as to investment quality by a national rating agency. See "RATING" herein. In addition, various provisions of the Texas Finance Code provide that, subject to a prudent investor standard, the Bonds are legal investments for state banks, savings banks, trust companies with at least \$1 million of capital, and savings and loan associations. The Bonds are eligible to secure deposits of any public funds of the State, its agencies, and its political subdivisions, and are legal security for those deposits to the extent of their market value.

The District has made no investigation of other laws, rules, regulations or investment criteria which might apply to such institutions or entities or which might limit the suitability of the Bonds for any of the foregoing purposes or limit the authority of such institutions or entities to purchase or invest in the Bonds for such purposes. The District has made no review of laws in other states to determine whether the Bonds are legal investments for various institutions in those states.

INVESTMENT POLICIES

Investments

The District invests its funds in investments authorized by Texas law in accordance with investment policies approved by the Board of the District. Both State law and the District's investment policies are subject to change.

Legal Investments

Available District funds are invested as authorized by State law and in accordance with investment policies approved by the Board of Trustees. Both State law and the District's investment policies are subject to change. Under Texas law, the District is authorized to invest in: (1) obligations, including letters of credit, of the United States or its agencies and instrumentalities, including the Federal Home Loan Banks; (2) direct obligations of the State or its agencies and instrumentalities; (3) collateralized mortgage obligations issued by a federal agency or instrumentality of the United States, the underlying security for which is guaranteed by an agency or instrumentality of the United States; (4) other obligations, the principal and interest of which are unconditionally guaranteed or insured by, or backed by the full faith and credit of, the State or the United States or

their respective agencies and instrumentalities, including obligations that are fully guaranteed or insured by the Federal Deposit Insurance Corporation (the "FDIC") or by the explicit full faith and credit of the United States; (5) obligations of states, agencies, counties, cities, and other political subdivisions of any state rated as to investment quality by a nationally recognized investment rating firm not less than A or its equivalent; (6) bonds issued, assumed, or guaranteed by the State of Israel; (7) interest-bearing banking deposits that are guaranteed or insured by the FDIC or the National Credit Union Share Insurance Fund (the "NCUSIF") or their respective successors; (8) interest-bearing banking deposits, other than those described in clause (7), that (i) are invested through a broker or institution with a main office or branch office in this state and selected by the District in compliance with the Public Funds Investment Act (Chapter 2256, Government Code) as amended (the "PFIA"), (ii) the broker or institution arranges for the deposit of the funds in one or more federally insured depository institutions, wherever located, for the District's account, (iii) the full amount of the principal and accrued interest of the banking deposits is insured by the United States or an instrumentality of the United States, and (iv) the District appoints as its custodian of the banking deposits, in compliance with the PFIA, the institution in clause (8)(i) above, a bank, or a broker-dealer; (9) certificates of deposit and share certificates meeting the requirements of the PFIA (i) that are issued by an institution that has its main office or a branch office in the State and are guaranteed or insured by the FDIC or the NCUSIF, or their respective successors, or are secured as to principal by obligations described in clauses (1) through (8), above, or secured in accordance with Chapter 2257, Texas Government Code, or in any other manner and amount provided by law for District deposits, or (ii) where (a) the funds are invested by the District through a broker or institution that has a main office or branch office in the State and selected by the District in compliance with the PFIA, (b) the broker or institution arranges for the deposit of the funds in one or more federally insured depository institutions, wherever located, for the account of the District, (c) the full amount of the principal and accrued interest of each of the certificates of deposit is insured by the United States or an instrumentality of the United States; and (d) the District appoints, in compliance with the PFIA, the institution in clause (9)(ii)(a) above, a bank, or broker-dealer as custodian for the District with respect to the certificates of deposit; (10) fully collateralized repurchase agreements that have a defined termination date, are secured by a combination of cash and obligations described by clause (1) above, clause (12) below, or, if applicable, which are pledged to the District, held in the District's name, and deposited at the time the investment is made with the District or with a third party selected and approved by the District, and are placed through a primary government securities dealer, as defined by the Federal Reserve, or a financial institution doing business in the State; (11) certain bankers' acceptances with a stated maturity of 270 days or less, if the short-term obligations of the accepting bank, or of the holding company of which the bank is the largest subsidiary, are rated not less than "A-1" or "P-1" or the equivalent by at least one nationally recognized credit rating agency; (12) commercial paper with a stated maturity of 365 days or less that is rated at least "A-1" or "P-1" or an equivalent by either (i) two nationally recognized credit rating agencies, or (ii) one nationally recognized credit rating agency if the commercial paper is fully secured by an irrevocable letter of credit issued by a United States or state bank; (13) no-load money market mutual funds registered with and regulated by the Securities and Exchange Commission and complies with Securities and Exchange Commission Rule 2a-7; (14) no-load mutual funds that are registered and regulated by the Securities and Exchange Commission that have a weighted maturity of less than two years and either (i) have a duration of one year or more and are invested exclusively in obligations approved in this paragraph, or (ii) have a duration of less than one year and the investment portfolio is limited to investment grade securities, excluding asset backed securities; (15) guaranteed investment contracts that have a defined termination date and are secured by obligations described in clause (1), excluding obligations which the District is explicitly prohibited from investing in, and in an amount at least equal to the amount of bond proceeds invested under such contract; and (16) securities lending programs if (i) the securities loaned under the program are 100% collateralized, including accrued income, (ii) a loan made under the program allows for termination at any time, (iii) a loan made under the program is either secured by (a) obligations described in clauses (1) through (8) above, (b) irrevocable letters of credit issued by a state or national bank that is continuously rated by a nationally recognized investment rating firm at not less than "A" or its equivalent, or (c) cash invested in obligations described in clauses (1) through (8) above, clauses (12) through (14) above, or an authorized investment pool, (iv) the terms of a loan made under the program require that the securities being held as collateral be pledged to the District, held in the District's name, and deposited at the time the investment is made with the District or with a third party designated by the District, (v) a loan made under the program is placed through either a primary government securities dealer or a financial institution doing business in the State, and (vi) the agreement to lend securities has a term of one year or less

The District may invest in such obligations directly or through government investment pools that invest solely in such obligations provided that the pools are rated no lower than "AAA" or "AAAm" or an equivalent by at least one nationally recognized rating service.

The District is specifically prohibited from investing in: (1) obligations whose payment represents the coupon payments on the outstanding principal balance of the underlying mortgage-backed security collateral and pays no principal; (2) obligations whose payment represents the principal stream of cash flow from the underlying mortgage-backed security and bears no interest; (3) collateralized mortgage obligations that have a stated final maturity of greater than 10 years; and (4) collateralized mortgage obligations the interest rate of which is determined by an index that adjusts opposite to the changes in a market index.

Under State law, the District may contract with an investment management firm registered under the Investment Advisers Act of 1940 (15 U.S.C. Section 80b-1 et seq.) or with the State Securities Board to provide for the investment and management of its public funds or other funds under its control for a term of up to two years, but the District retains ultimate responsibility as fiduciary of its assets. In order to renew or extend such a contract, the District must do so by order, ordinance or resolution. The District has not contracted with, and has no present intention of contracting with, any such investment management firm or the Texas Securities Board to provide such services.

Investment Policies

Under State law, the District is required to invest its funds under written investment policies that primarily emphasize safety of principal and liquidity; that address investment diversification, yield, maturity, and the quality and capability of investment management; and that includes a list of authorized investments for District funds, maximum allowable stated maturity of any individual investment owned by the District and the maximum average dollar-weighted maturity allowed for pooled fund groups. All District funds must be invested consistent with a formally adopted "Investment Strategy Statement" that specifically addresses each fund's investment. Each Investment Strategy Statement will describe its objectives concerning: (1) suitability of investment type, (2) preservation and safety of principal, (3) liquidity, (4) marketability of each investment, (5) diversification of the portfolio, and (6) yield.

State law also requires that District investments must be made "with judgment and care, under prevailing circumstances, that a person of prudence, discretion, and intelligence would exercise in the management of the person's own affairs, not for speculation, but for investment, considering the probable safety of capital and the probable income to be derived". At least quarterly the investment officers of the District shall submit an investment report detailing: (1) the investment position of the District, (2) that all investment officers jointly prepared and signed the report, (3) the beginning market value, any additions and changes to market value and the ending value of each pooled fund group, (4) the book value and market value of each separately listed asset at the beginning and end of the reporting period, (5) the maturity date of each separately invested asset, (6) the account or fund or pooled fund group for which each individual investment was acquired, and (7) the compliance of the

investment portfolio as it relates to: (a) adopted investment strategy statements and (b) State law. No person may invest District funds without express written authority from the Board.

Additional Provisions

Under State law, the District is additionally required to: (1) annually review its adopted policies and strategies, (2) adopt a rule, order, ordinance or resolution stating that it has reviewed its investment policy and investment strategies and records any changes made to either its investment policy or investment strategy in the respective rule, order, ordinance or resolution, (3) require any investment officers with personal business relationships or relatives with firms seeking to sell securities to the entity to disclose the relationship and file a statement with the Texas Ethics Commission and the Board; (4) require the qualified representative of firms offering to engage in an investment transaction with the District to: (a) receive and review the District's investment policy, (b) acknowledge that reasonable controls and procedures have been implemented to preclude investment transactions conducted between the District and the business organization that are not authorized by the District's investment policy (except to the extent that this authorization is dependent on an analysis of the makeup of the District's entire portfolio or requires an interpretation of subjective investment standards), and (c) deliver a written statement in a form acceptable to the District and the business organization attesting to these requirements; (5) perform an annual audit of the management controls on investments and adherence to the District's investment policy; (6) provide specific investment training for the Treasurer, Chief Financial Officer and investment officers; (7) restrict reverse repurchase agreements to not more than 90 days and restrict the investment in no-load mutual funds in the aggregate to no more than 15% of the District's monthly average fund balance, excluding bond proceeds and reserves and other funds held for debt service; (9) require local government investment pools to conform to the new disclosure, rating, net asset value, yield calculation, and advisory board requirements, and (10) at least annu

Current Investments

As of June 30, 2024, the District had approximately \$5,413,276 (unaudited) invested in LOGIC (which operates as a money market equivalent) and \$5,527,177 (unaudited) invested at a local bank. The market value of such investments (as determined by the District by reference to published quotations, dealer bids, and comparable information) is approximately 100% of the book value. No funds of the District are invested in derivative securities, i.e., securities whose rate of return is determined by reference to some other instrument, index, or commodity.

REGISTRATION AND QUALIFICATION OF BONDS FOR SALE

No registration statement relating to the Bonds has been filed with the SEC under the Securities Act of 1933, as amended, in reliance upon the exemption provided thereunder by Section 3(a)(2). The Bonds have not been approved or disapproved by the SEC, nor has the SEC passed upon the accuracy or adequacy of the Official Statement. The Bonds have not been registered or qualified under the Securities Act of Texas in reliance upon various exemptions contained therein; nor have the Bonds been registered or qualified under the securities acts of any other jurisdiction. The District assumes no responsibility for registration or qualification of the Bonds under the securities laws of any jurisdiction in which the Bonds may be sold, assigned, pledged, hypothecated or otherwise transferred. This disclaimer of responsibility for registration or qualification for sale or other disposition of the Bonds shall not be construed as an interpretation of any kind with regard to the availability of any exemption from securities registration or qualification provisions.

It is the obligation of the Underwriters to register or qualify the sale of the Bonds under the securities laws of any jurisdiction which so requires. The District agrees to cooperate, at the Underwriters' written request and sole expense, in registering or qualifying the Bonds or in obtaining an exemption from registration or qualification in any state where such action is necessary; provided, however, that the District shall not be required to qualify as a foreign corporation or to execute a general or special consent to service of process in any jurisdiction.

CYBERSECURITY RISK MANAGEMENT

The District's operations are increasingly dependent on information technologies and services, which are exposed to cybersecurity risks and cyber incidents or attacks. While the District continually assesses and monitoring its cybersecurity risks, the District has maybe subject to cyber-attacks from time to time. In response to such assessments and monitoring, the District continues to take actions it deems appropriate in response to cybersecurity risks, including, but not limited to, implementing cybersecurity training programs, obtaining technology improvements to mitigate cybersecurity risks, and taking other similar measures included in second sentence of paragraph. The District has implemented processes to protect against future attacks. To date, the District has not been the victim of any cyber-attack that has had a material adverse effect on its operations or financial condition. However, no assurance can be given that the District will fully prevent or successfully remediate the operational and/or financial impact of any cybersecurity incursions or incidents arising from events wholly or partially beyond the District's control, including electrical telecommunications outages, natural disasters or cyber-attacks initiated by criminal activities of individuals or organizations. Any such occurrence could materially and adversely affect the District's operations and/or financial condition.

FINANCIAL ADVISOR

SAMCO Capital Markets, Inc. is employed as Financial Advisor to the District to assist in the issuance of the Bonds. In this capacity, the Financial Advisor has compiled certain data relating to the Bonds that is contained in this Official Statement. The Financial Advisor has not independently verified any of the data contained herein or conducted a detailed investigation of the affairs of the District to determine the accuracy or completeness of this Official Statement. Because of its limited participation, the Financial Advisor assumes no responsibility for the accuracy or completeness of any of the information contained herein. The fee of the Financial Advisor for services with respect to the Bonds is contingent upon the issuance and sale of the Bonds. In the normal course of business, the Financial Advisor may from time to time sell investment securities to the District for the investment of bond proceeds or other funds of the District upon the request of the District.

The Financial Advisor has provided the following sentence for inclusion in this Official Statement. The Financial Advisor has reviewed the information in this Official Statement in accordance with, and as part of, its responsibilities to the District and, as applicable, to investors under the federal securities laws as applied to the facts and circumstances of this transaction, but the Financial Advisor does not guarantee the accuracy or completeness of such information.

CONTINUING DISCLOSURE OF INFORMATION

In the Order, the District has made the following agreement for the benefit of the holders and Beneficial Owners of the Bonds. The District is required to observe the agreement for so long as it remains obligated to advance funds to pay the Bonds. Under the agreement, the District will be obligated to provide certain updated financial information and operating data annually, and timely notice of specified events, to the MSRB. For a description of the continuing disclosure obligations of the TEA, see "APPENDIX E-THE PERMANENT SCHOOL FUND GUARANTEE PROGRAM." The information provided to the MSRB will be available to the public free of charge via the Electronic Municipal Market Access (EMMA) system at www.emma.msrb.org.

Annual Reports

The District will provide certain updated financial information and operating data annually to the MSRB. The information to be updated includes financial information and operating data with respect to the District of the general type included in this Official Statement in Appendix A (such information being the "Annual Operating Report"). The District will additionally provide financial statements of the District (the "Financial Statements"), that will be (i) prepared in accordance with the accounting principles described in Appendix D or such other accounting principles as the District may be required to employ from time to time pursuant to State law or regulation and shall be in substantially the form included in Appendix D and (ii) audited, if the District commissions an audit of such Financial Statements and the audit is completed within the period during which they must be provided. The District will update and provide the Annual Operating Report within six months after the end of each fiscal year and the Financial Statements within 12 months of the end of each fiscal year, in each case beginning with the fiscal year ending in and after 2024. The District may provide the Financial Statements earlier, including at the time it provides its Annual Operating Report, but if the audit of such Financial Statements is not complete within 12 months after any such fiscal year end, then the District shall file unaudited Financial Statements within such 12-month period and audited Financial Statements for the applicable fiscal year, when and if the audit report on such Financial Statements becomes available.

The District may provide updated information in full text or may incorporate by reference certain other publicly available documents, as permitted by Rule 15c2-12.

The District's current fiscal year end is August 31. Accordingly, the Annual Operating Report must be provided by the last day of February in each year, and the Financial Statements must be provided by August 31 of each year, unless the District changes its fiscal year. If the District changes its fiscal year, it will notify the MSRB of the change.

Notice of Certain Events

Notice of Certain Events

The District will also provide notice of any of the following events with respect to the Bonds to the MSRB in a timely manner (but not in excess of ten business days after the occurrence of the event): (1) principal and interest payment delinquencies; (2) non-payment related defaults, if material; (3) unscheduled draws on debt service reserves reflecting financial difficulties; (4) unscheduled draws on credit enhancements reflecting financial difficulties; (5) substitution of credit or liquidity providers, or their failure to perform; (6) adverse tax opinions, the issuance by the Internal Revenue Service of proposed or final determinations of taxability, Notices of Proposed Issue (IRS Form 5701-TEB), or other material notices or determinations with respect to the tax status of the Bonds, or other material events affecting the tax status of the Bonds; (7) modifications to rights of holders of the Bonds, if material; (8) Bond calls, if material, and tender offers; (9) defeasances; (10) release, substitution, or sale of property securing repayment of the Bonds, if material, and tender offers; (9) defeasances; (10) release, substitution, or sale of property securing repayment of the Bonds, if material, and tender offers; (9) defeasances; (10) release, substitution, or sale of property securing repayment of the Bonds, if material; (11) rating changes; (12) bankruptcy, insolvency, receivership, or similar event of the District, which shall occur as described below; (13) the consummation of a merger, consolidation, or acquisition involving the District or the sale of all or substantially all of its assets, other than in the ordinary course of business, the entry into a definitive agreement to undertake such an action or the termination of a definitive agreement relating to any such actions, other than pursuant to its terms, if material; (14) appointment of a successor or additional trustee or the change of name of a trustee, if material; (15) incurrence of a financial obligation of the Distri described in this paragraph to the MSRB.

For these purposes, any event described in clause (12) of the immediately preceding paragraph is considered to occur when any of the following occur: the appointment of a receiver, fiscal agent, or similar officer for the District in a proceeding under the United States Bankruptcy Code or in any other proceeding under state or federal law in which a court or governmental authority has assumed jurisdiction over substantially all of the assets or business of the District, or if such jurisdiction has been assumed by leaving the existing governing body and officials or officers in possession but subject to the supervision and orders of a court or governmental authority, or the entry of an order confirming a plan of reorganization, arrangement, or liquidation by a court or or governmental authority, or the entry of an order confirming a plan of reorganization, arrangement, or liquidation by a court or governmental authority having supervision or jurisdiction over substantially all of the assets or business of the District. For the purposes of the above described event notices (15) and (16), the term "financial obligation" means a (i) debt obligation, (ii) derivative instrument entered into in connection with, or pledged as security or a source of payment for, an existing or planned debt obligation, or (iii) a guarantee of (i) or (ii); provided however, that a "financial obligation" shall not include municipal securities as to which a final official statement (as defined in Rule 15c2-12) has been provided to the MSRB consistent with Rule 15c2-12

Limitations and Amendments

The District has agreed to update information and to provide notices of certain events only as described above. The District has not agreed to provide other information that may be relevant or material to a complete presentation of its financial results of operations, condition, or prospects or agreed to update any information that has been provided except as described above. The District makes no representation or warranty concerning such information or concerning its usefulness to a decision to invest in or sell Bonds at any future date. The District disclaims any contractual or tort liability for damages resulting in whole or in part from any breach of its continuing disclosure agreement or from any statement made pursuant to its agreement, although holders of Bonds may seek a writ of mandamus to compel the District to comply with its agreement.

The District may amend its continuing disclosure agreement to adapt to changed circumstances that arise from a change in legal requirements, a change in law, or a change in the identity, nature, status, or type of operations of the District, if, but only if, (1) the agreement, as so amended, would have permitted an underwriter to purchase or sell Bonds in the initial primary offering in compliance with Rule 15c2-12, taking into account any amendments or interpretations of Rule 15c2-12 to the date of such amendment, as well as such changed circumstances, and (2) either (a) the holders of a majority in aggregate principal amount of determines that the amendment will not materially impair the interests of the holders and beneficial owners of the Bonds. The District may also amend or repeal the provisions of this continuing disclosure agreement if the SEC amends or repeals the applicable provisions of Rule 15c2-12 or a court of final jurisdiction enters judgment that such provisions of Rule 15c2-12 are invalid, but only if and to the extent that the provisions of this sentence would not prevent an underwriter from lawfully purchasing or selling Bonds in the primary offering of the Bonds. If the District amends its agreement, it has agreed to include with the financial information and operating data next provided, in accordance with its agreement described above under "Annual Reports" an explanation, in narrative form, of the reasons for the amendment and of the impact of any change in the type of information and operating data so provided.

Compliance with Prior Undertakings

During the past five years, the District has complied in all material respects with all continuing disclosure agreements made by it in accordance with Rule 15c2-12.

LITIGATION

In the opinion of District officials, the District is not a party to any litigation or other proceeding pending or to their knowledge threatened, in any court, agency or other administrative body (either state or federal) which, if decided adversely to the District, would have a material adverse effect on the financial condition of the District.

At the time of the initial delivery of the Bonds, the District will provide the Underwriters with a certificate to the effect that except as disclosed in the Official Statement, no litigation of any nature has been filed or is then pending challenging the issuance of the Bonds or that affects the payment and security of the Bonds or in any other manner questioning the issuance, sale or delivery of the Bonds.

FORWARD LOOKING STATEMENTS

The statements contained in this Official Statement, and in any other information provided by the District, that are not purely historical, are forward-looking statements, including statements regarding the District's expectations, hopes, intentions, or strategies regarding the future. Readers should not place undue reliance on forward-looking statements. All forward looking statements included in this Official Statement are based on information available to the District on the date hereof, and the District assumes no obligation to update any such forward-looking statements. It is important to note that the District's actual results could differ materially from those in such forward-looking statements.

The forward-looking statements herein are necessarily based on various assumptions and estimates and are inherently subject to various risks and uncertainties, including risks and uncertainties relating to the possible invalidity of the underlying assumptions and estimates and possible changes or developments in social, economic, business, industry, market, legal and regulatory circumstances and conditions and actions taken or omitted to be taken by third parties, including customers, suppliers, business partners and competitors, and legislative, judicial and other governmental authorities and officials. Assumptions related to the foregoing involve judgments with respect to, among other things, future economic, competitive, and market conditions and future business decisions, all of which are difficult or impossible to predict accurately and many of which are beyond the control of the District. Any of such assumptions could be inaccurate and, therefore, there can be no assurance that the forward-looking statements included in this Official Statement would prove to be accurate.

UNDERWRITING

The Underwriters have agreed, subject to certain customary conditions, to purchase the Bonds at a price equal to the initial offering prices to the public, as shown on the inside cover page hereof, less an Underwriters' discount of \$437,899.85 plus accrued interest from the Dated Date to the date of delivery of the Bonds to the Underwriters. The Underwriters' obligations are subject to certain conditions precedent, and the Underwriters will be obligated to purchase all of the Bonds, if any Bonds are purchased. The Bonds may be offered and sold to certain dealers and others at prices lower than such public offering prices, and such public prices may be changed, from time to time, by the Underwriters.

The Underwriters have provided the following sentence for inclusion in this Official Statement. The Underwriters have reviewed the information in this Official Statement pursuant to their respective responsibilities to investors under the federal securities laws, but the Underwriters do not guarantee the accuracy or completeness of such information.

Piper Sandler & Co., one of the underwriters of the Bonds, has entered into a distribution agreement ("Distribution Agreement") with Charles Schwab & Co., Inc. ("CS&Co") for the retail distribution of certain securities offerings including the Bonds, at the original issue prices. Pursuant to the Distribution Agreement, CS&Co. will purchase Bonds from Piper Sandler & Co. at the original issue price less a negotiated portion of the selling concession applicable to any Bonds that CS&Co. sells.

One of the Underwriters of the Bonds is BOK Financial Securities, Inc., which is not a bank, and the Bonds are not deposits of any bank and are not insured by the Federal Deposit Insurance Corporation.

The Underwriters and their respective affiliates are full service financial institutions engaged in various activities, which may include securities trading, commercial and investment banking, financial advisory, investment management, principal investment, hedging, financing and brokerage activities. The Underwriters and their respective affiliates have, from time to time, performed, and may in the future perform, various investment banking services for the District for which they received or will receive customary fees and expenses.

In the ordinary course of their various business activities, the Underwriters and their respective affiliates may make or hold a broad array of investments and actively trade debt and equity securities (or related derivative securities) and financial instruments (which may include bank loans and/or credit default swaps) for their own account and for the accounts of their customers and may at any time hold long and short positions in such securities and instruments. Such investment and securities activities may involve securities and instruments of the District.

CONCLUDING STATEMENT

No person has been authorized to give any information or to make any representations other than those contained in this Official Statement, and if given or made, such other information or representations must not be relied upon as having been authorized by the District. This Official Statement does not constitute an offer to sell or solicitation of an offer to buy in any state in which such offer or solicitation is not authorized or in which the person making such offer or solicitation is not qualified to do so or to any person to whom it is unlawful to make such offer of solicitation.

The information set forth herein has been obtained from the District's records, audited financial statements and other sources which the District considers to be reliable. There is no guarantee that any of the assumptions or estimates contained herein will ever be realized. All of the summaries of the statutes, documents and the Order contained in this Official Statement are made subject to all of the provisions of such statutes, documents, and the Order. These summaries do not purport to be complete statements of such provisions and reference is made to such summarized documents for further information. Reference is made to official documents in all respects.


References to web site addresses presented herein are for informational purposes only and may be in the form of a hyperlink solely for the reader's convenience. Unless specified otherwise, such web sites and the information or links contained therein are not incorporated into, and are not part of, this Official Statement for purposes of, and as that term is defined in Rule 15c2-12.

The Order authorized the issuance of the Bonds and approved the form and content of this Official Statement and any addenda
supplement or amendment thereto and authorized its further use in the re-offering of the Bonds by the Underwriters. The Board has approved the Official Statement for distribution in accordance with the provisions of the Rule.
approved the emotal elatement for destruction in accordance with the provisions of the radio.

	/s/ Jeff Patterson
	President, Board of Trustees
ATTEST:	
/s/ Michael Parish	
Secretary, Board of Trustees	

APPENDIX A

FINANCIAL INFORMATION OF THE DISTRICT



WHITESBORO INDEPENDENT SCHOOL DISTRICT

Financial Information

ASSESSED VALUATION (1)

2024/25 Total Valuation		\$ 3,316,445,401
Less Exemptions & Deductions (2):		
State Homestead Exemption	\$ 280,211,677	
State Over-65 Exemption	13,023,117	
Disabled Exemption	16,669,863	
Local Over-65 Exemption	5,290,457	
Veterans Exemption	1,076,451	
Surviving Spouse 100% Disabled Exemption	1,750,286	
Freeport Exemption	981,863	
Pollution Exemption	2,803,465	
Solar/Wind Exemption	120,072	
Productivity Loss	1,228,035,415	
Homestead Cap Loss	149,460,677	
Non-Homestead (23.231) Cap Loss	26,900,153	
	\$ 1,726,323,496	
2024/25 Certified Net Taxable Valuation		\$ 1.590.121.905

⁽¹⁾ Source: Certified Values from the Grayson Central and Cooke County Appraisal Districts as of July 2024. The passage of a Texas constitutional amendment on November 7, 2023 increased the homestead exemption from \$40,000 to \$100,000. See "AD VALOREM TAX PROCEDURES — Residential Homestead Exemptions" in this Official Statement. (2) Excludes the values on which property taxes are frozen for persons 65 years of age or older and disabled taxpayers which totaled \$93,795,098 in 2023/24.

VOTED GENERAL OBLIGATION DEBT

Unlimited Tax Bonds Outstanding Plus: The Bonds	\$ 650,000 85,040,000
Total Unlimited Tax Bonds	\$ 85,690,000
Less: Interest & Sinking Fund Balance (As of August 31, 2023) (1) Net General Obligation Debt	\$ (1,921,542) 83,768,458
Ratio of Net G.O. Debt to Net Taxable Valuation (2) 5.27%	
2024 Population Estimate ⁽³⁾ 11,881	
Per Capita Net Taxable Valuation \$133,837	
Per Capita Net G.O. Debt \$7,051	

PROPERTY TAX RATES AND COLLECTIONS

	Net						
	Taxable					% Collec	ctions (6)
Fiscal Year	 Valuation		Та	ax Rate	_	Current (7)	Total (7)
		(4)			(0)		
2006/07	\$ 354,284,060	(1)	\$	1.5370		94.36%	98.29%
2007/08	001,001,410	(1)		1.3370	(8)	94.75%	99.40%
2008/09	435,775,074	(1)		1.3770		94.31%	98.06%
2009/10	484,698,261	(1)		1.3770		95.19%	99.48%
2010/11	513,484,300	(1)		1.4000		95.70%	99.45%
2011/12	542,081,947	(1)		1.4000		96.15%	100.16%
2012/13	580,914,634	(1)		1.4000		96.76%	100.92%
2013/14	617,296,043	(1)		1.4000		97.13%	101.19%
2014/15	655,655,284	(1)		1.4000		97.09%	99.61%
2015/16	682,728,509	(1) (2)		1.4000		96.93%	99.92%
2016/17	730,434,951	(1) (2)		1.4000		97.06%	99.61%
2017/18	775,778,624	(1) (2)		1.3850		97.13%	99.91%
2018/19	856,271,046	(1) (2)		1.3650		97.29%	99.82%
2019/20	931,550,935	(1) (2)		1.2634	(9)	97.45%	99.92%
2020/21	988,671,635	(1) (2)		1.2497		97.40%	100.44%
2021/22	1,055,355,616	(1) (2)		1.1954		97.22%	99.64%
2022/23	1,338,624,118	(1) (3)		1.1379		96.95%	99.14%
2023/24	1,446,633,338	(1) (4)		0.9525		(In Process of	f Collection)
2024/25	1,590,121,905	(4) (5)				•	,

⁽¹⁾ Source: Whitesboro ISD Audited Financial Statements.
(2) See "CURRENT PUBLIC SCHOOL FINANCE SYSTEM" in this Official Statement and "DEBT SERVICE REQUIREMENTS" and "NOTES PAYABLE" in this appendix and see the "Audited Financial Report Fiscal Year Ended August 31, 2023" in Appendix D for more information relative to the District's outstanding obligations.
(3) Source: Municipal Advisory Council of Texas.

⁽¹⁾ Source: Comptroller of Public Accounts - Property Tax Division.

(2) The passage of a Texas constitutional amendment on November 3, 2015 increased the homestead exemption from \$15,000 to \$25,000.

(3) The passage of a Texas constitutional amendment on May 7, 2022 increased the homestead exemption from \$25,000 to \$40,000.

(4) The passage of a Texas constitutional amendment on November 7, 2023 increased the homestead exemption from \$25,000 to \$40,000.

(5) Source: Certified Values from the Grayson Central and Cooke County Appraisal Districts as of July 2024.

(6) Source: Whitesboro ISD Audited Financial Statements.

(7) Excludes penalties and interest.

(8) The declines in the District's Maintenance & Operation Tax for the 2006/07 and 2007/08 fiscal years are a function of House Bill 1 adopted by the Texas Legislature in May 2006. See "STATE AND LOCAL FUNDING OF SCHOOL DISTRICTS IN TEXAS" and "CURRENT PUBLIC SCHOOL FINANCE SYSTEM" in this Official Statement.

(9) The decline in the District's Maintenance & Operation Tax from the 2018/19 fiscal year to the 2019/20 fiscal year is a function of House Bill 3 adopted by the Texas Legislature in June 2019. See "STATE AND LOCAL FUNDING OF SCHOOL DISTRICTS IN TEXAS" and "CURRENT PUBLIC SCHOOL FINANCE SYSTEM" in this Official Statement.

TAX RATE DISTRIBUTION (1)

	2019/20	2020/21	2021/22	2022/23	2023/24
Maintenance & Operations ⁽²⁾ Debt Service	\$1.0684 \$0.1950	\$1.0547 \$0.1950	\$1.0004 \$0.1950	\$0.9429 \$0.1950	\$0.7575 \$0.1950
Total Tax Rate	\$1.2634	\$1.2497	\$1.1954	\$1.1379	\$0.9525

VALUATION AND FUNDED DEBT HISTORY

Fiscal Year	Net Taxable Valuation	Bond Debt Outstanding (1)	Ratio Debt to A.V. (2)
2006/07	\$ 354,284,060	\$ 16,090,000	4.54%
2007/08	381,301,415	15,409,999	4.04%
2008/09	435,775,074	14,914,999	3.42%
2009/10	484,698,261	14,482,758	2.99%
2010/11	513,484,300	13,852,367	2.70%
2011/12	542,081,947	13,457,438	2.48%
2012/13	580,914,634	13,056,381	2.25%
2013/14	617,296,043	12,650,252	2.05%
2014/15	655,655,284	12,226,919	1.86%
2015/16	682,728,509	11,795,000	1.73%
2016/17	730,434,951	9,300,000	1.27%
2017/18	775,778,624	8,170,000	1.05%
2018/19	856,271,046	8,685,000	1.01%
2019/20	931,550,935	6,755,000	0.73%
2020/21	988,671,635	5,300,000	0.54%
2021/22	1,055,355,616	3,800,000	0.36%
2022/23	1,338,624,118	2,245,000	0.17%
2023/24	1,446,633,338	650,000	0.04%
2024/25	1,590,121,905 ⁽³⁾	84,235,000 (4)	5.30%

ESTIMATED OVERLAPPING DEBT STATEMENT

Taxing Body		Amount	Percent Overlapping	Amount Overlapping		
Cooke County	\$	-	2.30%	\$	-	
Gainesville Hospital District		34,215,000	2.75%		940,913	
Grayson County		27,810,000	7.37%		2,049,597	
Grayson County JCD - Grayson College		12,775,000	7.37%		941,518	
North Central Texas CCD		11,485,000	1.92%		220,512	
Whitesboro, City of		-	99.73%			
Total Overlapping Debt ⁽¹⁾				\$	4,152,539	
Whitesboro Independent School District (2)				_	83,768,458	
Total Direct & Overlapping Debt (2)				\$	87,920,997	
Ratio of Net Direct & Overlapping Debt to Net Taxa Per Capita Direct & Overlapping Debt	able Va	luation	5.53% \$7,400			

⁽¹⁾ Equals gross debt less self-supporting debt.(2) Includes the Bonds.

Source: Municipal Advisory Council of Texas. The District has not independently verified the accuracy or completeness of such information (except for the amounts relating to the District), and no person should rely upon such information as being accurate or complete.

⁽¹⁾ On October 6, 2007 the District successfully held a tax ratification election at which voters approved a maintenance and operations tax rate of \$1.17.

(2) The decline in the District's Maintenance & Operations Tax from the 2019/20 fiscal year to the 2023/24 fiscal year is a function of House Bill 3 adopted by the Texas Legislature in June 2019.

⁽¹⁾ At Fiscal Year End.
(2) See "CURRENT PUBLIC SCHOOL FINANCE SYSTEM" in this Official Statement, "DEBT SERVICE REQUIREMENTS" and "NOTES PAYABLE" in this Appendix and see the "Audited Financial Report Fiscal Year Ended August 31, 2023" in Appendix D for more information.
(3) Source: Certified Values from the Grayson Central and Cooke County Appraisal Districts as of July 2024.
(4) Includes the Bonds.

2024/25 Top Ten Taxpayers (1)

				% of Net	
Name of Taxpayer	Type of Business	Ta	Taxable Value		
Double Diamond Inc.	Gated Community	\$	15,647,016	0.98%	
Silver Creek Oil & Gas LLC	Oil & Gas		14,867,846	0.94%	
USTrails Inc.	Recreational		14,097,575	0.89%	
Grayson-Collin Elec. Coop.	Electric Utility		10,234,710	0.64%	
Johnson Whitesboro Ford Inc.	Car Dealership		9,597,023	0.60%	
EE Ranches Inc.	Agricultural		8,065,331	0.51%	
Johnson-Grayson Automotive Inc.	Automotive		7,909,884	0.50%	
MLJ Real Estate LP	Real Estate		6,633,127	0.42%	
Bonnie Plants Inc.	Agricultural		6,468,380	0.41%	
Union Pacific Railroad Co.	Railroad		6,332,612	0.40%	
		\$	99,853,504	6.28%	

2023/24 Top Ten Taxpayers (2)

% of Net

Name of Taxpayer	Type of Business	Ta	axable Value	Valuation
Silver Creek Oil & Gas LLC	Oil & Gas	\$	19,713,828	1.36%
Double Diamond Inc.	Gated Community		12,090,709	0.84%
Johnson Whitesboro Ford Inc.	Car Dealership		8,614,324	0.60%
Grayson-Collin Elec. Coop.	Electric Utility		8,407,500	0.58%
Johnson-Grayson Automotive Inc.	Automotive		7,777,851	0.54%
EE Ranches Inc.	Agricultural		7,550,651	0.52%
MLJ Real Estate LP	Real Estate		6,656,862	0.46%
Bonnie Plants Inc.	Agricultural		6,568,380	0.45%
Union Pacific Railroad Co.	Railroad		6,139,739	0.42%
USTrails Inc.	Recreational		5,250,000	0.36%
		\$	88,769,844	6.14%

2022/23 Top Ten Taxpayers (2)

				% of Net
Name of Taxpayer	Type of Business	T	axable Value	Valuation
Silver Creek Oil & Gas LLC	Oil & Gas	\$	15,158,390	1.13%
Double Diamond Inc.	Gated Community		10,541,659	0.79%
Johnson Whitesboro Ford Inc.	Car Dealership		9,873,226	0.74%
EE Ranches Inc.	Agricultural		8,610,614	0.64%
Johnson-Grayson Automotive Inc.	Automotive		7,909,545	0.59%
Grayson-Collin Elec. Coop.	Electric Utility		7,557,440	0.56%
Bonnie Plants Inc.	Agricultural		6,320,060	0.47%
Union Pacific Railroad Co.	Railroad		5,521,956	0.41%
Whitesboro Solar LLC	Solar Energy Plant		5,509,041	0.41%
Whitesboro Solar II LLC	Solar Energy Plant		5,507,710	0.41%
		\$	82,509,641	6.16%

Source: Grayson Central and Cooke County Appraisal Districts.
 Source: Comptroller of Public Accounts - Property Tax Division.

			% of			% of			% of
Category		2024/25 (1)	<u>Total</u>		2023/24 (2)	<u>Total</u>		2022/23 (2)	Total
Real, Residential, Single-Family	\$	959,042,377	28.92%	\$	987,613,744	30.85%	\$	847,522,748	35.49%
Real, Residential, Multi-Family		18,536,535	0.56%		17,947,261	0.56%		16,226,325	0.68%
Real, Vacant Lots/Tracts		119,307,647	3.60%		123,686,040	3.86%		91,972,330	3.85%
Real, Qualified Land & Improvements		1,290,416,753	38.91%		1,312,975,770	41.02%		793,509,586	33.23%
Real, Non-Qualified Land & Improvements		540,233,760	16.29%		416,528,186	13.01%		336,767,452	14.10%
Real, Commercial & Industrial		190,931,348	5.76%		147,113,531	4.60%		121,335,249	5.08%
Oil & Gas		47,521,122	1.43%		51,721,605	1.62%		41,510,695	1.74%
Utilities		42,220,650	1.27%		38,357,464	1.20%		34,983,161	1.46%
Tangible Personal, Commercial		44,022,411	1.33%		42,617,792	1.33%		38,594,436	1.62%
Tangible Personal, Industrial		15,273,218	0.46%		17,748,948	0.55%		18,190,629	0.76%
Tangible Personal, Mobile Homes & Other		19,122,033	0.58%		20,430,340	0.64%		20,111,044	0.84%
Tangible Personal, Residential Inventory		11,591,444	0.35%		7,642,264	0.24%		9,176,852	0.38%
Tangible Personal, Special Inventory	_	18,226,103	0.55%		16,748,961	0.52%		18,376,980	0.77%
Total Appraised Value	\$	3,316,445,401	100.00%	\$	3,201,131,906	100.00%	\$	2,388,277,487	100.00%
Less:									
Homestead Cap Adjustment	\$	149,460,677		\$	188,886,979		\$	156,675,602	
Non-Homestead (23.231) Cap Adjustment		26,900,153			-			-	
Productivity Loss		1,228,035,415	(3)		1,259,546,596	(3)		744,317,114	(4)
Exemptions	_	321,927,251	(3)		306,064,993	(3)	_	148,660,653	(4)
Total Exemptions/Deductions (6)	\$	1,726,323,496		\$	1,754,498,568		\$	1,049,653,369	
Net Taxable Assessed Valuation	\$	1,590,121,905		\$	1,446,633,338		\$	1,338,624,118	
Category		<u>2021/22</u> ⁽²⁾	% of <u>Total</u>		<u>2020/21</u> ⁽²⁾	% of <u>Total</u>		2019/20 ⁽²⁾	% of <u>Total</u>
	4		<u>Total</u>	¢		<u>Total</u>	¢		<u>Total</u>
Real, Residential, Single-Family	\$	592,523,782	<u>Total</u> 34.80%	\$	539,692,092	<u>Total</u> 34.34%	\$	479,991,041	<u>Total</u> 33.34%
Real, Residential, Single-Family Real, Residential, Multi-Family	\$	592,523,782 12,730,854	Total 34.80% 0.75%	\$	539,692,092 8,270,945	Total 34.34% 0.53%	\$	479,991,041 7,357,992	Total 33.34% 0.51%
Real, Residential, Single-Family Real, Residential, Multi-Family Real, Vacant Lots/Tracts	\$	592,523,782 12,730,854 55,766,797	Total 34.80% 0.75% 3.28%	\$	539,692,092 8,270,945 68,386,630	Total 34.34% 0.53% 4.35%	\$	479,991,041 7,357,992 67,519,940	Total 33.34% 0.51% 4.69%
Real, Residential, Single-Family Real, Residential, Multi-Family Real, Vacant Lots/Tracts Real, Qualified Land & Improvements	\$	592,523,782 12,730,854 55,766,797 553,652,750	Total 34.80% 0.75% 3.28% 32.52%	\$	539,692,092 8,270,945 68,386,630 487,362,885	Total 34.34% 0.53% 4.35% 31.01%	\$	479,991,041 7,357,992 67,519,940 427,609,880	Total 33.34% 0.51% 4.69% 29.70%
Real, Residential, Single-Family Real, Residential, Multi-Family Real, Vacant Lots/Tracts Real, Qualified Land & Improvements Real, Non-Qualified Land & Improvements	\$	592,523,782 12,730,854 55,766,797 553,652,750 245,487,831	Total 34.80% 0.75% 3.28% 32.52% 14.42%	\$	539,692,092 8,270,945 68,386,630 487,362,885 218,926,683	Total 34.34% 0.53% 4.35% 31.01% 13.93%	\$	479,991,041 7,357,992 67,519,940 427,609,880 208,837,937	Total 33.34% 0.51% 4.69% 29.70% 14.51%
Real, Residential, Single-Family Real, Residential, Multi-Family Real, Vacant Lots/Tracts Real, Qualified Land & Improvements Real, Non-Qualified Land & Improvements Real, Commercial & Industrial	\$	592,523,782 12,730,854 55,766,797 553,652,750 245,487,831 97,341,928	Total 34.80% 0.75% 3.28% 32.52% 14.42% 5.72%	\$	539,692,092 8,270,945 68,386,630 487,362,885 218,926,683 93,077,461	Total 34.34% 0.53% 4.35% 31.01% 13.93% 5.92%	\$	479,991,041 7,357,992 67,519,940 427,609,880 208,837,937 85,330,020	Total 33.34% 0.51% 4.69% 29.70% 14.51% 5.93%
Real, Residential, Single-Family Real, Residential, Multi-Family Real, Vacant Lots/Tracts Real, Qualified Land & Improvements Real, Non-Qualified Land & Improvements	\$	592,523,782 12,730,854 55,766,797 553,652,750 245,487,831 97,341,928 19,646,163	Total 34.80% 0.75% 3.28% 32.52% 14.42% 5.72% 1.15%	\$	539,692,092 8,270,945 68,386,630 487,362,885 218,926,683 93,077,461 30,904,537	Total 34.34% 0.53% 4.35% 31.01% 13.93% 5.92% 1.97%	\$	479,991,041 7,357,992 67,519,940 427,609,880 208,837,937 85,330,020 44,081,134	Total 33.34% 0.51% 4.69% 29.70% 14.51% 5.93% 3.06%
Real, Residential, Single-Family Real, Residential, Multi-Family Real, Vacant Lots/Tracts Real, Qualified Land & Improvements Real, Non-Qualified Land & Improvements Real, Commercial & Industrial Oil & Gas	\$	592,523,782 12,730,854 55,766,797 553,652,750 245,487,831 97,341,928	Total 34.80% 0.75% 3.28% 32.52% 14.42% 5.72%	\$	539,692,092 8,270,945 68,386,630 487,362,885 218,926,683 93,077,461	Total 34.34% 0.53% 4.35% 31.01% 13.93% 5.92%	\$	479,991,041 7,357,992 67,519,940 427,609,880 208,837,937 85,330,020	Total 33.34% 0.51% 4.69% 29.70% 14.51% 5.93%
Real, Residential, Single-Family Real, Residential, Multi-Family Real, Vacant Lots/Tracts Real, Qualified Land & Improvements Real, Non-Qualified Land & Improvements Real, Commercial & Industrial Oil & Gas Utilities	\$	592,523,782 12,730,854 55,766,797 553,652,750 245,487,831 97,341,928 19,646,163 31,896,879	Total 34.80% 0.75% 3.28% 32.52% 14.42% 5.72% 1.15% 1.87%	\$	539,692,092 8,270,945 68,386,630 487,362,885 218,926,683 93,077,461 30,904,537 31,396,595	Total 34.34% 0.53% 4.35% 31.01% 13.93% 5.92% 1.97% 2.00%	\$	479,991,041 7,357,992 67,519,940 427,609,880 208,837,937 85,330,020 44,081,134 29,045,135	33.34% 0.51% 4.69% 29.70% 14.51% 5.93% 3.06% 2.02%
Real, Residential, Single-Family Real, Residential, Multi-Family Real, Vacant Lots/Tracts Real, Qualified Land & Improvements Real, Non-Qualified Land & Improvements Real, Commercial & Industrial Oil & Gas Utilities Tangible Personal, Commercial	\$	592,523,782 12,730,854 55,766,797 553,652,750 245,487,831 97,341,928 19,646,163 31,896,879 38,373,010	Total 34.80% 0.75% 3.28% 32.52% 14.42% 5.72% 1.15% 1.87% 2.25%	\$	539,692,092 8,270,945 68,386,630 487,362,885 218,926,683 93,077,461 30,904,537 31,396,595 37,073,935	Total 34.34% 0.53% 4.35% 31.01% 13.93% 5.92% 1.97% 2.00% 2.36%	\$	479,991,041 7,357,992 67,519,940 427,609,880 208,837,937 85,330,020 44,081,134 29,045,135 28,021,445	Total 33.34% 0.51% 4.69% 29.70% 14.51% 5.93% 3.06% 2.02% 1.95%
Real, Residential, Single-Family Real, Residential, Multi-Family Real, Vacant Lots/Tracts Real, Qualified Land & Improvements Real, Non-Qualified Land & Improvements Real, Commercial & Industrial Oil & Gas Utilities Tangible Personal, Commercial Tangible Personal, Industrial	\$	592,523,782 12,730,854 55,766,797 553,652,750 245,487,831 97,341,928 19,646,163 31,896,879 38,373,010 19,292,259	Total 34.80% 0.75% 3.28% 32.52% 14.42% 5.72% 1.15% 1.87% 2.25% 1.13%	\$	539,692,092 8,270,945 68,386,630 487,362,885 218,926,683 93,077,461 30,904,537 31,396,595 37,073,935 17,658,284	Total 34.34% 0.53% 4.35% 31.01% 13.93% 5.92% 1.97% 2.00% 2.36% 1.12%	\$	479,991,041 7,357,992 67,519,940 427,609,880 208,837,937 85,330,020 44,081,134 29,045,135 28,021,445 19,282,155	Total 33.34% 0.51% 4.69% 29.70% 14.51% 5.93% 3.06% 2.02% 1.95% 1.34%
Real, Residential, Single-Family Real, Residential, Multi-Family Real, Vacant Lots/Tracts Real, Qualified Land & Improvements Real, Non-Qualified Land & Improvements Real, Commercial & Industrial Oil & Gas Utilities Tangible Personal, Commercial Tangible Personal, Industrial Tangible Personal, Mobile Homes & Other	\$	592,523,782 12,730,854 55,766,797 553,652,750 245,487,831 97,341,928 19,646,163 31,896,879 38,373,010 19,292,259 11,669,717	Total 34.80% 0.75% 3.28% 32.52% 14.42% 5.72% 1.15% 1.87% 2.25% 1.13% 0.69%	\$	539,692,092 8,270,945 68,386,630 487,362,885 218,926,683 93,077,461 30,904,537 31,396,595 37,073,935 17,658,284 10,472,551	Total 34.34% 0.53% 4.35% 31.01% 13.93% 5.92% 1.97% 2.00% 2.36% 1.12% 0.67%	\$	479,991,041 7,357,992 67,519,940 427,609,880 208,837,937 85,330,020 44,081,134 29,045,135 28,021,445 19,282,155 12,186,694	Total 33.34% 0.51% 4.69% 29.70% 14.51% 5.93% 3.06% 2.02% 1.95% 1.34% 0.85%
Real, Residential, Single-Family Real, Residential, Multi-Family Real, Vacant Lots/Tracts Real, Qualified Land & Improvements Real, Non-Qualified Land & Improvements Real, Commercial & Industrial Oil & Gas Utilities Tangible Personal, Commercial Tangible Personal, Industrial Tangible Personal, Mobile Homes & Other Tangible Personal, Residential Inventory	\$	592,523,782 12,730,854 55,766,797 553,652,750 245,487,831 97,341,928 19,646,163 31,896,879 38,373,010 19,292,259 11,669,717 6,333,205	Total 34.80% 0.75% 3.28% 32.52% 14.42% 5.72% 1.15% 1.87% 2.25% 1.13% 0.69% 0.37%	\$	539,692,092 8,270,945 68,386,630 487,362,885 218,926,683 93,077,461 30,904,537 31,396,595 37,073,935 17,658,284 10,472,551 6,296,514	Total 34.34% 0.53% 4.35% 31.01% 13.93% 5.92% 1.97% 2.00% 2.36% 1.12% 0.67% 0.40%	\$	479,991,041 7,357,992 67,519,940 427,609,880 208,837,937 85,330,020 44,081,134 29,045,135 28,021,445 19,282,155 12,186,694 13,279,893	Total 33.34% 0.51% 4.69% 29.70% 14.51% 5.93% 3.06% 2.02% 1.95% 1.34% 0.85% 0.92%
Real, Residential, Single-Family Real, Residential, Multi-Family Real, Vacant Lots/Tracts Real, Qualified Land & Improvements Real, Non-Qualified Land & Improvements Real, Commercial & Industrial Oil & Gas Utilities Tangible Personal, Commercial Tangible Personal, Industrial Tangible Personal, Mobile Homes & Other Tangible Personal, Residential Inventory Tangible Personal, Special Inventory		592,523,782 12,730,854 55,766,797 553,652,750 245,487,831 97,341,928 19,646,163 31,896,879 38,373,010 19,292,259 11,669,717 6,333,205 17,924,554	Total 34.80% 0.75% 3.28% 32.52% 14.42% 5.72% 1.15% 1.87% 2.25% 1.13% 0.69% 0.37% 1.05%	_	539,692,092 8,270,945 68,386,630 487,362,885 218,926,683 93,077,461 30,904,537 31,396,595 37,073,935 17,658,284 10,472,551 6,296,514 21,934,728	Total 34.34% 0.53% 4.35% 31.01% 13.93% 5.92% 1.97% 2.00% 2.36% 1.12% 0.67% 0.40% 1.40%		479,991,041 7,357,992 67,519,940 427,609,880 208,837,937 85,330,020 44,081,134 29,045,135 28,021,445 19,282,155 12,186,694 13,279,893 17,203,214	Total 33.34% 0.51% 4.69% 29.70% 14.51% 5.93% 3.06% 2.02% 1.95% 1.34% 0.85% 0.92% 1.119%
Real, Residential, Single-Family Real, Residential, Multi-Family Real, Vacant Lots/Tracts Real, Qualified Land & Improvements Real, Non-Qualified Land & Improvements Real, Commercial & Industrial Oil & Gas Utilities Tangible Personal, Commercial Tangible Personal, Industrial Tangible Personal, Mobile Homes & Other Tangible Personal, Residential Inventory Tangible Personal, Special Inventory Total Appraised Value		592,523,782 12,730,854 55,766,797 553,652,750 245,487,831 97,341,928 19,646,163 31,896,879 38,373,010 19,292,259 11,669,717 6,333,205 17,924,554	Total 34.80% 0.75% 3.28% 32.52% 14.42% 5.72% 1.15% 1.87% 2.25% 1.13% 0.69% 0.37% 1.05%	_	539,692,092 8,270,945 68,386,630 487,362,885 218,926,683 93,077,461 30,904,537 31,396,595 37,073,935 17,658,284 10,472,551 6,296,514 21,934,728	Total 34.34% 0.53% 4.35% 31.01% 13.93% 5.92% 1.97% 2.00% 2.36% 1.12% 0.67% 0.40% 1.40%		479,991,041 7,357,992 67,519,940 427,609,880 208,837,937 85,330,020 44,081,134 29,045,135 28,021,445 19,282,155 12,186,694 13,279,893 17,203,214	Total 33.34% 0.51% 4.69% 29.70% 14.51% 5.93% 3.06% 2.02% 1.95% 1.34% 0.85% 0.92% 1.119%
Real, Residential, Single-Family Real, Residential, Multi-Family Real, Vacant Lots/Tracts Real, Qualified Land & Improvements Real, Non-Qualified Land & Improvements Real, Commercial & Industrial Oil & Gas Utilities Tangible Personal, Commercial Tangible Personal, Industrial Tangible Personal, Mobile Homes & Other Tangible Personal, Residential Inventory Tangible Personal, Special Inventory Total Appraised Value Less:	\$	592,523,782 12,730,854 55,766,797 553,652,750 245,487,831 97,341,928 19,646,163 31,896,879 38,373,010 19,292,259 11,669,717 6,333,205 17,924,554	Total 34.80% 0.75% 3.28% 32.52% 14.42% 5.72% 1.15% 1.87% 2.25% 1.13% 0.69% 0.37% 1.05%	\$	539,692,092 8,270,945 68,386,630 487,362,885 218,926,683 93,077,461 30,904,537 31,396,595 37,073,935 17,658,284 10,472,551 6,296,514 21,934,728	Total 34.34% 0.53% 4.35% 31.01% 13.93% 5.92% 1.97% 2.00% 2.36% 1.12% 0.67% 0.40% 1.40%	\$	479,991,041 7,357,992 67,519,940 427,609,880 208,837,937 85,330,020 44,081,134 29,045,135 28,021,445 19,282,155 12,186,694 13,279,893 17,203,214	Total 33.34% 0.51% 4.69% 29.70% 14.51% 5.93% 3.06% 2.02% 1.95% 1.34% 0.85% 0.92% 1.119%
Real, Residential, Single-Family Real, Residential, Multi-Family Real, Vacant Lots/Tracts Real, Qualified Land & Improvements Real, Non-Qualified Land & Improvements Real, Commercial & Industrial Oil & Gas Utilities Tangible Personal, Commercial Tangible Personal, Industrial Tangible Personal, Mobile Homes & Other Tangible Personal, Residential Inventory Tangible Personal, Special Inventory Total Appraised Value Less: Homestead Cap Adjustment	\$	592,523,782 12,730,854 55,766,797 553,652,750 245,487,831 97,341,928 19,646,163 31,896,879 38,373,010 19,292,259 11,669,717 6,333,205 17,924,554	Total 34.80% 0.75% 3.28% 32.52% 14.42% 5.72% 1.15% 1.87% 2.25% 1.13% 0.69% 0.37% 1.05%	\$	539,692,092 8,270,945 68,386,630 487,362,885 218,926,683 93,077,461 30,904,537 31,396,595 37,073,935 17,658,284 10,472,551 6,296,514 21,934,728	Total 34.34% 0.53% 4.35% 31.01% 13.93% 5.92% 1.97% 2.00% 2.36% 1.12% 0.67% 0.40% 1.40%	\$	479,991,041 7,357,992 67,519,940 427,609,880 208,837,937 85,330,020 44,081,134 29,045,135 28,021,445 19,282,155 12,186,694 13,279,893 17,203,214	Total 33.34% 0.51% 4.69% 29.70% 14.51% 5.93% 3.06% 2.02% 1.95% 1.34% 0.85% 0.92% 1.19%
Real, Residential, Single-Family Real, Residential, Multi-Family Real, Vacant Lots/Tracts Real, Qualified Land & Improvements Real, Non-Qualified Land & Improvements Real, Commercial & Industrial Oil & Gas Utilities Tangible Personal, Commercial Tangible Personal, Industrial Tangible Personal, Mobile Homes & Other Tangible Personal, Residential Inventory Tangible Personal, Special Inventory Total Appraised Value Less: Homestead Cap Adjustment Non-Homestead (23.231) Cap Adjustment	\$	592,523,782 12,730,854 55,766,797 553,652,750 245,487,831 97,341,928 19,646,163 31,896,879 38,373,010 19,292,259 11,669,717 6,333,205 17,924,554	Total 34.80% 0.75% 3.28% 32.52% 14.42% 5.72% 1.15% 1.87% 2.25% 1.13% 0.69% 0.37% 1.05%	\$	539,692,092 8,270,945 68,386,630 487,362,885 218,926,683 93,077,461 30,904,537 31,396,595 37,073,935 17,658,284 10,472,551 6,296,514 21,934,728 1,571,453,840	Total 34.34% 0.53% 4.35% 31.01% 13.93% 5.92% 1.97% 2.00% 2.36% 1.12% 0.67% 0.40% 1.40%	\$	479,991,041 7,357,992 67,519,940 427,609,880 208,837,937 85,330,020 44,081,134 29,045,135 28,021,445 19,282,155 12,186,694 13,279,893 17,203,214 1,439,746,480	Total 33.34% 0.51% 4.69% 29.70% 14.51% 5.93% 3.06% 2.02% 1.95% 1.34% 0.85% 0.92% 1.119%
Real, Residential, Single-Family Real, Residential, Multi-Family Real, Vacant Lots/Tracts Real, Qualified Land & Improvements Real, Non-Qualified Land & Improvements Real, Commercial & Industrial Oil & Gas Utilities Tangible Personal, Commercial Tangible Personal, Industrial Tangible Personal, Mobile Homes & Other Tangible Personal, Residential Inventory Tangible Personal, Special Inventory Total Appraised Value Less: Homestead Cap Adjustment Non-Homestead (23.231) Cap Adjustment Productivity Loss	\$	592,523,782 12,730,854 55,766,797 553,652,750 245,487,831 97,341,928 19,646,163 31,896,879 38,373,010 19,292,259 11,669,717 6,333,205 17,924,554 1,702,639,729	Total 34.80% 0.75% 3.28% 32.52% 14.42% 5.72% 1.15% 1.87% 2.25% 1.13% 0.69% 0.37% 1.05%	\$	539,692,092 8,270,945 68,386,630 487,362,885 218,926,683 93,077,461 30,904,537 31,396,595 37,073,935 17,658,284 10,472,551 6,296,514 21,934,728 1,571,453,840 38,979,388	Total 34.34% 0.53% 4.35% 31.01% 13.93% 5.92% 1.97% 2.00% 2.36% 1.12% 0.67% 0.40% 1.40%	\$	479,991,041 7,357,992 67,519,940 427,609,880 208,837,937 85,330,020 44,081,134 29,045,135 28,021,445 19,282,155 12,186,694 13,279,893 17,203,214 1,439,746,480 26,545,095	Total 33.34% 0.51% 4.69% 29.70% 14.51% 5.93% 3.06% 2.02% 1.95% 1.34% 0.85% 0.92% 1.19%

⁽¹⁾ Source: Certified Values from the Grayson Central and Cooke County Appraisal Districts as of July 2024.
(2) Source: Comptroller of Public Accounts - Property Tax Division.
(3) The passage of a Texas constitutional amendment on November 7, 2023 increased the homestead exemption from \$40,000 to \$100,000.
(4) The passage of a Texas constitutional amendment on May 7, 2022 increased the homestead exemption from \$25,000 to \$40,000.
(5) The passage of a Texas constitutional amendment on November 3, 2015 increased the homestead exemption from \$15,000 to \$25,000.
(6) Excludes values on which property taxes are frozen for persons 65 years of age or older and disabled taxpayers.

PRINCIPAL REPAYMENT SCHEDULE

		Plus:		Bonds	Percent of
Fiscal Year	Outstanding	The		Unpaid	Principal
Ending 8/31	 Bonds	 Bonds	 Total	 At Year End	Retired
2024	\$ 1,595,000.00	\$ -	\$ 1,595,000.00	\$ 85,690,000.00	1.83%
2025	650,000.00	805,000.00	1,455,000.00	84,235,000.00	3.49%
2026	-	1,355,000.00	1,355,000.00	82,880,000.00	5.05%
2027	-	1,425,000.00	1,425,000.00	81,455,000.00	6.68%
2028	-	1,495,000.00	1,495,000.00	79,960,000.00	8.39%
2029	-	1,570,000.00	1,570,000.00	78,390,000.00	10.19%
2030	-	1,655,000.00	1,655,000.00	76,735,000.00	12.09%
2031	-	1,740,000.00	1,740,000.00	74,995,000.00	14.08%
2032	-	1,825,000.00	1,825,000.00	73,170,000.00	16.17%
2033	-	1,920,000.00	1,920,000.00	71,250,000.00	18.37%
2034	-	2,020,000.00	2,020,000.00	69,230,000.00	20.69%
2035	-	2,125,000.00	2,125,000.00	67,105,000.00	23.12%
2036	-	2,230,000.00	2,230,000.00	64,875,000.00	25.67%
2037	-	2,345,000.00	2,345,000.00	62,530,000.00	28.36%
2038	-	2,465,000.00	2,465,000.00	60,065,000.00	31.19%
2039	-	2,595,000.00	2,595,000.00	57,470,000.00	34.16%
2040	-	2,725,000.00	2,725,000.00	54,745,000.00	37.28%
2041	-	2,865,000.00	2,865,000.00	51,880,000.00	40.56%
2042	-	3,010,000.00	3,010,000.00	48,870,000.00	44.01%
2043	-	3,165,000.00	3,165,000.00	45,705,000.00	47.64%
2044	-	3,330,000.00	3,330,000.00	42,375,000.00	51.45%
2045	-	3,485,000.00	3,485,000.00	38,890,000.00	55.44%
2046	-	3,640,000.00	3,640,000.00	35,250,000.00	59.62%
2047	-	3,795,000.00	3,795,000.00	31,455,000.00	63.96%
2048	-	3,960,000.00	3,960,000.00	27,495,000.00	68.50%
2049	-	4,135,000.00	4,135,000.00	23,360,000.00	73.24%
2050	-	4,305,000.00	4,305,000.00	19,055,000.00	78.17%
2051	-	4,480,000.00	4,480,000.00	14,575,000.00	83.30%
2052	-	4,665,000.00	4,665,000.00	9,910,000.00	88.65%
2053	-	4,855,000.00	4,855,000.00	5,055,000.00	94.21%
2054	<u> </u>	5,055,000.00	5,055,000.00	-	100.00%
Total	\$ 2,245,000.00	\$ 35,040,000.00	\$ 87,285,000.00		

NOTES PAYABLE (1)

Fiscal Year							
Ending 8/31	Principal		 Interest		Total		
2024	\$	251,991.00	\$ 22,354.00	\$	274,345.00		
2025		255,855.00	18,490.00		274,345.00		
2026		259,792.00	14,553.00		274,345.00		
2027		263,804.00	10,541.00		274,345.00		
2028		267,893.00	6,452.00		274,345.00		
2029-Maturity		110,883.00	 4,452.00		115,335.00		
Total	\$	1,410,218.00	\$ 76,842.00	\$	1,487,060.00		

⁽¹⁾ Please see the "Audited Financial Report Fiscal Year Ended August 31, 2023" in Appendix D for more information relative to the District's outstanding obligations.

				Plus:					
Fiscal Year	Outstanding			The Bonds (1)				Combined	
Ending 8/31	Debt Service	 Principal Inter		Interest	est Total		_	Total (1) (2)	
2024	\$ 1,656,065.00	\$ -	\$	-	\$	-	\$	1,656,065.00	
2025	666,029.50	805,000.00		3,683,405.28		4,488,405.28		5,154,434.78	
2026	-	1,355,000.00		3,801,662.50		5,156,662.50		5,156,662.50	
2027	-	1,425,000.00		3,732,162.50		5,157,162.50		5,157,162.50	
2028	-	1,495,000.00		3,659,162.50		5,154,162.50		5,154,162.50	
2029	-	1,570,000.00		3,582,537.50		5,152,537.50		5,152,537.50	
2030	-	1,655,000.00		3,501,912.50		5,156,912.50		5,156,912.50	
2031	-	1,740,000.00		3,417,037.50		5,157,037.50		5,157,037.50	
2032	-	1,825,000.00		3,327,912.50		5,152,912.50		5,152,912.50	
2033	-	1,920,000.00		3,234,287.50		5,154,287.50		5,154,287.50	
2034	-	2,020,000.00		3,135,787.50		5,155,787.50		5,155,787.50	
2035	-	2,125,000.00		3,032,162.50		5,157,162.50		5,157,162.50	
2036	-	2,230,000.00		2,923,287.50		5,153,287.50		5,153,287.50	
2037	-	2,345,000.00		2,808,912.50		5,153,912.50		5,153,912.50	
2038	-	2,465,000.00		2,688,662.50		5,153,662.50		5,153,662.50	
2039	-	2,595,000.00		2,562,162.50		5,157,162.50		5,157,162.50	
2040	-	2,725,000.00		2,429,162.50		5,154,162.50		5,154,162.50	
2041	-	2,865,000.00		2,289,412.50		5,154,412.50		5,154,412.50	
2042	-	3,010,000.00		2,142,537.50		5,152,537.50		5,152,537.50	
2043	-	3,165,000.00		1,988,162.50		5,153,162.50		5,153,162.50	
2044	-	3,330,000.00		1,825,787.50		5,155,787.50		5,155,787.50	
2045	-	3,485,000.00		1,668,481.25		5,153,481.25		5,153,481.25	
2046	-	3,640,000.00		1,517,075.00		5,157,075.00		5,157,075.00	
2047	-	3,795,000.00		1,359,081.25		5,154,081.25		5,154,081.25	
2048	-	3,960,000.00		1,194,287.50		5,154,287.50		5,154,287.50	
2049	-	4,135,000.00		1,022,268.75		5,157,268.75		5,157,268.75	
2050	-	4,305,000.00		848,300.00		5,153,300.00		5,153,300.00	
2051	-	4,480,000.00		672,600.00		5,152,600.00		5,152,600.00	
2052	-	4,665,000.00		489,700.00		5,154,700.00		5,154,700.00	
2053	-	4,855,000.00		299,300.00		5,154,300.00		5,154,300.00	
2054	 	5,055,000.00		101,100.00		5,156,100.00		5,156,100.00	
	\$ 2,322,094.50	\$ 85,040,000.00	\$	68,938,311.53	\$	153,978,311.53	\$	156,300,406.03	

⁽¹⁾ Includes accrued interest in the amount of \$172,257.22.

TAX ADEQUACY WITH RESPECT TO THE DISTRICT'S BONDS

Projected Maximum Debt Service Requirement (1)	\$ 5,157,268.75
Projected State Financial Assistance for Hold Harmless of Increased Homestead Exemption in 2023/24 (2)	220,000.00
Projected Net Debt Service Requirement (1) (2)	\$ 4,937,268.75
\$0.31683 Tax Rate @ 98% Collections Produces	\$ 4,937,268.75
2024/25 Net Taxable Assessed Valuation (3)	\$ 1 590 121 905

⁽¹⁾ Includes the Bonds.

AUTHORIZED BUT UNISSUED BONDS

Following the issuance of the Bonds, the District will have \$30,000,000 (\$30,000,000 in Proposition A, \$0 in Proposition B) of authorized but unissued unlimited ad valorem tax bonds from the May 4, 2024 bond election. The District may incur other financial obligations payable from its collection of taxes and other sources of revenue, including maintenance tax notes payable from its collection of maintenance taxes, public property finance contractual obligations, delinquent tax notes, and leases for various purposes payable from State appropriations and surplus maintenance taxes.

⁽¹⁾ includes accrued interest in the amount of \$172,257.22.
(2) Based on it's wealth per student. The District does not expect to receive state financial assistance for the payment of debt service for the fiscal year 2023/24. As of August 31, 2023, the District owed TEA for the 2022/23 EDA settle-up in the amount of \$14,570 (deducted from the 2023/24 revenues). The amount of state financial assistance for debt service, if any, may differ substantially each year depending on a variety of factors, including the amount, if any, appropriated for that purpose by the state legislature and a school district's wealth per student. See "CURRENT PUBLIC SCHOOL FINANCE SYSTEM" in this Official Statement.

⁽²⁾ The amount of state financial assistance for debt service, if any, may differ substantially each year depending on a variety of factors, including the amount, if any, appropriated for that purpose by the state legislature and a school district's wealth per student. See "CURRENT PUBLIC SCHOOL FINANCE SYSTEM" in this Official Statement.

⁽³⁾ Source: Certified Values from the Grayson Central and Cooke County Appraisal Districts as of July 2024.

	Fiscal Year Ended August 31										
		2019		2020		2021		2022		2023	
Beginning Fund Balance	\$	8,583,387	\$	6,402,151	\$	7,459,675	\$	8,424,581	\$	11,121,386	
Revenues:											
Local and Intermediate Sources	\$	10,001,916	\$	9,914,803	\$	10,189,344	\$	10,281,725	\$	12,751,405	
State Sources		6,073,422		6,600,018		6,631,529		7,647,923		6,071,217	
Federal Sources & Other		212,015		174,133		177,437		151,185		177,505	
Total Revenues	\$	16,287,353	\$	16,688,954	\$	16,998,310	\$	18,080,833	\$	19,000,127	
Expenditures:											
Instruction	\$	7,824,595	\$	8,493,342	\$	8,949,362	\$	8,273,252	\$	9,040,463	
Instructional Resources & Media Services		191,629		207,380		206,485		107,381		108,358	
Curriculum & Instructional Staff Development		101,466		120,698		332,719		236,247		214,294	
School Leadership		1,002,943		1,010,431		1,251,390		1,088,404		1,185,642	
Guidance, Counseling & Evaluation Services		303,677		426,149		436,095		416,938		402,034	
Health Services		180,581		211,212		270,149		250,535		301,159	
Student (Pupil) Transportation		537,122		501,589		492,908		600,594		788,848	
Cocurricular/Extracurricular Activities		879,415		895,623		811,373		978,125		1,010,108	
General Administration		503,352		496,864		502,333		531,726		569,605	
Plant Maintenance and Operations		1,850,894		1,852,115		1,553,514		2,108,006		2,250,842	
Security and Monitoring Services		84,560		99,454		91,291		92,827		115,566	
Data Processing Services		145,163		145,715		158,625		132,875		143,074	
Debt Service - Principal on Long Term Debt		198,516		200,905		203,323		242,756		276,108	
Debt Service - Interest on Long Term Debt		24,561		22,171		19,753		21,059		26,164	
Facilities Acquisition and Construction		4,235,643		251,235		-		159,000		4,040,698	
Contracted Instructional Services Between Schools		67,794		-		-		-		-	
Payments to Fiscal Agent/Member Districts of SSA		393,021		491,767		544,951		593,163		743,310	
Other Intergovernmental Charges		193,657		204,780		211,399		215,000		268,900	
Total Expenditures	\$	18,718,589	\$	15,631,430	\$	16,035,670	\$	16,047,888	\$	21,485,173	
Excess (Deficiency) of Revenues											
over Expenditures	\$	(2,431,236)	\$	1,057,524	\$	962,640	\$	2,032,945	\$	(2,485,046)	
Other Resources and (Uses):											
Sale of Real and Personal Property	\$	-	\$	-	\$	-	\$	3,000	\$	-	
Non-Current Loans		-		-		-		360,860		-	
Transfers In		250,000				2,266		300,000			
Total Other Resources (Uses)	\$	250,000	\$	-	\$	2,266	\$	663,860	\$	-	
Excess (Deficiency) of											
Revenues and Other Sources											
over Expenditures and Other Uses	\$	(2,181,236)	\$	1,057,524	\$	964,906	\$	2,696,805	\$	(2,485,046)	
Ending Fund Balance (2)	\$	6,402,151	\$	7,459,675	\$	8,424,581	\$	11,121,386	\$	8,636,340	


⁽¹⁾ See "MANAGEMENT'S DISCUSSION AND ANALYSIS" in Appendix D and "CURRENT PUBLIC SCHOOL FINANCE SYSTEM" in this Official Statement.
(2) For the 2023-24 fiscal year, the District adopted a balanced budget. The District is considering adoption of a deficit budget of up to \$400,000 for the 2024-25 fiscal year.

	Fiscal Year Ended August 31									
		2019		2020		2021		2022		2023
Revenues:										
Program Revenues:										
Charges for Services	\$	776,028	\$	594,925	\$	566,067	\$	601,839	\$	591,794
Operating Grants and Contributions		2,230,108		3,084,799		3,169,989		3,790,058		2,898,594
General Revenues:										
Property Taxes Levied for General Purposes		9,478,808		9,492,389		9,802,742		9,982,979		12,023,984
Property Taxes Levied for Debt Service		1,580,354		1,733,237		1,811,881		1,945,542		2,487,220
State Aid - Formula Grants		5,014,451		5,773,244		5,673,454		6,837,042		5,270,356
Grants and Contributions Not Restricted		29,345		531,855		583,240		533,481		532,998
Investment Earnings		289,316		147,149		49,249		81,040		613,635
Miscellaneous		87,200		136,629		126,620		115,037		213,862
Special Item - Gain (Loss) on Asset Sale								(9,306)		
	\$	19,485,610	\$	21,494,227	\$	21,783,242	\$	23,877,712	\$	24,632,443
Expenses:										
Instruction	\$	9,233,716	\$	11,058,599	\$	10,561,457	\$	9,649,048	\$	10,329,450
Instruction Resources & Media Services		178,301		236,584		213,605		224,794		233,666
Curriculum & Staff Development		117,836		150,240		368,005		227,826		222,255
School Leadership		1,156,023		1,262,813		1,400,607		1,089,707		1,223,781
Guidance, Counseling & Evaluation Services		333,133		522,233		489,023		408,861		409,365
Health Services		188,128		244,371		292,495		240,944		315,360
Student Transportation		606,118		595,185		662,932		630,239		781,569
Food Service		942,018		1,101,217		1,228,278		1,451,736		1,699,022
Cocurricular/Extracurricular Activities		955,208		1,008,071		898,397		1,006,339		1,042,662
General Administration		562,926		592,901		555,261		532,168		584,235
Plant Maintenance & Operations		2,016,921		2,204,229		2,147,999		2,266,742		2,527,169
Security and Monitoring Services		110,291		152,942		128,170		124,146		144,013
Data Processing Services		158,481		174,137		176,269		134,389		150,175
Debt Service - Interest on Long-term Debt		258,258		257,922		140,354		97,122		51,652
Debt Service - Bond Issuance Cost and Fees		56,250		39,828		1,360		1,500		1,500
Contracted Instructional Services Between Schools		67,794		-		-		-		-
Payments to Fiscal Agent/Member Districts of SSA		393,021		491,767		544,951		593,163		743,310
Other Intergovernmental Charges		193,657		204,780		211,399		215,000		268,900
Total Expenditures	\$	17,528,080	\$	20,297,819	\$	20,020,562	\$	18,893,724	\$	20,728,084
Change in Net Assets	\$	1,957,530	\$	1,196,408	\$	1,762,680	\$	4,983,988	\$	3,904,359
Beginning Net Assets	\$	9,659,301	\$	11,616,831	\$	12,813,239	\$	14,575,919	\$	19,559,907
Ending Net Assets	\$	11,616,831	\$	12,813,239	\$	14,575,919	\$	19,559,907	\$	23,464,266

⁽¹⁾ The foregoing information represents government-wide financial information provided in accordance with GASB 34, which the District adopted in the 2002 fiscal year.

APPENDIX B

GENERAL INFORMATION REGARDING THE DISTRICT AND ITS ECONOMY



WHITESBORO INDEPENDENT SCHOOL DISTRICT

General and Economic Information

Whitesboro Independent School District (the "District") is a petroleum producing and agricultural area that includes the City of Whitesboro, located on U.S. Highway 82. Whitesboro ISD is located in Grayson County with a portion extending into Cooke County. Lake Texoma is located 12 miles north of the District. The District's current population is approximately 11,881.

Grayson County (the "County") was created in 1846 from Fannin County. Located in north Texas, Grayson shares Lake Texoma and the Red River as a border with Oklahoma. The county seat is Sherman.

Source: Texas Municipal Advisory Council Report for Whitesboro ISD and Grayson County

Enrollment Statistics

Year Ending 8/31	Enrollment
2015	1,567
2016	1,547
2017	1,617
2018	1,602
2019	1,615
2020	1,619
2021	1,596
2022	1,713
2023	1.738
2024	1,782

District Staff

Teachers		155
Teachers' Aides & Secretaries		38
Auxiliary Personnel		49
Administrators		12
Other		13
	Total	267

Facilities

					Year of
		Current		Year	Addition /
<u>Campus</u>	<u>Grades</u>	Enrollment	<u>Capacity</u>	<u>Built</u>	Renovation
J.W. Dub Hayes Primary School	PK - 2	476	410	1967	2001
Whitesboro Intermediate School	3 - 5	429	426	1973	2019
Whitesboro Middle School	6 - 8	385	453	1995	N/A
Whitesboro High School	9 -12	481	607	2001	N/A

Leading Employers in the County


	Number of
Type of Business	<u>Employees</u>
Beef and Pork Products	1,700
Public Schools	1,137
Hospital	650
Semiconductors	600
Local Government	588
Local Government	525
	Beef and Pork Products Public Schools Hospital Semiconductors Local Government

Source: Sherman Texas Economic Development Corporation (www.sedco.org)

Unemployment Rates


	July	July	July
	2022	2023	2024
Grayson County	3.7%	3.9%	4.1%
State of Texas	4.1%	4.2%	4.4%

Source: Texas Workforce Commission



APPENDIX C

FORM OF LEGAL OPINION OF BOND COUNSEL



NORTON ROSE FULBRIGHT

September 17, 2024

Norton Rose Fulbright US LLP 2200 Ross Avenue, Suite 3600 Dallas, Texas 75201-7932 United States

Tel +1 214 855 8000 Fax +1 214 855 8200 nortonrosefulbright.com

IN REGARD to the authorization and issuance of the "Whitesboro Independent School District Unlimited Tax School Building Bonds, Series 2024," dated September 1, 2024, in the aggregate principal amount of \$85,040,000 (the "Bonds"), we have examined into their issuance by the Whitesboro Independent School District (the "District") solely to express legal opinions as to the validity of the Bonds and the exclusion of the interest on the Bonds from gross income for federal income tax purposes, and for no other purpose. We have not been requested to investigate or verify, and we neither expressly nor by implication render herein any opinion concerning, the financial condition or capabilities of the District, the disclosure of any financial or statistical information or data pertaining to the District and used in the sale of the Bonds, or the sufficiency of the security for or the value or marketability of the Bonds.

THE BONDS are issued in fully registered form only and in denominations of \$5,000 or any integral multiple thereof (within a maturity). The Bonds mature on February 15 in each of the years specified in the order adopted by the Board of Trustees of the District authorizing the issuance of the Bonds (the "Order"), unless redeemed prior to maturity in accordance with the terms stated on the Bonds. The Bonds accrue interest from the date, at the rates, and in the manner and interest is payable on the dates, all as provided in the Order.

IN RENDERING THE OPINIONS herein we have examined and rely upon (i) original or certified copies of the proceedings relating to the issuance of the Bonds, including the Order, and an examination of the initial Bond executed and delivered by the District (which we found to be in due form and properly executed), (ii) certifications of officers of the District relating to the expected use and investment of proceeds of the sale of the Bonds and certain other funds of the District and (iii) other documentation and such matters of law as we deem relevant. In the examination of the proceedings relating to the issuance of the Bonds, we have assumed the authenticity of all documents submitted to us as originals, the conformity to original copies of all documents submitted to us as certified copies, and the accuracy of the statements contained in such documents and certifications.

BASED ON OUR EXAMINATION, we are of the opinion that, under applicable laws of the State of Texas in force and effect on the date hereof:

1. The Bonds have been duly authorized by the District and, when issued in compliance with the provisions of the Order, are valid, legally binding, and enforceable obligations of the District, payable from the proceeds of an ad valorem tax levied, without legal limit as to rate or amount, upon all taxable property within the District, except to the extent that the enforceability thereof may be affected by bankruptcy, insolvency, reorganization, moratorium, or other similar laws affecting creditors' rights or the exercise of judicial discretion in accordance with general principles of equity.

Norton Rose Fulbright US LLP is a limited liability partnership registered under the laws of Texas.

Page 2 of Legal Opinion of Norton Rose Fulbright US LLP

Re: "Whitesboro Independent School District Unlimited Tax School Building Bonds, Series 2024." dated September 1, 2024


2. Pursuant to section 103 of the Internal Revenue Code of 1986, as amended to the date hereof (the "Code"), and existing regulations, published rulings, and court decisions thereunder, and assuming continuing compliance after the date hereof by the District with the provisions of the Order relating to sections 141 through 150 of the Code, interest on the Bonds for federal income tax purposes (a) will be excludable from the gross income, as defined in section 61 of the Code, of the owners thereof, and (b) will not be included in computing the alternative minimum taxable income of owners thereof who are individuals.

WE EXPRESS NO OPINION with respect to any other federal, state, or local tax consequences under present law or any proposed legislation resulting from the receipt or accrual of interest on, or the acquisition or disposition of, the Bonds. Ownership of tax-exempt obligations such as the Bonds may result in collateral federal tax consequences to, among others, financial institutions, life insurance companies, property and casualty insurance companies, certain foreign corporations doing business in the United States, S corporations with subchapter C earnings and profits, corporations subject to the alternative minimum tax on adjusted financial statement income, owners of an interest in a financial asset securitization investment trust, individual recipients of Social Security or Railroad Retirement benefits, individuals otherwise qualifying for the earned income tax credit and taxpayers who may be deemed to have incurred or continued indebtedness to purchase or carry, or who have paid or incurred certain expenses allocable to, tax-exempt obligations.

OUR OPINIONS ARE BASED on existing law, which is subject to change. Such opinions are further based on our knowledge of facts as of the date hereof. We assume no duty to update or supplement our opinions to reflect any facts or circumstances that may thereafter come to our attention or to reflect any changes in any law that may thereafter occur or become effective. Moreover, our opinions are not a guarantee of result and are not binding on the Internal Revenue Service; rather, such opinions represent our legal judgment based upon our review of existing law that we deem relevant to such opinions and in reliance upon the representations and covenants referenced above.

APPENDIX D

AUDITED FINANCIAL REPORT FISCAL YEAR ENDED AUGUST 31, 2023



WHITESBORO INDEPENDENT SCHOOL DISTRICT $ANNUAL\ FINANCIAL\ REPORT$ FOR THE YEAR ENDED AUGUST 31, 2023

WHITESBORO INDEPENDENT SCHOOL DISTRICT ANNUAL FINANCIAL REPORT FOR THE YEAR ENDED AUGUST 31, 2023

TABLE OF CONTENTS

Exhibit		Page
	Certificate of Board	3
	Independent Auditors' Report	4
	Management's Discussion and Analysis	6
	Basic Financial Statements	
	Government Wide Statements:	
A-1	Statement of Net Position	12
B-1	Statement of Activities	13
	Governmental Fund Financial Statements:	
C-1	Balance Sheet	14
C-2	Reconciliation for C-1	15
C-3	Statement of Revenues, Expenditures, and Changes in Fund Balance	16
C-4	Reconciliation for C-3	17
	Proprietary Fund Financial Statements:	
D-1	Statement of Net Position	18
D-2	Statement of Revenues, Expenses, and Changes in Fund Net Position	19
D-3	Statement of Cash Flows	20
	Fiduciary Fund Financial Statements:	
E-1	Statement of Fiduciary Net Position	21
E-2	Statement of Changes in Fiduciary Net Position	22
	Notes to the Financial Statements	23
	Required Supplementary Information	
G-1	Budgetary Comparison Schedule - General Fund	47
G-2	Schedule of the District's Proportionate Share of the Net Pension Liability (TRS)	48
G-3	Schedule of District Contributions to TRS Pension Plan	50
G-4	Schedule of the District's Proportionate Share of the Net OPEB Liability (TRS)	52
G-5	Schedule of District's Contributions to the TRS OPEB Plan	54
	Notes to Required Supplemental Information	56
	Supplementary Information-Combining Statements	
	Nonmajor Governmental Funds:	
H-1	Combining Balance Sheet	58
H-2	Combining Statement of Revenues, Expenditures, and Changes in Fund Balances	62
	Supplementary Information-Required Texas Education Agency Schedules	
J-1	Schedule of Delinquent Taxes Receivable	66
J-2	Budgetary Comparison Schedule - Child Nutrition Fund	68
J-3	Budgetary Comparison Schedule - Debt Service Fund	69
J-4	State Compensatory Education and Bilingual Program Expenditures	70
	Federal Awards Section	
	Report on Internal Control over Financial Reporting and on Compliance and Other	
	Matters Based on an audit of Financial Statements Performed in Accordance with	
	Government Auditing Standards	72
	Report on Compliance for each Major Federal Program and Report on Internal Control over	
	Compliance Required by the Uniform Guidance	74
	Schedule of Findings and Questioned Costs	76
	Schedule of Status of Prior Findings	77
	Corrective Action Plan	78
K-1	Schedule of Expenditures of Federal Awards	79
	Notes to Schedule of Expenditures of Federal Awards	80
L-1	Schools First Questionnaire	81

CERTIFICATE OF BOARD

Whitesboro Independent School District Name of School District	Grayson County	091-909 CoDist. Number
We, the undersigned, certify that the attached annual fin	nancial reports of the abo	ove-named school district were
reviewed and (check one)Xapproved	disapproved for the y	ear ended August 31, 2023 at a
meeting of the Board of Trustees of such school district	on the <u>12th</u> day of	<u>January</u> , 2024.
/s/ Michael Parish	/s/ Jeff Patterson	1
Signature of Board Secretary	Signature of Boa	ard President
If the Board of Trustees disapproved of the auditors' rep (attach list as necessary)	port, the reason(s) for dis	sapproving it is(are):

Morgan, Davis, & Company, P.C.

Post Office Box 8158 Greenville, Texas 75404

Unmodified Opinions on Basic Financial Statements Accompanied by Required Supplementary Information and Supplementary Information including Supplementary Schedule of Expenditures of Federal Awards

Independent Auditor's Report

Whitesboro Independent School District 115 Fourth Street Whitesboro, Texas 76273

Report on the Financial Statements

Opinions

We have audited the financial statements of the governmental activities, each major fund, and the aggregate remaining fund information of Whitesboro Independent School District as of and for the year ended August 31, 2023 and the related notes to the financial statements, which collectively comprise the District's basic financial statements as listed in the table of contents.

In our opinion, the accompanying financial statements referred to above present fairly, in all material respects, the respective financial position of the governmental activities, each major fund, and the aggregate remaining fund information of Whitesboro Independent School District as of August 31, 2023 and the respective changes in financial position and, where applicable, cash flows thereof for the year then ended in accordance with accounting principles generally accepted in the United States of America.

Basis for Opinions

We conducted our audit in accordance with auditing standards generally accepted in the United States of America (GAAS) and the standards applicable to financial audits contained in *Government Auditing Standards* (GAS), issued by the Comptroller General of the United States. Our responsibilities under those standards are further described in the Auditor's Responsibilities for the Audit of the Financial Statements section of our report. We are required to be independent of the District and to meet our other ethical responsibilities, in accordance with the relevant ethical requirements related to our audit. We believe that the audit evidence we have obtained is sufficient and appropriate to provide a basis for our audit opinion.

Responsibilities of Management for the Financial Statements

Management is responsible for the preparation and fair presentation of the financial statements in accordance with accounting principles generally accepted in the United States of America, and for the design, implementation, and maintenance of internal control relevant to the preparation and fair presentation of financial statements that are free from material misstatement, whether due to fraud or error.

In preparing the financial statements, management is required to evaluate whether there are conditions or events, considered to be in the aggregate that raise substantial doubt about the District's ability to continue as a going concern for twelve months beyond the financial statement date, including any currently known information that may raise substantial doubt shortly thereafter.

Auditor's Responsibilities for the Audit of the Financial Statements

Our objectives are to obtain reasonable assurance about whether the financial statements as a whole are free from material misstatement, whether due to fraud or error, and to issue an auditor's report that includes our opinions. Reasonable assurance is a high level of assurance but is not absolute assurance and therefore is not a guarantee that an audit conducted in accordance with GAAS and *Governmental Auditing Standards* will always detect a material misstatement when it exists. The risk of not detecting a material misstatement resulting from fraud is higher than for one resulting from error, as fraud may involve collusion, forgery, intentional omissions, misrepresentations, or the override of internal control. Misstatements are considered material if there is a substantial likelihood that, individually or in the aggregate, they would influence the judgement made by a reasonable user based on the financial statements.

In performing an audit in accordance with GAAS and Governmental Auditing Standards, we

- Exercise professional judgement and maintain professional skepticism throughout the audit.
- Identify and assess the risks of material misstatement of the financial statements, whether due to fraud or error, and design and perform audit procedures responsive to those risks. Such procedures include examining, on a test basis, evidence regarding the amounts and disclosures in the financial statements.

- Obtain an understanding of internal control relevant to the audit in order to design audit procedures that are appropriate
 in the circumstances, but not for the purpose of expressing an opinion on the effectiveness of the District's internal
 control. Accordingly, no such opinion is expressed.
- Evaluate the appropriateness of accounting policies used and the reasonableness of significant accounting estimates made by management, as well as evaluate the overall presentation of the financial statements.
- Conclude whether, in our judgment, there are conditions or events considered in the aggregate, that raise substantial doubt about the District's ability to continue as a going concern for a reasonable period of time.

We are required to communicate with those charged with governance regarding, among other matters, the planned scope and timing of the audit, significant audit findings, and certain internal control-related matters that we identified during the audit.

Required Supplementary Information

Accounting principles generally accepted in the United States of America require that the Management's Discussion and Analysis and the Schedules contained in Exhibits G-1 through G-5 be presented to supplement the basic financial statements. Such information is the responsibility of management and, although not a part of the basic financial statements, is required by the Governmental Accounting Standards Board who considers it to be an essential part of financial reporting for placing the basic financial statements in an appropriate operational, economic, or historical context. We have applied certain limited procedures to the required supplementary information in accordance with auditing standards generally accepted in the United States of America, which consisted of inquiries of management about the methods of preparing the information and comparing the information for consistency with management's responses to our inquiries, the basic financial statements, and other knowledge we obtained during our audit of the basic financial statements. We do not express an opinion or provide any assurance on the information because the limited procedures do not provide us with sufficient evidence to express an opinion or provide any assurance.

Supplementary Information

Our audit was conducted for the purpose of forming opinions on the financial statements that collectively comprise the District's basic financial statements. The Combining Statements for Nonmajor Governmental Funds contained in Exhibits H-1 & H-2, the Texas Education Agency required schedules contained in Exhibits J-1 through J-4 and L-1, and the Schedule of Expenditures of Federal Awards on Exhibit K-1, as required by Title 2 U.S. Code of Federal Regulations Part 200, Uniform Administrative Requirements, Cost Principles, and Audit Requirements for Federal Awards, are presented for purposes of additional analysis and are not a required part of the basic financial statements. Such information is the responsibility of management and was derived from and relates directly to the underlying accounting and other records used to prepare the basic financial statements. The information has been subjected to the auditing procedures applied in the audit of the basic financial statements and certain additional procedures, including comparing and reconciling such information directly to the underlying accounting and other records used to prepare the basic financial statements or to the basic financial statements themselves, and other additional procedures in accordance with auditing standards generally accepted in the United States of America. In our opinion, the Combining Statements for Nonmajor Governmental Funds, the Texas Education Agency required schedules, and Schedule of Expenditures of Federal Awards are fairly stated, in all material respects, in relation to the basic financial statements as a whole.

Other Reporting Required by Government Auditing Standards

In accordance with *Government Auditing Standards*, we have also issued our report dated December 29, 2023 on our consideration of the District's internal control over financial reporting and on our tests of its compliance with certain provisions of laws, regulations, contracts, and grant agreements and other matters. The purpose of that report is to describe the scope of our testing of internal control over financial reporting and compliance and the results of that testing, and not to provide an opinion on the effectiveness of the District's internal control over financial reporting or on compliance. That report is an integral part of an audit performed in accordance with *Government Auditing Standards* in considering the District's internal control over financial reporting and compliance.

/s/ Morgan, Davis & Company, P.C.	
Morgan, Davis, & Company, P.C.	
Greenville, Texas	
December 29, 2023	

WHITESBORO INDEPENDENT SCHOOL DISTRICT MANAGEMENT'S DISCUSSION AND ANALYSIS FOR THE YEAR ENDED AUGUST 31, 2023

In this section of the Annual Financial and Compliance Report, we, the administrators of Whitesboro Independent School District, discuss and analyze the District's financial performance for the fiscal year ended August 31, 2023. Please read it in conjunction with the District's Basic Financial Statements which follow this section.

FINANCIAL HIGHLIGHTS

- The District's total combined net position increased by \$3,904,359 as a result of this year's operations.
- The District's assets exceeded its liabilities at the close of the most recent fiscal year by \$23,464,266, which represents the District's total combined net position.
- · As of August 31, 2023, the District's governmental funds reported a combined fund balance of \$12,088,141 compared to \$13,695,219 for the last fiscal year. The General Fund reported a fund balance of \$8,636,340 this fiscal year compared to \$11,121,386 the last fiscal year.
- The District's total tax rate for the 2022-2023 school year was \$ 1.1379 with \$ 0.9429 for maintenance & operation and \$ 0.1950 for debt service.

USING THIS ANNUAL REPORT

This annual report consists of a series of financial statements. The government-wide financial statements include the Statement of Net Position and the Statement of Activities (on pages 12 and 13). These provide information about the activities of the District as a whole and present a longer-term view of the District's property and debt obligations and other financial matters. They reflect the flow of total economic resources in a manner similar to the financial reports of a business enterprise.

Fund financial statements (starting on page 14) report the District's operations in more detail than the government-wide statements by providing information about the District's most significant funds. For governmental activities, these statements tell how services were financed in the short term as well as what resources remain for future spending. They reflect the flow of current financial resources, and supply the basis for tax levies and the appropriations budget. For proprietary activities, fund financial statements tell how goods or services of the District were sold to departments within the District or to external customers and how the sales revenues covered the expenses of the goods or services. The remaining statements, fiduciary statements, provide financial information about activities for which the District acts solely as a trustee or agent for the benefit of those outside of the district.

The notes to the financial statements (starting on page 23) provide narrative explanations or additional data needed for full disclosure in the government-wide statements or the fund financial statements.

The combining statements for nonmajor funds contain even more information about the District's individual funds. These are not required by T.E.A. The section labeled Required Texas Education Agency Schedules contains data used by monitoring or regulatory agencies for assurance that the District is using funds supplied in compliance with the terms of grants.

Reporting the District as a Whole

The Statement of Net Position and the Statement of Activities

The analysis of the District's overall financial condition and operations begins on page 12. Its primary purpose is to show whether the District is better off or worse off as a result of the year's activities. The Statement of Net Position includes all the District's assets and liabilities at the end of the year while the Statement of Activities includes all the revenues and expenses generated by the District's operations during the year. These apply the accrual basis of accounting which is the basis used by private sector companies.

All of the current year's revenues and expenses are taken into account regardless of when cash is received or paid. The District's revenues are divided into those provided by outside parties who share the costs of some programs, such as tuition received from students from outside the district and grants provided by the U.S. Department of Education to assist children with disabilities of from disadvantaged backgrounds (program revenues), and revenues provided by the taxpayers or by TEA in equalization funding processes (general revenues). All the District's assets are reported whether they serve the current year or future years. Liabilities are considered regardless of whether they must be paid in the current or future years.

These two statements report the District's net position and changes in them. The District's net position (the difference between assets and liabilities) provides one measure of the District's financial health, or financial position. Over time, increases or decreases in the District's net position are one indicator of whether its financial health is improving or deteriorating. To fully assess the overall health of the District, however, you should consider non-financial factors as well, such as changes in the District's average daily attendance or its property tax base and the condition of the District's facilities.

In the Statement of Net Position and the Statement of Activities, the District has one kind of activity:

Governmental activities—All of the District's basic services are reported here, including the instruction, counseling, co-curricular activities, food services, transportation, maintenance, community services, and general administration. Property taxes, tuition, fees, and state and federal grants finance most of these activities.

Reporting the District's Most Significant Funds

Fund Financial Statements

The fund financial statements begin on page 14 and provide detailed information about the most significant funds—not the District as a whole. Laws and contracts require the District to establish some funds, such as grants received under the ESEA Title I Part A from the U.S. Department of Education. The District's administration establishes many other funds to help it control and manage money for particular purposes. The District's two kinds of funds—governmental and proprietary—use different accounting approaches.

- · Governmental funds—Most of the District's basic services are reported in governmental funds. These funds use modified accrual accounting (a method that measures the receipt and disbursement of cash and all other financial assets that can be readily converted to cash) and report balances that are available for future spending. The governmental fund statements provide a detailed short-term view of the District's general operations and the basic services it provides. We describe the differences between governmental activities (reported in the Statement of Net Position and the Statement of Activities) and governmental funds in reconciliation schedules following each of the fund financial statements.
- · Proprietary funds—The District reports the activities for which it charges users (whether outside customers or other units of the District) in proprietary funds using the same accounting methods employed in the Statement of Net Position and the Statement of Activities. The internal service funds (a category of proprietary funds) report activities that provide services for the District's other programs and activities—such as the District's self-insurance programs.

The District as Trustee

Reporting the District's Fiduciary Responsibilities

The District is the trustee, or fiduciary, for money raised by student activities. All of the District's fiduciary activities are reported in separate Statement of Fiduciary Net Position on page 22 and Statement of Changes in Fiduciary Fund Net Position on page 23. We exclude these resources from the District's other financial statements because the District cannot use these assets to finance its operations. The District is only responsible for ensuring that the assets reported in these funds are used for their intended purposes.

GOVERNMENT-WIDE FINANCIAL ANALYSIS

The District is presenting government-wide financial analysis in the form of current year data and prior year data and the changes in these accounts. Our analysis focuses on the net position (Table I) and changes in net position (Table II) of the District's governmental activities.

Net position of the District's governmental activities increased from \$19,559,907 last year to \$23,464,266 at August 31, 2023. Unrestricted net position – the part of net position that can be used to finance day-to-day operations without constraints established by debt covenants, enabling legislation, or other legal requirements – decreased from \$2,523,867 last year to \$547,544 at August 31, 2023.

Changes in net position of the District's governmental activities were a \$4,983,988 increase last year compared to a \$3,904,359 increase at August 31, 2023.

Table I Whitesboro Independent School District NET POSITION

	Governmental Activities 8/31/2023	Governmental Activities 8/31/2022	Net Change
Current and other assets	\$14,163,837	\$15,816,672	(\$1,652,835)
	23,147,173	20,085,259	3,061,914
Capital assets Total assets			
	\$37,311,010	\$35,901,931	\$1,409,079
Deferred Outflows	\$3,317,714	\$2,756,470	\$561,244
Current and other liabilities	\$908,564	\$1,215,058	(\$306,494)
Long-term liabilities	3,827,043	5,735,851	(1,908,808)
Net Pension Liability (District's Share)	4,356,689	1,767,782	2,588,907
Net OPEB Liability (District's Share)	2,867,307	4,824,159	(1,956,852)
Total liabilities	\$11,959,603	\$13,542,850	(\$1,583,247)
Deferred Inflows	\$5,204,855	\$5,555,644	(\$350,789)
Net Position:			
Net Investment in Capital Assets	\$19,474,038	\$14,503,387	\$4,970,651
Restricted	3,442,684	2,532,653	910,031
Unrestricted	547,544	2,523,867	(1,976,323)
Total Net Position	\$23,464,266	\$19,559,907	\$3,904,359

Table II Whitesboro Independent School District CHANGES IN NET POSITION

	Governmental Activities Yr Ended 8/31/2023	Governmental Activities Yr Ended 8/31/2022	Net Change
Revenues:			
Program Revenues:			
Charges for Services	\$591,794	\$601,839	(\$10,045)
Operating grants and contributions	2,898,594	3,790,058	(891,464)
General Revenues:			
Maintenance and operations taxes	12,023,984	9,982,979	2,041,005
Debt service taxes	2,487,220	1,945,542	541,678
State aid - formula grants	5,270,356	6,837,042	(1,566,686)
Grants & Contributions not restricted to specific functions	532,998	533,481	(483)
Investment Earnings	613,635	81,040	532,595
Miscellaneous	213,862	115,037	98,825
Total Revenue	\$24,632,443	\$23,887,018	\$745,425
Expenses:			
Instruction, curriculum and media services	\$10,785,371	\$10,101,668	\$683,703
Instructional and school leadership	1,223,781	1,089,707	134,074
Student support services	1,506,294	1,280,044	226,250
Child nutrition	1,699,022	1,451,736	247,286
Co curricular activities	1,042,662	1,006,339	36,323
General administration	584,235	532,168	52,067
Plant maintenance, security & data processing	2,821,357	2,525,277	296,080
Debt services	53,152	98,622	(45,470)
Payments to fiscal agents	743,310	593,163	150,147
Other intergovernmental charges	268,900	215,000	53,900
Total Expenses	\$20,728,084	\$18,893,724	\$1,834,360
Increase in net position before transfers and special items	\$3,904,359	\$4,993,294	(\$1,088,935)
Transfers	0	0	0
Special Items - Loss on Asset Sale	0	(9,306)	9,306
Net Position at Beginning of Fiscal Year	19,559,907	14,575,919	4,983,988
Net Position at End of Fiscal Year	\$23,464,266	\$19,559,907	\$3,904,359

THE DISTRICT'S FUNDS

As the District completed the year, its governmental funds (as presented in Exhibit C-3 on page 16) reported a combined fund balance of \$12,088,141, compared to \$13,695,219 for the last fiscal year. The District's General Fund reported a fund balance decrease of \$2,485,046, ending the year with \$8,636,340. The District's Special Revenue Funds reported a combined fund balance decrease of \$111,165, ending the year with \$1,376,351. The District's Debt Service Fund reported a fund balance increase of \$989,204, ending the year with \$1,921,542. The District's Capital Projects Fund reported a fund balance decrease of \$71, ending the year with \$153,908.

Over the course of the year, the Board of Trustees revised the District's budget several times. These budget amendments included amendments and supplemental appropriations that were approved shortly after the beginning of the year and reflect the actual beginning balances (versus the amounts we estimated in August 2022) and amendments moving funds from programs that did not need all the resources originally appropriated to them to programs with resource needs.

CAPITAL ASSET AND DEBT ADMINISTRATION

Capital Assets:

During the year ended August 31, 2023, the District invested \$4,561,527 in capital assets, consisting of land purchased, baseball & softball field improvements, various equipment & furnishings, a suburban and a new bus.

Capital asset activity for the year ended August 31, 2023 was as follows:

	Beginning			Ending
	<u>Balance</u>	<u>Additions</u>	Retirements	Balance
Land	\$480,609	\$2,506,270	\$0	\$2,986,879
Buildings & Improvements	38,212,893	1,541,593	0	39,754,486
Equipment	3,936,950	332,228	0	4,269,178
Vehicles	2,121,386	181,436	0	2,302,822
Right-to-use Lease Assets-Equipment	147,223	0	0	147,223
Totals at Historical Cost	44,899,061	4,561,527	0	49,460,588
Less accumulated depreciation for:				_
Buildings & Improvements	(20,613,778)	(1,048,355)	0	(21,662,133)
Equipment	(2,469,024)	(310,472)	0	(2,779,496)
Vehicles	(1,692,594)	(102,380)	0	(1,794,974)
Right-to-use Lease Assets-Equipment	(38,406)	(38,406)	0	(76,812)
Total accumulated depreciation	(24,813,802)	(1,499,613)	0	(26,313,415)
Capital Assets, Net	\$20,085,259	\$3,061,914	\$0	\$23,147,173

Debt:

At year-end August 31, 2023, the District had \$2,344,367 outstanding in bonds compared to \$3,977,067 last year. The District also had \$1,410,218 outstanding in loans compared to \$1,648,547 last year and \$72,458 outstanding in right-to-use lease liability compared to \$110,237 last year. During the current fiscal year, the District had no new borrowings.

ECONOMIC FACTORS AND NEXT YEAR'S BUDGETS AND RATES

The District's elected and appointed officials considered many factors when setting the fiscal-year 2024 budget, and tax rates. Several of those factors were the economy, the District's population growth, and unemployment. These factors were taken into account when adopting the General Fund budget for 2024. Amounts available for appropriation in the General Fund budget are \$5,726,122. The District has added no major new programs or initiatives to the 2024 budget.

CONTACTING THE DISTRICT'S FINANCIAL MANAGEMENT

This financial report is designed to provide our citizens, taxpayers, customers, and investors and creditors with a general overview of the District's finances and to show the District's accountability for the money it receives. If you have questions about this report or need additional financial information, contact the District's business office, at Whitesboro Independent School District, 115 Fourth Street, Whitesboro, Texas.

BASIC FINANCIAL STATEMENTS

WHITESBORO INDEPENDENT SCHOOL DISTRICT STATEMENT OF NET POSITION AUGUST 31, 2023

Data	Primary Government
Control	Governmental
Codes	Activities
ASSEIS	
 1110 Cash and Cash Equivalents 1120 Current Investments 1220 Property Taxes - Delinquent 1230 Allowance for Uncollectible Taxes 1240 Due from Other Governments Capital Assets: 	\$ 5,466,134 5,684,064 932,211 (28,450) 2,109,878
1510 Land 1520 Buildings, Net 1530 Equipment, Net 1540 Vehicles, Net 1550 Right-to-Use Leased Assets, Net	2,986,879 18,092,353 1,489,682 507,848 70,411
1000 Total Assets	37,311,010
 DEFERRED OUTFLOWS OF RESOURCES 1705 Deferred Outflow Related to TRS Pension 1706 Deferred Outflow Related to TRS OPEB 	2,097,869 1,219,845
1700 Total Deferred Outflows of Resources	3,317,714
LIABILITIES 2110 Accounts Payable 2140 Interest Payable 2160 Accrued Wages Payable 2180 Due to Other Governments 2200 Accrued Expenses 2300 Unearned Revenue Noncurrent Liabilities:	75,696 8,536 730,865 14,570 19,891 59,006
Due Within One Year: Loans, Note, Leases, etc. Due in More than One Year:	1,885,990
 Bonds, Notes, Loans, Leases, etc. Net Pension Liability (District's Share) Net OPEB Liability (District's Share) 	1,941,053 4,356,689 2,867,307
2000 Total Liabilities	11,959,603
DEFERRED INFLOWS OF RESOURCES 2605 Deferred Inflow Related to TRS Pension 2606 Deferred Inflow Related to TRS OPEB	507,964 4,696,891
2600 Total Deferred Inflows of Resources	5,204,855
NET PO SITIO N	
3200 Net Investment in Capital Assets and Right-to-Use Lease Assets Restricted:	19,474,038
3820 Restricted for Federal and State Programs 3850 Restricted for Debt Service 3870 Restricted for Campus Activities 3880 Restricted for Scholarships 3900 Unrestricted	960,109 2,066,333 177,863 238,379 547,544
3000 Total Net Position	\$ 23,464,266

Net (Expense)

WHITESBORO INDEPENDENT SCHOOL DISTRICT STATEMENT OF ACTIVITIES FOR THE YEAR ENDED AUGUST 31, 2023

				Program R	evenuec	R	evenue and anges in Net
Data			_			_	Position
Control		1		3	4 Operating	p	6 rimary Gov.
Codes				Charges for	Grants and		overnmental
		Expenses		Services	Contributions	O.	Activities
Primary Government:							_
GOVERNMENTAL ACTIVITIES:							
11 Instruction	9	10,329,450	\$	101,014	\$ 983,744	\$	(9,244,692)
12 Instructional Resources and Media Services		233,666		-	133,182		(100,484)
13 Curriculum and Instructional Staff Develops	nent	222,255		-	4,184		(218,071)
23 School Leadership		1,223,781		-	21,120		(1,202,661)
31 Guidance, Counseling, and Evaluation Service	ees	409,365		-	7,914		(401,451)
33 Health Services		315,360		-	5,431		(309,929)
34 Student (Pupil) Transportation		781,569		-	52,495		(729,074)
35 Food Services		1,699,022		139,446	1,331,113		(228,463)
36 Extracurricular Activities		1,042,662		323,945	10,458		(708,259)
41 General Administration		584,235		13,324	7,233		(563,678)
51 Facilities Maintenance and Operations		2,527,169		14,065	316,696		(2,196,408)
52 Security and Monitoring Services		144,013		-	23,266		(120,747)
53 Data Processing Services		150,175		-	1,758		(148,417)
72 Debt Service - Interest on Long-Term Debt		51,652		-	-		(51,652)
73 Debt Service - Bond Issuance Cost and Fees		1,500		-	-		(1,500)
93 Payments Related to Shared Services Arrang	gements	743,310		-	-		(743,310)
99 Other Intergovernmental Charges	_	268,900			-		(268,900)
[TP] TOTAL PRIMARY GOVERNMENT:	5	20,728,084	\$	591,794	\$ 2,898,594		(17,237,696)
Data Control Codes	General Reve	enues:					
MT	Proper	ty Taxes, Levied	for (General Purpose	S		12,023,984
DT		ty Taxes, Levied					2,487,220
SF	_	- Formula Grant					5,270,356
GC	Grants an	d Contributions	not I	Restricted			532,998
IE		nt Earnings					613,635
MI		neous Local and I	nterr	nediate Revenue			213,862
TR	Total Gene	eral Revenues					21,142,055
CN		Change in N	let P	osition			3,904,359
NB	Net Position	- Beginning					19,559,907
NE	Net Position	- Ending				\$	23,464,266

WHITESBORO INDEPENDENT SCHOOL DISTRICT BALANCE SHEET GOVERNMENTAL FUNDS AUGUST 31, 2023

Data		10 General Fund		50 Debt Service Fund	Nonmajor Governmental Funds	(Total Governmental Funds
Codes		Tund		Tund	Turius		Tulius
1110 1120	ASSETS Cash and Cash Equivalents Investments - Current	\$ 2,931,898 5,171,827	\$	1,588,829 331,395	\$ 943,078 180,842		5,463,805 5,684,064
1220 1230	Property Taxes - Delinquent Allowance for Uncollectible Taxes Due from Other Governments	778,041 (23,745)	ı	154,170 (4,705)			932,211 (28,450)
1240 1260	Due from Other Governments Due from Other Funds	1,615,143		15,888	494,735		2,109,878 15,888
1000	Total Assets	\$ 10,473,164	\$	2,085,577	\$ 1,618,655	\$	14,177,396
2160 2170 2180 2200 2300	LIABILITIES Accrued Wages Payable Due to Other Funds Due to Other Governments Accrued Expenditures Unearned Revenue	\$ 648,756 420,168 - 13,604 48,892	\$	- 14,570 - 10,114	\$ 82,109 - - 6,287	\$	730,865 420,168 14,570 19,891 59,006
2000	Total Liabilities	1,131,420		24,684	88,396		1,244,500
2601 2600	DEFERRED INFLOWS OF RESOURCES Unavailable Revenue - Property Taxes Total Deferred Inflows of Resources	 705,404 705,404	_	139,351 139,351			844,755 844,755
	FUND BALANCES Restricted Fund Balance:	 703,404		137,331			
3450 3470 3480	Federal or State Funds Grant Restriction Capital Acquisition and Contractural Obligation Retirement of Long-Term Debt	- - -		- - 1,921,542	960,109 153,908		960,109 153,908 1,921,542
3490	Other Restricted Fund Balance Committed Fund Balance:	-		-	416,242		416,242
3510 3525 3600	Construction Retirement of Loans or Notes Payable Unassigned Fund Balance	1,500,000 1,410,218 5,726,122		- - -	- - -		1,500,000 1,410,218 5,726,122
3000	Total Fund Balances	8,636,340	_	1,921,542	1,530,259		12,088,141
4000	Total Liabilities, Deferred Inflows & Fund Balances	\$ 10,473,164	\$	2,085,577	\$ 1,618,655	\$	14,177,396

WHITESBORO INDEPENDENT SCHOOL DISTRICT RECONCILIATION OF THE GOVERNMENTAL FUNDS BALANCE SHEET TO THE STATEMENT OF NET POSITION AUGUST 31, 2023

EXHIBIT C-2

Total Fund Balances - Governmental Funds	\$ 12,088,141
1 The District uses internal service funds to charge the costs of certain activities, such as self-insurance, to appropriate functions in other funds. The assets and liabilities of the internal service funds are included in governmental activities in the statement of net position. The net effect of this consolidation is to increase(decrease) net position.	330,913
2 Capital assets used in governmental activities are not financial resources and therefore are not reported in governmental funds. At the beginning of the year, the cost of these assets was \$44,899,061, and the accumulated depreciation was \$24,813,802. In addition, long-term liabilities, including bonds payable of \$3,977,067, loans payable of \$1,648,547, and right-to-use lease liability of \$110,237, are not due and payable in the current period, and, therefore are not reported as liabilities in the funds. Accrued interest payable on long term debt of \$10,243 is not reflected in the fund financial statements, but is shown in the government-wide financial statements. The net effect of including the beginning balances for capital assets (net of depreciation), and long-term debt in the governmental activities, is to increase (decrease) net position.	14,339,165
3 Current year capital outlays of \$4,561,527 and long-term debt principal payments of \$1,831,108 are expenditures in the fund financial statements, but they should be shown as increases in capital assets and reductions in long-term debt in the government-wide financial statements. Amortization of bond premiums of \$77,700, and interest payable of \$1,707 are recorded in the government-wide financial statements. The net effect of including the current year capital outlays and debt principal payments is to increase (decrease) net position.	6,472,042
4 Various other reclassifications and eliminations are necessary to convert from the modified accrual basis of accounting to accrual basis of accounting. These include recognizing unavailable revenue from property taxes of \$844,755 as revenue, eliminating interfund transactions, and recognizing the liabilities associated with maturing long-term debt and interest. The net effect of these reclassifications and recognitions is to increase (decrease) net position.	844,755
5 The current year depreciation expense increases accumulated depreciation. The net effect of the current year's depreciation is to decrease net position.	(1,499,613)
6 The District is required by GASB 68 to recognize its proportionate share of the net pension liability of \$4,356,689, a deferred resource inflow of \$507,964, and a deferred resource outflow of \$2,097,869. The net effect of including the net pension liability, deferred resource inflows, and deferred resource outflows, is to increase (decrease) net position.	(2,766,784)
7 The District is required by GASB 75 to recognize its proportionate share of the OPEB liability of \$2,867,307, a deferred resource inflow of \$4,696,891, a deferred resource outflow of \$1,219,845. The net effect of including the net OPEB liability, deferred resource inflows, and deferred resource outflows, is to increase (decrease) net position.	(6,344,353)
19 Net Position of Governmental Activities	\$ 23,464,266

WHITESBORO INDEPENDENT SCHOOL DISTRICT STATEMENT OF REVENUES, EXPENDITURES, AND CHANGES IN FUND BALANCES GOVERNMENTAL FUNDS

FOR THE YEAR ENDED AUGUST 31, 2023

Data Control Codes		10 General Fund	50 Debt Service Fund	Nonmajor Governmental Funds	Total Governmental Funds
REVENUES: 5700 Total Local and Intermediate Sources 5800 State Program Revenues 5900 Federal Program Revenues 5020 Total Revenues	\$	12,751,405 6,071,217 177,505 19,000,127	\$ 2,581,409 69,190 - 2,650,599	\$ 444,518 268,674 2,416,622 3,129,814	\$ 15,777,332 6,409,081 2,594,127 24,780,540
EXPENDITURES: Current:					
0011Instruction0012Instructional Resources and Media Services0013Curriculum and Instructional Staff Development0023School Leadership0031Guidance, Counseling, and Evaluation Services0033Health Services0034Student (Pupil) Transportation0035Food Services0036Extracurricular Activities0041General Administration0051Facilities Maintenance and Operations0052Security and Monitoring Services0053Data Processing Services0054Debt Service:		9,040,463 108,358 214,294 1,185,642 402,034 301,159 788,848 - 1,010,108 569,605 2,250,842 115,566 143,074	-	1,022,602 131,556 - 15,948 - 43,800 1,695,633 3,524 - 298,615 22,207	10,063,065 239,914 214,294 1,201,590 402,034 301,159 832,648 1,695,633 1,013,632 569,605 2,549,457 137,773 143,074
0071 Principal on Long-Term Liabilities 0072 Interest on Long-Term Liabilities 0073 Bond Issuance Cost and Fees Capital Outlay:		276,108 26,164	1,555,000 104,895 1,500	- - -	1,831,108 131,059 1,500
0081 Facilities Acquisition and Construction Intergovernmental:		4,040,698	-	7,165	4,047,863
0093 Payments to Fiscal Agent/Member Districts of SSA 0099 Other Intergovernmental Charges		743,310 268,900	- -		743,310 268,900
6030 Total Expenditures		21,485,173	1,661,395	3,241,050	26,387,618
1200 Net Change in Fund Balances 0100 Fund Balance - September 1 (Beginning)	_	(2,485,046) 11,121,386	989,204 932,338	(111,236) 1,641,495	(1,607,078) 13,695,219
3000 Fund Balance - August 31 (Ending)	\$	8,636,340	\$ 1,921,542	\$ 1,530,259	\$ 12,088,141

WHITESBORO INDEPENDENT SCHOOL DISTRICT

FOR THE YEAR ENDED AUGUST 31, 2023

RECONCILIATION OF THE GOVERNMENTAL FUNDS STATEMENT OF REVENUES, EXPENDITURES, AND CHANGES IN FUND BALANCES TO THE STATEMENT OF ACTIVITIES

Total Net Change in Fund Balances - Governmental Funds \$ (1,607,078)The District uses internal service funds to charge the costs of certain activities, such as self-105,867 insurance, to appropriate functions in other funds. The net income (loss) of internal service funds are reported with governmental activities. The net effect of this consolidation is to increase (decrease) net position. Current year capital outlays of \$4,561,527, and long-term debt principal payments of \$1,831,108 are 6,472,042 expenditures in the fund financial statements, but they should be shown as increases in capital assets and reductions in long-term debt in the government-wide financial statements. Amortization of bond premiums of \$77,700, and interest payable of \$1,707 are recorded in the government-wide financial statements. The net effect of including the current year capital outlays and debt principal payments is to increase (decrease) net position. Various other reclassifications and eliminations are necessary to convert from the modified accrual 153,163 basis of accounting to accrual basis of accounting. These include recognizing available revenue

basis of accounting to accrual basis of accounting. These include recognizing available revenue from property taxes as revenue, adjusting current year revenue by \$153,163 show the revenue earned from the current year's tax levy, eliminating interfund transactions, and recognizing the liabilities associated with maturing long-term debt and interest. The net effect of these reclassifications and recognitions is to increase (decrease) net position.

Depreciation is not recognized as an expense in governmental funds since it does not require the use of current financial resources. The net effect of the current year's depreciation is to decrease net position.

Current year changes due to GASB 68 increased revenues in the amount of \$233,875, but also increased expenses in the amount of \$364,811. The impact of these items is to increase (decrease) the change in net position.

Current year changes due to GASB 75 increased revenues in the amount of \$535,135 but also increased expenses in the amount of \$946,049. The impact of these items is to increase (decrease) the change in net position.

Change in Net Position of Governmental Activities

\$ 3,904,359

(1,499,613)

(130,936)

410,914

EXHIBIT C-4

WHITESBORO INDEPENDENT SCHOOL DISTRICT STATEMENT OF NET POSITION PROPRIETARY FUNDS AUGUST 31, 2023

	Governmental Activities -		
	Internal Service Fund		
ASSETS			
Current Assets:			
Cash and Cash Equivalents	\$ 2,329		
Due from Other Funds	404,280		
Total Assets	406,609		
LIABILITIES			
Current Liabilities:			
Accounts Payable	75,696		
Total Liabilities	75,696		
NET POSITION			
Unrestricted Net Position	330,913		
Total Net Position	\$ 330,913		

WHITESBORO INDEPENDENT SCHOOL DISTRICT STATEMENT OF REVENUES, EXPENSES, AND CHANGES IN FUND NET POSITION PROPRIETARY FUNDS FOR THE YEAR ENDED A UGUST 31, 2023

	Governmental Activities -	
	Internal Service Fund	
OPERATING REVENUES:		
Local and Intermediate Sources	\$ 116,305	
Total Operating Revenues	116,305	
OPERATING EXPENSES:		
Other Operating Costs	10,438	
Total Operating Expenses	10,438	
Operating Income	105,867	
Total Net Position - September 1 (Beginning)	225,046	
Total Net Position - August 31 (Ending)	\$ 330,913	

WHITESBORO INDEPENDENT SCHOOL DISTRICT STATEMENT OF CASH FLOWS PROPRIETARY FUNDS FOR THE YEAR ENDED AUGUST 31, 2023

	Governmental Activities -
	Internal Service Fund
Cash Flows from Operating Activities: Cash Received from User Charges Cash Payments for Insurance Claims	\$ 262 (10,790)
Net Cash Used for Operating Activities	(10,528)
Net Decrease in Cash and Cash Equivalents Cash and Cash Equivalents at Beginning of Year	(10,528) 12,857
Cash and Cash Equivalents at End of Year	\$ 2,329
Reconciliation of Operating Income to Net Cash Used for Operating Activities:	4 105.045
Operating Income: Effect of Increases and Decreases in Current Assets and Liabilities:	\$ 105,867
Decrease (increase) in Receivables Increase (decrease) in Accounts Payable	(116,043) (352)
Net Cash Used for Operating Activities	\$ (10,528)

WHITESBORO INDEPENDENT SCHOOL DISTRICT STATEMENT OF FIDUCIARY NET POSITION FIDUCIARY FUNDS AUGUST 31, 2023

	Custodial Fund
ASSETS	
Cash and Cash Equivalents	\$ 51,447
Total Assets	51,447
NET POSITION	
Restricted for Other Purposes	51,447
Total Net Position	\$ 51,447

WHITESBORO INDEPENDENT SCHOOL DISTRICT STATEMENT OF CHANGES IN FIDUCIARY NET POSITION FIDUCIARY FUNDS FOR THE YEAR ENDED AUGUST 31, 2023

	Custodial Fund
ADDITIONS:	
Cocurricular Services or Activities	\$ 86,318
Total Additions	86,318
DEDUCTIONS:	
Supplies and Materials	88,610
Total Deductions	88,610
Change in Fiduciary Net Position	(2,292)
Total Net Position - September 1 (Beginning)	53,739
Total Net Position - August 31 (Ending)	\$ 51,447

WHITESBORO INDEPENDENT SCHOOL DISTRICT NOTES TO THE FINANCIAL STATEMENTS FOR THE YEAR ENDED AUGUST 31, 2023

I. SUMMARY OF SIGNIFICANT ACCOUNTING POLICIES

Whitesboro Independent School District (the "District") is a public educational agency operating under the applicable laws and regulations of the State of Texas. It is governed by a seven-member Board of Trustees (the "Board") elected by registered voters of the District. The District prepares its basic financial statements in conformity with generally accepted accounting principles (GAAP) promulgated by the Governmental Accounting Standards Board (GASB) and other authoritative sources identified in GASB Statement No. 76, and it complies with the requirements of the appropriate version of Texas Education Agency's Financial Accountability System Resource Guide (the "Resource Guide") and the requirements of contracts and grants of agencies from which it receives funds.

A. Reporting Entity

The Board of Trustees is elected by the public and has the authority to make decisions, appoint administrators and managers, and significantly influence operations. It also has the primary accountability for fiscal matters. Therefore, the District is a financial reporting entity as defined by the Governmental Accounting Standards Board ("GASB") in its Statement No. 14, "The Financial Reporting Entity," There are no component units included within the reporting entity.

B. Government-Wide and Fund Financial Statements

The District's basic financial statements consist of government-wide statements, including a statement of net position and a statement of activities, and fund financial statements, which provide a more detailed level of financial information.

Government-wide Financial Statements - The Statement of Net Position and the Statement of Activities are government-wide financial statements. They report information on all of the Whitesboro Independent School District nonfiduciary activities with most of the interfund activities removed. *Governmental activities* include programs supported primarily by taxes, State foundation funds, grants and other intergovernmental revenues.

The Statement of Activities demonstrates how other people or entities that participate in programs the District operates have shared in the payment of the direct costs. The "charges for services" column includes payments made by parties that purchase, use, or directly benefit from goods or services provided by a given function or segment of the District. Examples include tuition paid by students not residing in the district, school lunch charges, etc. The "grants and contributions" column includes amounts paid by organizations outside the District to help meet the operational or capital requirements of a given function. Examples include grants under the Elementary and Secondary Education Act. If a revenue is not a program revenue, it is a general revenue used to support all of the District's functions. Property taxes are always general revenues.

The District reports all direct expenses by function in the Statement of Activities. Direct expenses are those clearly identifiable within a function. Depreciation expense is specifically identified by function and is included in the direct expense to each function.

Interfund activities between governmental funds appear as due to/due from on the Governmental Fund Balance Sheet and as other resources and other uses on the governmental fund Statement of Revenues, Expenditures and Changes in Fund Balance. All interfund transactions between governmental funds and internal service funds are eliminated on the government-wide statements. Interfund activities between governmental funds and fiduciary funds remain as due to/due from on the government-wide Statement of Activities. Since Internal Service Funds support the operations of governmental funds, they are consolidated with the governmental funds in the government-wide financial statements. The expenditures of governmental funds that create the revenues of internal service funds are eliminated to avoid "grossing up" the revenues and expenses of the District as a whole.

Fund Financial Statements - The fund financial statements provide reports on the financial condition and results of operations for two fund categories - governmental, and fiduciary. Since the resources in the fiduciary funds cannot be used for District operations, they are not included in the government-wide statements. The District considers some governmental funds major and reports their financial condition and results of operations in a separate column.

Proprietary funds distinguish operating revenues and expenditures from nonoperating items. Operating revenues result from providing goods and services in connection with a proprietary fund's principal ongoing operations; they usually come from exchange or exchange-like transactions. All other revenues are nonoperating. Operating expenses can be tied specifically to the production of the goods and services, such as materials and labor or direct overhead. Other expenses are nonoperating.

C. Measurement Focus, Basis of Accounting, and Financial Statement Presentation

The government-wide financial statements use the economic resources measurement focus and the accrual basis of accounting, as do the proprietary fund and fiduciary fund financial statements. Revenues are recorded when earned and expenses are recorded when a liability is incurred, regardless of the timing of the related cash flows. All assets, liabilities, and deferred inflows of resources associated with the operation of the District are included on the Statement of Net Position. Property taxes are recognized as revenues in the year for which they are levied. Grants and similar items are recognized as revenue as soon as all eligibility requirements imposed by the provider have been met.

All governmental fund financial statements are accounted for using the current financial resources measurement focus and the modified accrual basis of accounting. With this measurement focus, only current assets, current liabilities and fund balances are included on the balance sheet. The Statement of Revenues, Expenditures, and Changes in Fund Balance report the sources (i.e., revenues and other financing sources) and uses (i.e., expenditures and other financing uses) of current financial resources. This approach differs from the manner in which the governmental activities of the government-wide financial statements are prepared. Governmental fund financial statements therefore include reconciliations with a brief explanation to better identify the relationship between government-wide statements and the governmental fund statements. The modified accrual basis of accounting recognizes revenues in the accounting period in which they become measurable and available. For this purpose, the District considers revenues available of they are collected within 60 days of the end of the current fiscal period. It recognizes expenditures in the accounting period in which the fund liability is incurred, if measurable, except for unmatured interest on General Long-Term Debt, which is recognized when due. The expenditures related to certain compensated absences and claims and judgements are recognized when the obligations are expected to be liquidated with expendable available financial resources.

Revenues – **Exchange Transactions** – Revenue resulting from exchange transactions, in which each party gives and receives essentially equal value, is recorded on the accrual basis when the exchange takes place. On the modified accrual basis, revenue is recorded when the exchange takes place and in the fiscal year in which the resources are measurable and become available. Available means that the resources will be collected within the current year and are expected to be collected soon enough thereafter to be used to pay liabilities of the current year. Fir the District, the phrase "available for exchange transactions" means expected to be received within 60 days of the year-end.

Revenues – Non-exchange Transactions – Non-exchange transactions in which the District receives value without directly giving equal value in return, include property taxes, grants, and donations. On the government-wide financial statements, revenue from property taxes is recognized in the fiscal year for which the taxes are levied. Revenue from grants and donations is recognized in the fiscal year in which all eligibility requirements have been satisfied. Eligibility requirements include timing requirements, which specify the year when the resources are required to be used or the year when use is first permitted, matching requirements, in which the District must provide local resources to be used for a specified purpose, and expenditure requirements, in which the resources are provided to the District on a reimbursement basis. On the modified accrual basis, revenue from non-exchange transactions also must be available (i.e., collected within 60 days) before it can be recognized in the governmental funds.

Revenues from local sources consist primarily of property taxes. Property tax revenues and revenues received from the State are recognized under the "susceptible-to-accrual" concept, that is, when they are both measurable and available. The District considers revenues available if they will be collected within 60 days of the end of the fiscal year. Miscellaneous revenues are recorded as revenue when received in cash because they are generally not measurable until actually received. Investment earnings are recorded as earned, since they are both measurable and available.

Grant funds are considered to be earned to the extent of expenditures made under the provisions of the grant. Accordingly, when such funds are received, they are recorded as unearned revenues until related and authorized expenditures have been made. If balances have not been expended by the end of the project period, grantors sometimes require the District to refund all or part of the unused amount.

The Proprietary Fund Types and Fiduciary Funds are accounted for on a flow of economic resources measurement focus and utilize the accrual basis of accounting. This basis of accounting recognizes revenues in the accounting period in which they are earned and become measurable and expenses in the accounting period in which they are incurred and become measurable. With this measurement focus, all assets and all liabilities associated with the operation of these funds are included on the fund Statement of Net Position. The net position is segregated into invested in capital assets net of related debt, restricted net assets, and unrestricted net assets.

Expenditures/Expenses – On the accrual basis of accounting (government-wide financial statements), expenses are recognized at the time there are incurred. On the modified accrual basis (fund financial statements), expenditures generally are recognized in the accounting period in which the related fund liability is incurred and due, if measurable.

D. Fund Accounting

The District reports the following major governmental funds:

The General Fund – The general fund is the District's primary operating fund. It accounts for all financial resources except those required to be accounted for in another fund.

Debt Service Fund – The District accounts for resources accumulated and payments made for principal and interest on long-term general obligation debt of governmental funds in a debt service fund.

Additionally, the District reports the following fund types:

Governmental Funds:

Special Revenue Funds – The District accounts for resources restricted to, or designated for, specific purposes by the District or a grantor in a special revenue fund. Most Federal and some State financial assistance is accounted for in a Special Revenue Fund, and sometimes unused balances must be returned to the grantor at the close of specified project periods.

Bond Construction Fund – The District accounts for bond financial resources to be used for the acquisition, renovation, or construction of major capital projects in this fund.

Proprietary Funds:

Internal Service Funds – Revenues and expenses related to services provided to organizations inside the District on a cost reimbursement basis are accounted for in an internal service fund. The District's Internal Service Fund is the Workers Comp Self Insurance Fund. This fund is aggregated in the government-wide Statement of Net Position and Statement of Changes in Net Position.

Fiduciary Funds:

Custodial Funds – The District accounts for resources held for others in a custodial capacity in custodial funds. The District's Custodial Fund is the Student Activity Fund.

E. Encumbrance Accounting

The District employs encumbrance accounting, whereby encumbrances for goods or purchased services are documented by purchase orders and contracts. An encumbrance represents a commitment of Board appropriation related to unperformed contracts for goods and services. The issuance of a purchase order or the signing of a contract creates an encumbrance but does not represent an expenditure for the period, only a commitment to expend resources. Appropriations lapse at August 31 and encumbrances outstanding at that time are either canceled or appropriately provided for in the subsequent year's budget. There were no outstanding encumbrances at August 31, 2023 that were subsequently provided for in the next year's budget for the General Fund.

F. Other Accounting Policies

- 1. **Cash Equivalents** For purposes of the statement of cash flows for proprietary funds, the District considers highly liquid investments to be cash equivalents if they have a maturity of three months or less when purchased.
- 2. Inventories Inventories of supplies on the balance sheet are stated at FIFO cost and they include consumable maintenance, instructional, and office items. Supplies are recorded as expenditures when they are consumed. Inventories of food commodities are recorded at market values supplied by the Texas Department of Human Services. Although commodities are received at no cost, their fair market value is supplied by the Texas Department of Human Services and initially recorded as an expense. Inventory and expenditures are adjusted periodically subsequent to inventory counts.
- 3. Receivables and Payables All trade and property tax receivables are shown at face value. The property tax receivable allowance is shown at various rates based upon historical trends of outstanding property taxes receivable as of August 31, 2023.

4. Long-term Debt - In the government-wide financial statements, long-term debt and other long-term obligations are reported as liabilities in the Statement of Net Position. Bond premiums and discounts are deferred and amortized over the life of the bonds. Amounts recorded as long-term debt represent obligations that will be met by future revenue resources that are not available as of the current balance sheet date.

The District implemented GASB 96 for reporting subscription-based information technology arrangements (SBITAs) during this reporting period. The SBITA liability is calculated as the present value of the reasonably certain expected payments to be made over the term of the SBITA and the interest included in the lease payment is recorded as an expense. To be accounted for as a SBITA, the SBITA must meet the definition of a long-term liability provided in GASB 96 and must meet capitalization level set by the District. The SBITA asset is measured as the SBITA liability plus any capitalized expenditures incurred in the initial implementation stage. The asset is amortized using straight-line amortization method over the term of the SBITA arrangement. With GASB 96, the initial measure of a new SBITA arrangement is reported in the governmental funds as other resources during the current period.

- 5. Vacation and Sick Leave Vacations are to be taken within the same year they are earned, and any unused days at the end of the year are forfeited. Therefore, no liability has been accrued in the accompanying basic financial statements. Employees of the District are entitled to sick leave based on category/class of employment. Sick leave is allowed to be accumulated but does not vest. Therefore, no liability exists for unused sick leave.
- 6. Capital Assets Capital assets, which include land, buildings, furniture & equipment and right-to-use lease assets are reported in the applicable governmental activities columns in the government-wide financial statements. Capital assets are defined by the District as assets with an initial, individual cost of more than \$5,000 and an estimated useful life in excess of two years. Such assets are recorded at historical cost or estimated historical cost if purchased or constructed. Donated capital assets are recorded at estimated fair market value at the date of donation.

The costs of normal maintenance and repairs that do not add to the value of the asset or materially extend assets lives are not capitalized. Major outlays for capital assets and improvements are capitalized as projects are constructed.

Buildings, furniture and equipment of the District are depreciated using the straight-line method over the following estimated useful lives:

Asset Classification	Useful Life
Buildings	15-50 years
Building Improvements	15-50 years
Vehicles & Buses	5-10 years
Equipment	5-7 years

The District has no restriction on any capital assets.

7. Due From/Due To Other Funds – Interfund receivables and payables arise from interfund transactions and are recorded in all affected funds in the period in which transactions are executed in the normal course of operations. See Note III-E for detailed discussion of interfund receivables and payables.

8. Net Position/Fund Balance:

Net position on the government-wide Statement of Net Position includes the following:

<u>Net Investment in Capital Assets</u> reports the difference between capital assets, net of accumulated depreciation, and the outstanding balance of debt, excluding unspent bond proceeds that are directly attributable to the acquisition, construction or improvement of those capital assets.

<u>Restricted for Federal and State Grant Programs</u> is the component of net position restricted to be spent for specific purposes prescribed by federal and state granting agencies.

<u>Restricted for Debt Service</u> is the component of net position that is restricted for payment of debt service by constraints established by bond covenants.

Restricted for Campus Activities is the component of net position that is restricted for campus activities.

Restricted for Scholarships is the component of net position that is restricted for scholarships.

<u>Unrestricted Net Position</u> is the residual difference between assets, deferred outflows, liabilities, and deferred inflows that is not invested in capital assets or restricted for specific purpose.

Net position represents the difference between assets plus deferred outflow of resources, and liabilities and deferred inflow of resources. Net investment is capital assets consists of cost of capital assets, net of accumulated depreciation, reduced by outstanding balances of any borrowing used for the acquisition, construction, or improvements of those assets. Net position is reported as restricted when there are limitations imposed on its use either through the enabling legislature adopted by the district or through external restrictions imposed by creditor, grantors, or laws or regulations of other governments. All other net positions are reported as unrestricted.

Fund balances on the governmental funds' Balance Sheet include the following:

Non-spendable fund balance is the portion of the gross fund balance that is not expendable because it is either not in spendable form or is legally or contractually required to be maintained intact.

Restricted fund balance includes amounts restricted for a specific purpose by the provider (such as grantors, bondholders, and high levels of government), through constitutional provisions, or by enabling legislation. Debt service resources are to be used for future servicing of the District's bonded debt and are restricted through debt covenants. Capital projects bond funds are restricted by the bondholders for the specific purpose of capital projects and capital outlays. Federal & State grant resources are restricted pursuant to the mandates of the granting agency.

<u>Committed fund balance</u> is that portion of fund balance that is committed to a specific purpose by the District's Board of Trustees. The Board of Trustees establishes (and modifies or rescinds) fund balance commitments by Board action. These amounts cannot be used for any other purpose unless the Board removes or changes the constraint by exercising the same type of action originally used to commit the funds.

<u>Unassigned fund balance</u> is the difference between the total fund balance and the total of the non-spendable, restrict, and committed fund balances and can be utilized for any legal purpose. This portion of the total fund balance in the General Fund is available to finance operating expenditures.

- **9. Control Totals** The Data Control Codes refer to the account code structure prescribed by Texas Education Agency in the *Financial Accountability System Resource Guide*. TEA requires school districts to display these codes in the financial statements filed with TEA in order to ensure accuracy in building a Statewide data base for policy development and funding plans.
- **10. Total Columns on Combined Financial Statements** These total columns do not purport to present financial position, results of operations, or cash flows in conformity with generally accepted accounting principles.
- 11. District's Policy as to Defining Operating & Non-operating Revenues of Proprietary Funds Operating revenues are generally defined as those which originate through the ongoing activities of the fund. In contrast, non-operating revenues include, but are not limited to; capital expenditures, transfers, investing and financing activities.
- 12. Application of Restricted or Unrestricted Resources When expenditures are incurred for purposes for which both restricted and unrestricted fund balance is available, the District considers restricted funds to have been spent first. When expenditures are incurred for which committed, or unassigned fund balances are available, the District considers amounts to have been spent first from committed funds, then unassigned funds, as need, unless the Board of Trustees has provided otherwise it its commitment actions.
- 13. Grant Fund Accounting The Special Revenue Fund includes programs that are financed on a project grant basis. These projects have grant periods that can range from less than twelve months to in excess of three years. Grants are recorded as revenues when earned, which the District considers to be earned to the extent expenditures have been incurred, the District has met all eligibility requirements, and funds are available.
- **14. Estimates and Assumptions** The preparation of financial statements in conformity with generally accepted accounting principles requires management to make estimates and assumptions that affect the reported amounts of assets and liabilities and disclosures of contingent assets and liabilities at the date of the financial statements and the reported amounts of revenue and expenditures during the reporting period. Actual results could differ from those estimates.

15. Deferred Outflows of Resources - In addition to assets, the statement of financial position will sometimes report a separate section for deferred outflows of resources. This separate financial statement element, *deferred outflows of resources*, represents a consumption of net position that applies to a future period and so will *not* be recognized as an outflow of resources (expense/expenditure) until then. Certain deferred charges related to TRS pension and other postemployment benefits are reported as deferred outflows of resources on the government-wide statement of net position.

16. Deferred Inflows of Resources - In addition to liabilities, the statement of financial position will sometimes report a separate section for deferred inflows of resources. This separate financial statement element, *deferred inflows of resources*, represents an acquisition of net position that applies to a future period(s) and so will *not* be recognized as an inflow of resources (revenue) until that time. The District has one type of item which arises only under a modified accrual basis of accounting that qualifies for reporting in this category. Uncollected property taxes which are assumed collectible are reported in this category on the balance sheet for governmental funds. They are not reported in this category on the government wide statement of net position. Certain deferred charges related to TRS pension and other post-employment benefits are reported as deferred inflows on the government-wide statement of net position.

II. STEWARDSHIP, COMPLIANCE & ACCOUNTABILITY

A. Budgetary Data

The Board of Trustees adopts an "appropriated budget" for the General Fund, Debt Service Fund and the Food Service Fund (which is included in the Special Revenue Funds). The District is required to present the adopted and final amended budgeted revenues and expenditures for each of these funds. The District compares the final amended budget to actual revenues and expenditures. The General Fund Budget report appears in Exhibit G-1 in RSI and the other two reports are in Exhibit J-2 and J-3.

The following procedures are followed in establishing the budgetary data reflected in the general-purpose financial statements:

- 1. Prior to August 20, the District prepares a budget for the next succeeding fiscal year beginning September 1. The operating budget includes proposed expenditures and the means of financing them.
- A meeting of the Board is then called for the purpose of adopting the proposed budget. At least ten days' public notice of the meeting must be given.
- 3. Prior to September 1, the budget is legally enacted through passage of a resolution by the Board. Once a budget is approved, it can only be amended at the function and fund level by approval of a majority of the members of the Board. Amendments are presented to the Board at its regular meetings. Each amendment must have Board approval. As required by law, such amendments are made before the fact, are reflected in the official minutes of the Board, and are not made after fiscal year end. Because the District has a policy of careful budgetary control, several amendments were necessary during the year.
- 4. Each budget is controlled by the budget coordinator at the revenue and expenditure function/object level. Budgeted amounts are as amended by the Board. All budget appropriations lapse at year end. A reconciliation of fund balances for both appropriated budget and non-appropriated budget special revenue funds is as follows:

A reconciliation of fund balances for both appropriated budget & nonappropriated budget special revenue funds is as follows:

Appropriated Budget Funds - Food Service	\$960,109
Nonappropriated Budget Funds-Campus Activity	177,863
Nonappropriated Budget Funds-Local Scholarship Funds	238,379
All Special Revenue Funds	\$1,376,351

III. DETAILED NOTES ON ALL FUNDS & ACCOUNT GROUPS

Note A. DEPOSITORY CONTRACT LAW

The funds of the District must be deposited under the terms of a contract, contents of which are set out in the Depository Contract Law. The depository bank places approved pledged securities for safekeeping and trust with the District's agent bank in an amount sufficient to protect District funds on a day-to-day basis during the period of the contract. The pledge of approved securities is waived only to the extent of the dollar amount of Federal Deposit Insurance Corporation (FDIC) insurance.

At August 31, 2023, the carrying amount of the District's deposits (cash, certificates of deposit, and interest-bearing savings accounts) was \$5,466,134, and \$5,684,064 in Logic investment accounts. At August 31, 2023 and during the year then ended, the District's combined deposits were fully insured by FDIC insurance or collateralized with securities held by the District's agent bank in the District's name, or by letters of credit.

Depository information required to be reported to the Texas Education Agency is as follows:

- a. Depository: First State Bank, Gainesville, Texas
- b. The highest combined balance of cash, savings, and time deposits accounts amounted to \$12,013,121, and occurred during the month of February 2023.
- c. The market value of securities pledged as of the date of the highest combined balance on deposit was \$12,969,492.
- d. Total amount of FDIC coverage at the time of the highest combined balance was \$501,037.

The District has the following investments as of August 31, 2023:

Logic investment accounts totaling \$5,684,064 are valued at amortized cost.

The **Public Funds Investment Act** (PFIA) (Government Code Chapter 2256) contains specific provisions in the areas of investment practices, management reports, and establishment of appropriate policies. Among other things, it requires the District to adopt, implement, and publicize an investment policy, which must address the following areas: (1) safety of principal and liquidity, (2) portfolio diversification, (3) allowable investments, (4) acceptable risk levels, (5) expected rates of return, (6) maximum allowable stated maturity of portfolio investments, (7) maximum average dollar-weighted maturity allowed based on the stated maturity date for the portfolio, (8) investment staff quality and capabilities, (9) and bid solicitation preferences for certificates of deposit. Statutes authorize the District to invest in obligations of the U.S. Treasury and U.S. agencies, municipal securities, repurchase agreements, and certain other investments. The investments owned at fiscal year-end are held by the District or its agent in the District's name.

In compliance with the PFIA, the District has adopted a deposit and investment policy, which address the following risks:

<u>Credit Risk</u> is the risk that a security issuer may default on an interest or principal payment. The District controls and monitors this risk by purchasing quality rated instruments that have been evaluated by nationally recognized agencies such as Standards and Poor's (S&P) or Moody's Investor Service.

<u>Custodial Credit Risk</u> is the risk that, in the event of the failure of a depository financial institution or counterparty (e.g., brokerdealer) to a transaction, a government will not be able to recover its deposits, value of its investments, or collateral securities that are in the possession of an outside party. The PFIA, the District's investment policy, and Government Code Chapter 2257 "Collateral for Public Funds" contain legal or policy requirements that would limit the exposure to custodial credit risk for deposits and investments. The District's funds are deposited and invested under terms of a depository contract with amounts greater that the FDIC coverage protected by approved pledged securities held on behalf of the District.

<u>Concentration of Credit Risk</u> is the risk associated with holding investments that are not pools and full faith credit securities. These risks are controlled by limiting the percentages if these investments in the District's portfolio.

Interest Rate Risk is the risk that interest rates will rise and an investment in a fixed-income security will decrease in value. Interest rate risk is reduced by diversifying, investing in securities with different durations, and laddering maturity dates. The District manages its exposure to interest rate risk by limiting the weighted average maturity of its investment portfolio to less than one year from the time of purchase.

Note B. PROPERTY TAXES

Property taxes are levied by October 1 on the assessed value listed as of the prior January 1 for all real and business personal property located in the District in conformity with Subtitle E, Texas Property Tax Code. Taxes are due on receipt of the tax bill and are delinquent if not paid before February 1 of the year following the year in which imposed. On January 31 of each year, a tax lien attaches to property to secure the payment of all taxes, penalties, and interest ultimately imposed. Property tax revenues are considered available (1) when they become due or past due and receivable within the current period and (2) when they are expected to be collected during a 60-day period after the close of the school fiscal year.

The assessed value of the roll as of the end of the fiscal year was \$1,275,261,837. The tax rates levied for the fiscal year ended August 31, 2023, to finance General Fund operations and the payment of principal and interest on general obligation long-term debt were \$0.9429 and \$0.1950 per \$100 valuation, respectively, for a total of \$1.1379 per \$100 valuation. Current year tax collections for the period ended August 31, 2023, were 98.69% of the levy and 99.96% in the prior year.

Note C. DELINQUENT TAXES RECEIVABLE

Delinquent taxes are prorated between maintenance and debt service based on rates adopted for the year of the levy Allowances for uncollectible tax receivables within the General and Debt Service Funds are based on historical experience in collecting property taxes. Uncollectible personal property taxes are periodically reviewed and written off, but the District is prohibited from writing off real property taxes without specific statutory authority from the Texas Legislature.

Note D. DUE FROM OTHER GOVERNMENTS

The District participates in a variety of federal and state programs from which it receives grants to partially or fully finance certain activities. In addition, the District receives entitlements from the State through the School Foundation and Available School Fund.

Receivables due from other governments as of August 31, 2023 are as follows:

<u>Fund</u>	State Grants	Federal Grants	Other Governments	<u>Totals</u>
General Fund	\$1,615,143	\$0	\$0	\$1,615,143
Debt Service Funds	0	0	0	0
Special Revenue Funds	54,347	440,388	0	494,735
Totals	\$1,669,490	\$440,388	\$0	\$2,109,878

Note E. INTERFUND TRANSACTIONS

Interfund balances at August 31, 2023, consisted of the following individual receivables & payables:

Due to Debt Service Fund from:

General Fund	\$15,888
Total Due to Debt Service Fund from Other Funds	\$15,888
Due to Internal Service Fund from:	
General Fund	\$404,280
Total Due to Internal Service Fund from Other Funds	\$404,280

Interfund transfers for the year ended August 31, 2023, consisted of the following individual amounts:

None

Note F. CAPITAL ASSETS, RIGHT-TO-USE & SBITA ASSETS

A summary of changes in capital assets, right-to-use & SBITA assets for the year ended August 31, 2023 is as follows:

	Beginning			
	<u>Balance</u>	Additions	Retirements	Ending Balance
Land	\$480,609	\$2,506,270	\$0	\$2,986,879
Buildings & Improvements	38,212,893	1,541,593	0	39,754,486
Equipment	3,936,950	332,228	0	4,269,178
Vehicles	2,121,386	181,436	0	2,302,822
Right-to-use Lease Assets-Equipment	147,223	0	0	147,223
Subscription-Based IT Arrangements	0	0	0	0
Totals at Historical Cost	44,899,061	4,561,527	0	49,460,588
Less accumulated depreciation for:				
Buildings & Improvements	(20,613,778)	(1,048,355)	0	(21,662,133)
Equipment	(2,469,024)	(310,472)	0	(2,779,496)
Vehicles	(1,692,594)	(102,380)	0	(1,794,974)
Right-to-use Lease Assets-Equipment	(38,406)	(38,406)	0	(76,812)
Subscription-Based IT Arrangements	0	0	0	0
Total accumulated depreciation	(24,813,802)	(1,499,613)	0	(26,313,415)
Capital Assets, Right-to-Use & SBITA Assets, Net	\$20,085,259	\$3,061,914	\$0	\$23,147,173

Depreciation expense for the current year was charged to governmental functions as follows:

11 Instruction	\$740.524
	\$740,534
12 Instructional Resources & Media Services	13,972
13 Curriculum & Instructional Staff	13,972
23 School Leadership	83,834
31 Guidance, Counseling, & Evaluation Services	27,945
33 Health Services	27,945
34 Student (Pupil) Transporation	144,297
35 Food Services	125,751
36 Cocurricular/Extracurricular Activities	69,862
41 General Administration	41,917
51 Plant Maintenance & Operations	181,640
52 Security & Monitoring Services	13,972
53 Data Processing Services	13,972
Total Depreciation Expense	\$1,499,613

Note G. LONG-TERM DEBT

A summary of changes in long-term debt for the year ended August 31, 2023 is as follows:

	Beginning Balance	Additions		Reductions	Ending Balance	Amounts Due within One Year
Governmental Activities:						
General Obligation Bonds	\$3,800,000		\$0	(\$1,555,000)	\$2,245,000	\$1,595,000
Unamortized Bond Premiums	177,067		0	(77,700)	99,367	_
Total Bonds Payable, Government-Wide	\$3,977,067		\$0	(\$1,632,700)	\$2,344,367	-
Loans	1,648,547		0	(238,329)	1,410,218	251,991
Right-to-use Lease Liability	110,237		0	(37,779)	72,458	38,999
SBITA Liability	0		0	0	0	
	·			_	_	
Total Governmental Activities	\$5,735,851		\$0	(\$1,908,808)	\$3,827,043	\$1,885,990

Bonds

The District has entered into a continuing disclosure undertaking to provide annual reports and material event notices to the State Information Depository of Texas (SID), which is the Municipal Advisory Council. This information is required under SEC Rule 15c2-12 to enable investors to analyze the financial condition and operations of the District.

There are a number of limitations and restrictions contained in the general obligation bond indenture. Management has indicated that the District is in compliance with all significant limitations and restrictions at August 31, 2023.

A summary of changes in bonds for the year ended August 31, 2023 is as follows:

<u>Description</u>	Interest Rates Payable	Amounts of Original Issue	Interest Current Year	Amounts Outstanding 9/01/22	<u>Issued</u>	<u>Retired</u>	Ending Amounts Outstanding 8/31/23
Unlimited Tax Refunding				*****			****
Bonds-Series 2017	2.00-4.00%	6,350,000	\$58,950	\$1,965,000	\$0	(\$970,000)	\$995,000
Unlimited Tax Building Bonds-	-						
Series 2019	2.00-4.00%	1,675,000	35,400	885,000	0	(285,000)	600,000
Unlimited Tax Refunding							
Bonds-Series 2020	1.11%	1,565,000	10,545	950,000	0	(300,000)	650,000
Total General Obligation							
Bonds			\$104,895	\$3,800,000	\$0	(\$1,555,000)	\$2,245,000
Unamortized Bond Premiums				177,067	0	(77,700)	99,367
Total Bonds Payable,						·	
Government-Wide Financials				\$3,977,067	\$0	(\$1,632,700)	\$2,344,367

Debt service requirements for bonds are as follows:

	Bonds		
Year Ending August 31,	<u>Principal</u>	Interest	Total Requirements
2024	\$1,595,000	\$61,065	\$1,656,065
2025	650,000	16,030	666,030
2026	0	0	0
2027	0	0	0
2028	0	0	0
2029-Maturity	0	0	0_
Total Bonds	\$2,245,000	\$77,095	\$2,322,095
	-		

Loans

A summary of changes in loans for the year ended August 31, 2023 is as follows:

Date of Issue/Maturity	Purpose/Lawful Authority	Fund Payable From/Interest Rate	Current Year Interest	Beginning Balance	Amount Issued	Amount Retired	Ending Balance
06/13-04/28	Maintenance Tax/ TEC 45.108	General/1.20%	\$9,878	\$857,773	\$0	(\$138,720)	\$719,053
09/13-08/28	Maintenance Tax/ TEC 45.108	General/1.20%	\$4,951	\$429,914		(\$69,526)	\$360,388
06/22-07/28	Maintenance Tax/ TEC 45.108	General/3.18%	8,374	360,860	0	(00,000)	
Totals			\$23,203	\$1,648,547	\$0	(\$238,329)	\$1,410,218

The District's outstanding notes from direct borrowings and direct placements related to governmental activities of \$1,410,218 contain a provision that in an event of default, outstanding amounts become immediately due if the District is unable to make payment.

Debt service requirements for loans are as follows:

	<u>Loans</u>		
Year Ending August 31,	<u>Principal</u>	Interest	Total Requirements
2024	\$251,991	\$22,354	\$274,345
2025	255,855	18,490	274,345
2026	259,792	14,553	274,345
2027	263,804	10,541	274,345
2028	267,893	6,452	274,345
2029-Maturity	110,883	4,452	115,335
Totals	\$1,410,218	\$76,842	\$1,487,060

Right-to-Use Lease Arrangements

On 7/01/2019, the District entered into a 60-month lease for District copy machines. The lease is payable in 60 equal monthly payments of \$3,395 per month. The present value of the leases at inception is \$188,584. The effective rate of interest was 3.18%.

A summary of the Right-to-Use Lease Arrangements for the year ended August 31, 2023 is as follows:

				Beginning				
		Original		Amounts				Ending Amounts
	Discount	Lease	Interest	Outstanding				Outstanding
Description	Rate	<u>Liability</u>	Current Year	9/01/22	<u>Issued</u>	<u>R</u>	<u>etired</u>	8/31/23
Lease for Copiers	3.18%	188,584	2,961	110,237		0	(37,779)	72,458
Total Right-to-Use								
Lease Liability			\$2,961	\$110,237		\$0	(\$37,779)	\$72,458

Debt service requirements for right-to use lease liabilities are as follows:

	Right-to-Use Lease Arrang	<u>ements</u>	
Year Ending August 31,	<u>Principal</u>	Interest	Total Requirements
2024	\$38,999	\$1,741	\$40,740
2025	33,459	490	33,949
2026	0	0	0
2027	0	0	0
2028	0	0	0
2029-Maturity	0	0	0

\$72,458

\$2,231

\$74,689

Subscription-Based Information Technology Arrangements

The District had no Subscription-Based IT Arrangements outstanding during the year ended August 31, 2023.

Note H. DUE TO OTHER GOVERNMENTS

Totals

As of August 31, 2023, the District owed \$14,570 to Texas Education Agency for 2022-2023 existing debt allotment revenue settle-up. The Texas Education Agency will deduct this amount from the District's 2023-2024 state revenues.

Note I. UNEARNED REVENUE & UNAVAILABLE REVENUE

Unearned revenue is that portion of the net revenue receivable which is expected to be collected within the first 60 days following the fiscal year end. Unavailable revenue is that portion of the net revenue receivable which is not expected to be collected within the first 60 days following the fiscal year end.

Unearned revenue and Unavailable revenue at August 31, 2023 consisted of the following:

	Special Revenue		
General Fund	<u>Fund</u>	Debt Service Fund	<u>Totals</u>
\$48,892	\$0	\$10,114	\$59,006
\$48,892	\$0	\$10,114	\$59,006
\$705,404	\$0	\$139,351	\$844,755
\$705,404	\$0	\$139,351	\$844,755
	\$48,892 \$48,892 \$705,404	General Fund Fund \$48,892 \$0 \$48,892 \$0 \$705,404 \$0	General Fund Fund Debt Service Fund \$48,892 \$0 \$10,114 \$48,892 \$0 \$10,114 \$705,404 \$0 \$139,351

Note J. REVENUE FROM LOCAL AND INTERMEDIATE SOURCES

During the current year, revenues from local and intermediate sources consisted of the following:

		Special Revenue	Debt Service	Capital Projects	
	General Fund	Funds	<u>Fund</u>	Funds	<u>Totals</u>
Property Taxes	\$11,869,400	\$0	\$2,451,252	\$0	\$14,320,652
Penalties, Interest, & Other Tax					
Related Income	183,060	0	28,709	0	211,769
Investment Income	502,363	2,740	101,438	7,094	613,635
Tuition	31,750	0	0	0	31,750
Net Insurance Recovery	38,992	0	0	0	38,992
Gifts & Bequests	0	480	0	0	480
Food Service Sales	0	139,445	0	0	139,445
Athletics	29,186	0	0	0	29,186
Co-curricular	0	294,759	0	0	294,759
Other	96,654	0	10	0	96,664
Totals	\$12,751,405	\$437,424	\$2,581,409	\$7,094	\$15,777,332

Note K. RISK MANAGEMENT

The District is exposed to various risks of loss related to torts; theft of, damage to and destruction of assets; errors and omissions; injuries to employees; and natural disasters. During the current fiscal year, the District purchased commercial insurance to cover general liabilities. There are no significant reductions in coverage in the past fiscal year, and there were no settlements exceeding insurance coverage for each of the past three fiscal years.

Health Care Coverage

The District offers all employees health care coverage under the TRS Active Care insurance plan, which is a statewide health coverage program for public education employees established by the 77th Texas Legislature. The District contributed \$305 per month per enrolled employee to the Plan, and employees, at their option, authorized payroll withholdings to pay the additional cost of premiums for themselves and dependents.

CAS Workers Compensation Coverage

The District was self-funded for workers compensation insurance and has an interlocal agreement with Claims Administration Services, Inc. (CAS) to serve as the District's third-party administrator. Transactions related to the plan are accounted for in the Workers Compensation Self Insurance Fund, an internal service fund of the District. The District makes all contributions to the fund. Claims Administrative Services, Inc. obtained excess loss insurance, which limited annual claims paid from the entire fund for the year ended August 31, 2023, to \$350,000 for any individual participant. At August 31, 2023, the District's unpaid claims totaled \$75,696, which includes incurred but not reported claims. The liability is based on the requirements of GASB Statement No. 10, which requires that a liability for claims be reported if information obtained prior to the issuance of the financial statements indicates that it is probable that a liability has been incurred at the date of the financial statements and the amount of the loss can be reasonably estimated. Because actual claim liabilities depend on such complex factors as inflation, changes in legal doctrines, and damage awards, the process used in computing the claims liability does not necessarily result in an exact amount. Claims are reevaluated periodically to take into consideration recently settled claims, the frequency of claims, and other economic and social factors.

Changes in the balances of claims liabilities during the past two years are as follows:

	Year Ended August 31, 2022	Year Ended August 31, 2023
Unpaid claims, beginning of fiscal year	\$82,687	\$76,048
Incurred claims (including IBNR's)	7,742	10,438
Claim payments	(14,381)	(10,790)
Unpaid claims, end of fiscal year	\$76,048	\$75,696

Auto, Liability, & Property Programs

During the year ended August 31, 2023, Whitesboro ISD participated in the following Risk Management Fund Programs: Auto Liability, Property, Equipment Breakdown, Cyber Liability, General Liability, Crime, School Board Legal Liability, and Law Enforcement Liability coverage through Public Educators Association of Texas.

Litigation and Contingencies

The District may be subjected to loss contingencies arising principally in the normal course of operations. In the opinion of the administration, the outcome of any lawsuits will not have a material adverse effect on the accompanying financial statements and accordingly no provision for losses has been recorded.

State and Federal Programs

The District participates in numerous state and federal grant programs, which are governed by various rules and regulations of the grantor agencies. Costs charged to the respective grant programs are subject to audit and adjustments by the grantor agencies. Therefore, to the extent that the District has not complied with the rules and regulations governing the grants, refunds of any money received may be required and the collectability of any related receivable at August 31, 2023 may be impaired. In the opinion of the District, there are no significant contingent liabilities related to compliance with rules and regulations governing the respective grants; therefore, no provision has been recorded in the accompanying financial statements for such contingencies.

Note L. DEFINED BENEFIT PENSION PLAN

Summary of Significant Accounting Policies. The fiduciary net position of the Teacher Retirement System of Texas (TRS) has been determined using the flow of economic resources measurement focus and full accrual basis of accounting. This includes for purposes of measuring the net pension liability, deferred outflows of resources and deferred inflows of resources related to pensions, pension expense, and information about assets, liabilities, and additions to/deductions from TRS fiduciary net position. Benefit payments (including refunds of employee contributions) are recognized when due and payable in accordance with the benefit terms. Investments are reported at fair value.

Plan Description. Whitesboro Independent School District participates in a cost-sharing multiple-employer defined benefit pension plan that has a special funding situation. The plan is administered by the Teacher Retirement System of Texas (TRS). It is a defined benefit pension plan established and administered in accordance with the Texas Constitution, Article XVI, Section 67 and Texas Government Code, Title 8, Subtitle C. The pension trust fund is a qualified pension trust under Section 401(a) of the Internal Revenue Code. The Texas Legislature establishes benefits and contribution rates within the guidelines of the Texas Constitution. The pension's Board of Trustees does not have the authority to establish or amend benefit terms.

All employees of public, state-supported educational institutions in Texas who are employed for one-half or more of the standard work load and who are not exempted from membership under Texas Government Code, Title 8, Section 822.002 are covered by the system.

Pension Plan Fiduciary Net Position. Detailed information about the Teacher Retirement System's fiduciary net position is available in a separately issued Annual Comprehensive Financial Report that includes financial statements and required supplementary information. That report may be obtained on the Internet at http://www.trs.texas.gov/pages/about_publications.aspx; by writing to TRS at 1000 Red River Street, Austin, TX, 78701-2698; or by calling (512) 542-6592.T

Benefits Provided. TRS provides service and disability retirement, as well as death and survivor benefit to eligible employees (and their beneficiaries) of public and higher education in Texas. The pension formula is calculated using 2.3 percent (multiplier) times the average of the five highest annual creditable salaries times years of credited service to arrive at the annual standard annuity except for members who are grandfathered, the three highest annual salaries are used. The normal service retirement is at age 65 with 5 years of credited service or when the sum of the member's age and years of credited service equals 80 or more years. Early retirement is at age 55 with 5 years of service credit or earlier than 55 with 30 years of service credit. There are additional provision for early retirement if the sum of the member's age and years of service credit total at least 80, but the member is less than age 60 or 62 depending on date of employment, or if the member was grandfathered under a previous rule. There are no automatic post-employment benefit changes; including automatic COLAs. Ad hoc post-employment benefit changes, including ad hoc COLAs can be granted by the Texas Legislature as noted in the Plan description above.

Texas Government Code, Title 8, Section 821.006 prohibits benefit improvements, if, as a result of the particular action, the time required to amortize TRS unfunded actuarial liabilities would be increased to a period that exceeds 31 years, or, if the amortization period already exceeds 31 years, the period would be increased by such action. Actuarial implications of the funding provided in the manner are determined by the System's actuary.

Contributions. Contribution requirements are established or amended pursuant to 16, Section 67 of the Texas Constitution which requires the Texas legislature to establish a member contribution rate of not less than 6 percent of the member's annual compensation and a state contribution rate of not less than 6 percent and not more than 10 percent of the aggregate annual compensation paid to members of the System during the fiscal year.

Employee contribution rates are set in state statute, Texas Government Code 825.402. The TRS Pension Reform Bill (Senate Bill 12) of the 86th Texas Legislature amended Texas Government Code 825.402 for member contributions and increased employee and employer contribution rates for fiscal years 2020 thru 2025. Contribution rates can be found in the TRS 2022 ACFR, Note 11, on page 85.

The following table shows contribution rates by type of contributor for the fiscal years 2022 and 2023, and the contributions by type of contributions reported by TRS which were received by TRS during the measurement year (TRS FY 2022). These are included in the calculation of the district's proportionate share of the net pension liability.

Contribution Rates

	<u> 2022</u>	2023
Member	8.00%	8.00%
Non-Employer Contributing Entity (State)	7.75%	8.00%
Employers	7.75%	8.00%

District's Measurement Year Employer Contributions	\$ 342,437
District's Measurement Year Member Contributions	\$ 309,217
District's Measurement Year NECE On-Behalf Contributions	\$ 758,321

The actual contributions made by the district during the reporting period (the district's FY 2023) were \$ 421,239 for the district and \$ 945,686 made by the plan members employed by the district.

Contributors to the plan include members, employers and the State of Texas as the only non-employer contributing entity. The State is the employer for senior colleges, medical schools and state agencies including TRS. The State contributes to the plan in accordance with state statutes and the General Appropriations Act (GAA).

As the non-employer contributing entity for public education and junior colleges, the State of Texas contributes to the retirement system an amount equal to the current employer contribution rate times the aggregate annual compensation of all participating members of the pension trust fund during that fiscal year reduced by the amounts described below which are paid by the employers. Employers (public school, junior college, other entities, or the State of Texas as the employer for senior universities and medical schools) are required to pay the employer contribution rate in the following instances:

- On the portion of the member's salary that exceeds the statutory minimum for members entitled to the statutory minimum under Section 21.402 of the Texas Education Code.
- During a new member's first 90 days of employment.
- When any or all of an employee's salary is paid by federal funding sources, a privately sponsored source, from non-educational and general, or local funds.

In addition to the employer contributions listed above, there is a surcharge and employer is subject to:

- All public schools, charter schools, and regional educational service centers must contribute 1.7 percent of the
 member's salary beginning in fiscal year 2022, gradually increasing to 2 percent in fiscal year 2025. This surcharge
 amount is 1.80% for fiscal year 2023.
- When employing a retiree of the Teacher Retirement System, the employer shall pay both the member contribution and the state contribution as an employment after retirement surcharge.

Net Pension Liability

Components of the net pension liability of the plan as of August 31, 2022 are disclosed below: (From TRS Annual Comprehensive Financial Report 2022, p. 86.)

Table 11.E.1: Net Pension Liability				
Components of Liability		Amount		
Total Pension Liability	\$	243,553,045,455		
Less: Plan Fiduciary Net Position		(184,185,617,196)		
Net Pension Liability	\$	59,367,428,259		
Net Position as Percentage of Total Pension Liability		75.62 %		

Actuarial Assumptions.

Roll Forward - The total pension liability in the August 31, 2021 actuarial valuation was determined using the following actuarial assumptions: *Actuarial Assumptions can be found in the 2022 TRS ACFR, Note 11, page 87.*

Table 11.F.1: Actuarial Methods and A	ssumptions
Component	Result
Valuation Date	August 31, 2021 rolled forward to August 31, 2022
Actuarial Cost Method	Individual Entry Age Normal
Asset Valuation Method	Fair Value
Single Discount Rate	7.00%
Long-term Expected Rate	7.00%
Municipal Bond Rate as of August 2022	3.91% - The source for the rate is the Fixed Income Market Data/Yield Curve/ Data Municipal bonds with 20 years to maturity that include only federally tax- exempt municipal bonds as reported in Fidelity Index's "20-Year Municipal GO AA Index"
Last year ending August 31 in Projection Period (100 years)	2121
Inflation	2.30%
Salary Increases	2.95% to 8.95% including inflation
Ad hoc post-employment benefit changes	None

The actuarial methods and assumptions used in the determination of the total pension liability are the same assumptions used in the actuarial valuation as of August 31, 2021. For a full description of these assumptions please see the TRS actuarial valuation report dated November 12, 2021.

Discount Rate. A single discount rate of 7.00 percent was used to measure the total pension liability. The single discount rate was based on the expected rate of return on pension plan investments of 7.00 percent. The projection of cash flows used to determine this single discount rate assumed that contributions from active members, employers and the non-employer contributing entity will be made at the rates set by the legislature during the 2019 session. It is assumed that future employer and state contributions will be 8.50 percent of payroll in fiscal year 2020 gradually increasing to 9.55 percent of payroll over the next several years. This includes all employer and state contributions for active and rehired retirees.

Based on these assumptions, the pension plan's fiduciary net position was projected to be available to make all projected future benefit payments of current plan members. Therefore, the long-term expected rate of return on pension plan investments was applied to all periods of projected benefit payments to determine the total pension liability.

The long-term rate of return on pension plan investments is 7.00 percent. The long-term expected rate of return on pension plan investments was determined using a building-block method in which best-estimates ranges of expected future real rates of return (expected returns, net of pension plan investment expense and inflation) are developed for each major asset class. These ranges are combined to produce the long-term expected rate of return by weighting the expected future real rates of return by the target asset allocation percentage and by adding expected inflation. Best estimates of geometric real rates of return for each major asset class included in the System's target asset allocation as of August 31, 2022 (see page 54 of the TRS ACFR) are summarized below:

Table 3.A.1: Asset Allocations			
Asset Class	Target Allocation %**	Long-Term Expected Geometric Real Rate of Return***	Expected Contribution to Long-Term Portfolio Returns
Global Equity			
USA	18.00 %	4.60 %	1.12 %
Non-US Developed	13.00	4.90	0.90
Emerging Markets	9.00	5.40	0.75
Private Equity*	14.00	7.70	1.55
Stable Value			
Government Bonds	16.00	1.00	0.22
Absolute Return*	0.00	3.70	0.00
Stable Value Hedge Funds	5.00	3.40	0.18
Real Return			
Real Estate	15.00	4.10	0.94
Energy, Natural Resources & Infrastructure	6.00	5.10	0.37
Commodities	0.00	3.60	0.00
Risk Parity	8.00	4.60	0.43
Asset Allocation Leverage			
Cash	2.00	3.00	0.01
Asset Allocation Leverage	(6.00)	3.60	(0.05)
Inflation Expectation			2.70
Volatility Drag****			(0.91)
Expected Return	100.00 %		8.19 %
*Absolute Return includes Credit Sensitive Investments.			
**Target allocations are based on the FY2022 policy mod	el.		
***Capital Market Assumptions come from Aon Hewitt (a	as of 8/31/2022).		
****The volatility drag results from the conversion between	een arithmetic and geometric me	ean returns.	

Discount Rate Sensitivity Analysis. The following table presents the district's net pension liability of the plan using the discount rate of 7.00 percent, and what the net pension liability would be if it were calculated using a discount rate that is one percentage point lower (6.00 percent) or one percentage point higher (8.00 percent) than the current rate.

	1% Decrease in	Current Single	1% Increase in
	Discount Rate	Discount Rate	Discount Rate
	(6.00%)	(7.00%)	(8.00%)
District's proportionate share of the			
net pension liability:	\$ 6,777,357	\$ 4,356,689	\$ 2,394,625

Pension Liabilities, Pension Expense, and Deferred Outflows of Resources and Deferred Inflows of Resources Related to Pensions. At August 31, 2023, Whitesboro Independent School District reported a liability of \$4,356,689 for its proportionate share of the TRS's net pension liability. This liability reflects a reduction for State pension support provided to Whitesboro Independent School District. The amount recognized by Whitesboro Independent School District as its proportionate share of the net pension liability, the related State support, and the total portion of the net pension liability that was associated with Whitesboro Independent School District were as follows:

District's Proportionate share of the collective net pension liability \$4,356,689
State's proportionate share that is associated with the District 7.933,172
Total \$12,289,861

The net pension liability was measured as of August 31, 2021 and rolled forward to August 31, 2022 and the total pension liability used to calculate the net pension liability was determined by an actuarial valuation as of that date. The employer's proportion of the net pension liability was based on the employer's contributions to the plan relative to the contributions of all employers to the plan for the period September 1, 2021 through August 31, 2022.

At August 31, 2022 the employer's proportion of the collective net pension liability was .000073385175% compared to .00069416076% as of August 31, 2021.

Changes In Actuarial Assumptions Since the Prior Actuarial Valuation – The actuarial assumptions and methods have been modified since the determination of the prior year's Net Pension Liability. These new assumptions were adopted in conjunction with an actuarial experience study. The primary assumption change was the lowering of the single discount rate from 7.25 percent to 7.00 percent.

Changes in Benefits - There were no changes in benefits.

For the year ended August 31, 2023, Whitesboro Independent School District recognized pension expense of \$758,321 and revenue of \$758,321 for support provided by the State in the Government Wide Statement of Activities.

At August 31, 2023, Whitesboro Independent School District reported its proportionate share of the TRS's deferred outflows of resources and deferred inflows of resources related to pensions from the following sources: (The amounts shown below will be he cumulative layers from the current and prior years combined.)

	Deferred Outflows of	Deferred Inflows of Resources
	Resources	
Differences between expected and actual actuarial experience	\$ 63,172	\$ 94,984
Changes in actuarial assumptions	811,793	202,321
Net Difference between projected and actual investment earnings	430,427	
Changes in proportion and difference between the employer's contributions and the proportionate share of contributions	371,238	210,659
Contributions paid to TRS subsequent to the measurement date	421,239	
Total	\$ 2,097,869	\$ 507,964

The net amounts of the employer's balances of deferred outflows and inflows (not including the deferred contribution paid subsequent to the measurement date) of resources related to pensions will be recognized by the district in pension expense as follows:

Year ended August 31:	Pension Expense Amount		
2024	\$ 321,681		
2025	158,565		
2026	43,175		
2027	545,623		
2028	99,620		
Thereafter	0		

Note M. DEFINED OTHER POST-EMPLOYMENT BENEFIT PLANS

Summary of Significant Accounting Policies. The fiduciary net position of the Teacher Retirement System of Texas (TRS) TRS-Care Plan has been determined using the flow of economic resources measurement focus and full accrual basis of accounting. This includes for purposes of measuring the Net OPEB Liability, deferred outflows of resources and deferred inflows of resources related to other post-employment benefits, OPEB expense, and information about assets, liabilities and additions to/deductions from TRS-Care's fiduciary net position. Benefit payments are recognized when due and payable in accordance with the benefit terms. There are no investments as this is a pay-as-you-go plan and all cash is held in a cast account.

Plan Description. The Whitesboro Independent School District participates in the Texas Public School Retired Employees Group Insurance Program (TRS-Care). It is a multiple-employer, cost-sharing defined other post-employment benefit (OPEB) plan that has a special funding situation. The TRS-Care program was established in 1986 by the Texas Legislature.

The TRS Board of Trustees administers the TRS-Care program and the related fund in accordance with Texas Insurance Code Chapter 1575. The Board of Trustees is granted the authority to establish basic and optional group insurance coverage for participants as well as to amend benefit terms as needed under Chapter 1575.052. The Board may adopt rules, plans, procedures, and orders reasonably necessary to administer the program, including minimum benefits and financing standards.

OPEB Plan Fiduciary Net Position. Detail information about the TRS-Care's fiduciary net position is available in the separately issued TRS Annual Comprehensive Financial Report that includes financial statements and required supplementary information. That report may be obtained on the internet at http://www.trs.texas.gov/Pages/about_publications.aspx; by writing to TRS at 1000 Red River Street, Austin, TX, 78701-2698; or by calling (512) 542-6592.

Benefits Provided. TRS-Care provides health insurance coverage to retirees from public schools, charter schools, regional education service centers, and other educational districts who are members of the TRS pension plan. Optional dependent coverage is available for an additional fee.

Eligible non-Medicare retirees and their dependents may enroll in TRS-Care Standard, a high-deductible health plan. Eligible Medicare retirees and their dependents may enroll in the TRS-Care Medicare Advantage medical plan and the TRS-Care Medicare Rx prescription drug plan. To qualify for TRS-Care coverage, a retiree must have at least 10 years of service credit in the TRS pension system. There are no automatic post-employment benefit changes; including automatic COLAs.

The premium rates for retirees are presented in the following table:

TRS-Care Monthly Premium Rates

	<u>Medicare</u>			Non-Medicare
Retiree or Surviving Spouse	\$	135	\$	200
Retiree and Spouse		529		689
Retiree or Surviving Spouse and Children		468		408
Retiree and Family		1.020		999

Contributions. Contribution rates for the TRS-Care plan are established in state statute by the Texas Legislature, and there is no continuing obligation to provide benefits beyond each fiscal year. The TRS-Care plan is currently funded on a pay-as-you-go basis and is subject to change based on available funding. Funding for TRS-Care is provided by retiree premium contributions and contributions from the state, active employees, and school districts based upon public school district payroll. The TRS Board of Trustees does not have the authority to set or amend contribution rates.

Texas Insurance Code, Section 1575.202 establishes the state's contribution rate which is 1.25% of the employee's salary. Section 1575.203 establishes the active employee's rate which is 0.65% of pay. Section 1575.204 establishes an employer contribution rate of not less than 0.25% or not more than 0.75% of the salary of each active employee of the public or charter school. The actual employer contribution rate is prescribed by the Legislature in the General Appropriations Act. The following table shows contributions to the TRS-Care plan by type of contributor which were reported for the district by TRS for the measurement year. These were included in the calculation of the district's proportionate share of the net TRS-Care liability.

Contribution Rates		
	<u>2022</u>	<u>2023</u>
Active Employee	0.65%	0.65%
Non-Employer Contributing Entity (State)	1.25%	1.25%
Employers	0.75%	0.75%
Federal/private Funding Remitted by	1.25%	1.25%
Employers		
District's Measurement Year Employer Contributions		\$ 98,356
District's Measurement Year Member Contributions		\$ 31,534
District's Measurement Year NECE On-Behalf		\$ 119,979
Contributions		

The actual contributions made by the district during the reporting period (the district's FY 2023) were \$ 108,975 for the district and \$ 76,837 made by the plan members employed by the district.

In addition to the employer contributions listed above, there is an additional surcharge all TRS employers are subject to (regardless of whether or not they participate in the TRS Care OPEB program). When hiring a TRS retiree, employers are required to pay to TRS-Care, a monthly surcharge of \$535 per retiree.

TRS-Care received a supplemental appropriation from the State of Texas as the Non-Employer Contributing Entity in the amount of \$83 million in fiscal year 2022 from the Federal Rescue Plan Act (ARPA) to help defray COVID-19-related health care costs during fiscal year 2022.

Actuarial Assumptions. The actuarial valuation was performed as of August 31, 2021. Update procedures were used to roll forward the total OPEB liability to August 31, 2022. The actuarial valuation was determined using the following actuarial assumptions;

The actuarial valuation of the OPEB plan offered through TRS-Care is similar to the actuarial valuation performed for the pension plan, except that the OPEB valuation is more complex. The demographics assumptions were developed in the experience study performed for TRS for the period ending August 31, 2017. The following assumptions and other inputs used for members of TRS-Care are based on an established pattern of practice and are identical to the assumptions used in the August 31, 2021 TRS pension actuarial valuation that was rolled forward to August 31, 2022.

Rates of Mortality
Rates of Retirement
Rates of Termination

Rates of Termination

Rates of Disability
General Inflation
Wage Inflation

The active mortality rates were based on 90 percent of the RP-2014 Employee Mortality Tables for males and females. The post-retirement mortality rates for healthy lives were based on the 2018 TRS of Texas Healthy Pensioner Mortality Tables, with full generational projection using the ultimate improvement rates from the mortality projection scale MP-2018.

Table 9.F.1: Actuarial Methods and A	ssumptions
Component	Result
Valuation Date	August 31, 2021 rolled forward to August 31, 2022
Actuarial Cost Method	Individual Entry-Age Normal
Inflation	2.30%
Single Discount Rate	3.91% as of August 31, 2022
Aging Factors	Based on plan specific experience
Expenses	Third-party administrative expenses related to the delivery of health care benefits are included in the age-adjusted claims costs.
Salary Increases	3.05% to 9.05%, including inflation
Ad Hoc Post-Employment Benefit Changes	None

From 2022 TRS ACFR, Note 9, page 77.

The initial medical trend rates were 8.50 percent for Medicare retirees and 7.25 percent for non-Medicare retirees. There was an initial prescription drug trend rate of 8.25 percent for all retirees. The initial trend rates decrease to an ultimate trend rate of 4.25 percent over a period of 13 years.

Discount Rate. A single discount rate of 3.91 percent was used to measure the total OPEB liability. This was an increase of 1.96 percent in the discount rate since the previous year. The Discount Rate can be found in the 2023 TRS ACFR on page 77. Because the plan is essentially a "pay-as-you-go" plan, the single discount rate is equal to the prevailing municipal bond rate. The projection of cash flows used to determine the discount rate assumed that contributions from active members and those of the contributing employers and the non-employer contributing entity are made at the statutorily required rates. Based on these assumptions the OPEB plan's fiduciary net position was projected to not be able to make all future benefit payments of current plan members. Therefore, the municipal bond rate was used for the long-term rate of return and was applied to all periods of projected benefit payments to determine the total OPEB liability.

The source of the municipal bond rate is the Fidelity "20-year Municipal GO AA Index" as of August 31, 2021 using the Fixed Income Market Data/Yield Curve/Data Municipal bonds with 20 years to maturity that include only federally tax-exempt municipal bonds.

Sensitivity of the Net OPEB Liability:

Discount Rate Sensitivity Analysis. The following schedule shows the impact of the net OPEB liability if the discount rate used was 1% less than and 1% greater than the discount rate that was used (3.91%) in measuring the net OPEB liability.

	1% Decrease in Discount Rate (2.91%)	Current Single Discount Rate (3.91%)	1% Increase in Discount Rate (4.91%)
District's proportionate share of the			
Net OPEB Liability:	\$ 3,380,783	\$ 2,867,307	\$ 2,451,326

Healthcare Cost Trend Rates Sensitivity Analysis - The following presents the net OPEB liability of the plan using the assumed healthcare cost trend rate, as well as what the net OPEB liability would be if it were calculated using a trend rate that is one-percentage point lower or one-percentage point higher than the assumed healthcare cost trend rate.

Cost Trend Rate	
\$ 2 867 207	\$ 3.521.499
	\$ 2.867.307

OPEB Liabilities, OPEB Expense, and Deferred Outflows of Resources and Deferred Inflows of Resources Related to OPEBs. At August 31, 2023, Whitesboro Independent School District reported a liability of \$2,867,307for its proportionate share of the TRS's net OPEB liability. This liability reflects a reduction for State OPEB support provided to the District. The amount recognized by the District as its proportionate share of the net OPEB liability, the related State support, and the total portion of the net OPEB liability that was associated with Whitesboro Independent School District were as follows:

District's Proportionate share of the collective net OPEB liability	\$ 2,867,307
State's proportionate share that is associated with the District	3,497,664
Total	\$6,364,971

The net OPEB liability was measured as of August 31, 2022 and the total OPEB liability used to calculate the net OPEB liability was determined by an actuarial valuation as of that date. The employer's proportion of the net OPEB liability was based on the employer's contributions to the OPEB plan relative to the contributions of all employers to the plan for the period September 1, 2021 thru August 31, 2022.

At August 31, 2022 the employer's proportion of the collective net OPEB liability was .000119750531% compared to the .000125060944% as of August 31, 2021.

Changes in Actuarial Assumptions Since the Prior Actuarial Valuation – The discount rate changed from 1.95 percent as of August 31, 2021 to 3.91 percent as of August 31, 2022. This change decreased the total OPEB liability.

Changes in Benefit Terms: There were no changes in benefit terms since the prior measurement date.

For the year ended August 31, 2023, Whitesboro Independent School District recognized OPEB expense of \$(496,347) and revenue of \$(496,347) for support provided by the State.

At August 31, 2023, Whitesboro Independent School District reported its proportionate share of the TRS's deferred outflows of resources and deferred inflows of resources related to other post-employment benefits from the following sources:

	Deferred	Deferred Inflows of
	Outflows of	Resources
	Resources	
Differences between expected and actual actuarial experience	\$ 159,412	\$ 2,388,724
Changes in actuarial assumptions	436,748	1,992,035
Net Difference between projected and actual investment earnings	8,541	0
Changes in proportion and difference between the employer's contributions and the proportionate share of contributions	506,169	316,132
Contributions paid to TRS subsequent to the measurement date	108,975	
Total	\$1,219,845	\$4,696,891

The net amounts of the employer's balances of deferred outflows and inflows (not including the deferred contribution paid subsequent to the measurement date) of resources related to OPEBs will be recognized by the district in OPEB expense as follows:

Year ended August 31:	OPEB Expense Amount
2024	\$ (628,583)
2025	(628,552)
2026	(506,960)
2027	(342,344)
2028	(469,967)
Thereafter	(1,009,615)

Note N. MEDICARE PART D

The Medicare Prescription Drug, Improvement, and Modernization Act of 2003, which was effective January 1, 2006, established prescription drug coverage for Medicare beneficiaries known as Medicare Part D. One of the provisions of Medicare Part D allows for the Texas Public School Retired Employee Group Insurance Program (TRS-Care) to receive retiree drug subsidy payments from the federal government to offset certain prescription drug expenditures for eligible TRS-Care participants. The allocation of these on-behalf payments is based on the ratio of a reporting entity's covered payroll to the entire payroll reported by all reporting entities. State Contributions for Medicare Part D made on behalf of Whitesboro Independent School District's employees were \$65,809, \$44,966, and \$47,307, respectively for fiscal years ended August 31, 2023, 2022, and 2021.

Note O. JOINT VENTURES - SHARED SERVICE ARRANGEMENTS

The District participates in a shared services arrangement for Special Education Services, with other school districts. The District does not account for revenues or expenditures in this program and does not disclose them in these financial statements. The District neither has a joint ownership interest in fixed assets purchased by the fiscal agent, nor does the district have a net equity interest in the fiscal agent. The fiscal agent is neither accumulating significant financial resources nor fiscal exigencies that would give rise to a future additional benefit or burden to Whitesboro Independent School District. The fiscal agent manager is responsible for all financial activities of the shared services arrangement.

Note P. SUBSEQUENT EVENTS

In reviewing its financial statements, management has evaluated events subsequent to the balance sheet date through December 29, 2023, which is the date the financial statements were available to be issued.

REQUIRED SUPPLEMENTAL INFORMATION

THIS PAGE LEFT BLANK INTENTIONALLY

WHITESBORO INDEPENDENT SCHOOL DISTRICT SCHEDULE OF REVENUES, EXPENDITURES, AND CHANGES IN FUND BALANCE BUDGET AND ACTUAL - GENERAL FUND FOR THE YEAR ENDED AUGUST 31, 2023

Data Control		Dudgeted	۸	t.a		ctual Amounts GAAP BASIS)	Variance With Final Budget Positive or (Negative)		
Codes		Budgeted	Amo						
		Original		Final			(Negative)	
REVENUES:									
5700 Total Local and Intermediate Sources	\$	11,804,167	\$	12,767,667	\$	12,751,405	\$	(16,262)	
5800 State Program Revenues		6,109,722		6,052,720		6,071,217		18,497	
5900 Federal Program Revenues		825,000		197,505		177,505		(20,000)	
5020 Total Revenues	_	18,738,889		19,017,892		19,000,127		(17,765)	
EXPENDITURES:									
Current:									
0011 Instruction		9,832,279		9,264,788		9,040,463		224,325	
0012 Instructional Resources and Media Services		90,386		108,796		108,358		438	
0013 Curriculum and Instructional Staff Developmen	t	133,834		237,410		214,294		23,116	
0023 School Leadership		1,255,783		1,188,432		1,185,642		2,790	
0031 Guidance, Counseling, and Evaluation Services		367,731		471,049		402,034		69,015	
0033 Health Services		291,502		301,959		301,159		800	
0034 Student (Pupil) Transportation		607,027		792,249		788,848		3,401	
0036 Extracurricular Activities		1,156,934		1,058,427		1,010,108		48,319	
0041 General Administration		630,844		579,886		569,605		10,281	
0051 Facilities Maintenance and Operations		2,423,146		2,474,843		2,250,842		224,001	
0052 Security and Monitoring Services		118,593		127,779		115,566		12,213	
0053 Data Processing Services		162,416		153,401		143,074		10,327	
Debt Service:									
0071 Principal on Long-Term Liabilities		262,900		277,079		276,108		971	
0072 Interest on Long-Term Liabilities Capital Outlay:		12,450		26,235		26,164		71	
0081 Facilities Acquisition and Construction Intergovernmental:		-		4,079,270		4,040,698		38,572	
0093 Payments to Fiscal Agent/Member Districts of	SSA	975,000		743,310		743,310		_	
0099 Other Intergovernmental Charges	5511	350,000		349,725		268,900		80,825	
					_	200,700			
Total Expenditures	_	18,670,825		22,234,638		21,485,173		749,465	
1200 Net Change in Fund Balances		68,064		(3,216,746)		(2,485,046)		731,700	
0100 Fund Balance - September 1 (Beginning)	_	11,121,386		11,121,386		11,121,386		-	
3000 Fund Balance - August 31 (Ending)	\$	11,189,450	\$	7,904,640	\$	8,636,340	\$	731,700	

WHITESBORO INDEPENDENT SCHOOL DISTRICT SCHEDULE OF THE DISTRICT'S PROPORTIONATE SHARE OF THE NET PENSION LIABILITY TEACHER RETIREMENT SYSTEM OF TEXAS FOR THE YEAR ENDED AUGUST 31, 2023

	_1	FY 2023 Plan Year 2022	_]	FY 2022 Plan Year 2021]	FY 2021 Plan Year 2020
District's Proportion of the Net Pension Liability (Asset)		0.000073385%		0.000069416%		0.000064163%
District's Proportionate Share of Net Pension Liability (Asset)	\$	4,356,689	\$	1,767,782	\$	3,436,436
State's Proportionate Share of the Net Pension Liability (Asset) Associated with the District		7,933,172		3,908,076		8,355,154
Total	\$	12,289,861	\$	5,675,858	\$	11,791,590
District's Covered Payroll	\$	10,464,105	\$	10,498,471	\$	10,137,318
District's Proportionate Share of the Net Pension Liability (Asset) as a Percentage of its Covered Payroll		41.63%		16.84%		33.90%
Plan Fiduciary Net Position as a Percentage of the Total Pension Liability		75.62%		88.79%		75.54%

Note: GASB Codification, Vol. 2, P20.183 requires that the information on this schedule be data from the period corresponding with the periods covered as of the measurement dates of August 31, 2022 for year 2023, August 31, 2021 for year 2022, August 31, 2020 for year 2021, August 31, 2019 for year 2020, August 31, 2018 for year 2019, August 31, 2017 for year 2018, August 31, 2016 for year 2017, August 31, 2015 for year 2016 and August 31, 2014 for year 2015.

This schedule shows only the years for which this information is available. Additional information will be added until 10 years of data are available and reported.

_	FY 2020		FY 2019	FY 2018		FY 2017	FY 2016	FY 2015
	Plan Year 2019	1	Plan Year 2018	Plan Year 2017		Plan Year 2016	Plan Year 2015	Plan Year 2014
	0.000073396%		0.000073182%	0.000069379%		0.000062961%	0.000069534%	0.000031427%
\$	3,815,341	\$	4,028,137	\$ 2,218,368	\$	2,379,190	\$ 2,457,934	\$ 839,459
	7,473,162		7,814,633	4,732,747		5,718,411	5,545,138	5,002,123
\$	11,288,503	\$	11,842,770	\$ 6,951,115	\$ =	8,097,601	\$ 8,003,072	\$ 5,841,582
\$	9,388,601	\$	8,905,793	\$ 8,623,368	\$	8,157,804	\$ 8,106,046	\$ 7,932,978
	40.64%		45.23%	25.73%		29.16%	30.32%	10.58%
	75.24%		73.74%	82.17%		78.00%	78.43%	83.25%

WHITESBORO INDEPENDENT SCHOOL DISTRICT SCHEDULE OF DISTRICT'S CONTRIBUTIONS FOR PENSIONS TEACHER RETIREMENT SYSTEM OF TEXAS FOR FISCAL YEAR 2023

	 2023	2022	 2021
Contractually Required Contribution	\$ 421,239	\$ 342,437	\$ 296,118
Contribution in Relation to the Contractually Required Contribution	421,239	342,437	296,118
Contribution Deficiency (Excess)	\$ -	\$ -	\$ -
District's Covered Payroll	\$ 11,821,068	\$ 10,464,105	\$ 10,498,471
Contributions as a Percentage of Covered Payroll	3.56%	3.27%	2.82%

Note: GASB Codification, Vol. 2, P20.183 requires that the data in this schedule be presented as of the District's respective fiscal years as opposed to the time periods covered by the measurement dates ending August 31 of the preceding year.

This schedule shows only the years for which this information is available. Additional information will be added until 10 years of data are available and reported.

2015	2016		2017		2018		2019		2020	
252,882	\$ 247,414	\$	277,812	3 \$	3 246,483	\$	256,894	\$	\$ 264,738	\$
252,882	247,414		277,812	3	246,483		256,894		264,738	
	\$ -	\$	-	- \$ - \$	-	\$	-	\$	-	\$
8,106,040	\$ 8,157,804	\$	8,623,368	3 \$	8,905,793	\$	9,388,601	\$	\$ 10,137,318	\$
3.129	3.03%		3.22%	6	2.77%)	2.74%	, D	2.61%	

WHITESBORO INDEPENDENT SCHOOL DISTRICT SCHEDULE OF THE DISTRICT'S PROPORTIONATE SHARE OF THE NET OPEB LIABILITY TEACHER RETIREMENT SYSTEM OF TEXAS FOR THE YEAR ENDED AUGUST 31, 2023

	 FY 2023 Plan Year 2022	FY 2022 Plan Year 2021	_1	FY 2021 Plan Year 2020
District's Proportion of the Net Liability (Asset) for Other Postemployment Benefits	0.000119751%	0.000125061%		0.001238768%
District's Proportionate Share of Net OPEB Liability (Asset)	\$ 2,867,307	\$ 4,824,159	\$	4,709,115
State's Proportionate Share of the Net OPEB Liability (Asset) Associated with the District	3,497,664	6,463,299		6,327,922
Total	\$ 6,364,971	\$ 11,287,458	\$	11,037,037
District's Covered Payroll	\$ 10,464,105	\$ 10,498,471	\$	10,137,318
District's Proportionate Share of the Net OPEB Liability (Asset) as a Percentage of its Covered Payroll	27.40%	45.95%		46.45%
Plan Fiduciary Net Position as a Percentage of the Total OPEB Liability	11.52%	6.18%		4.99%

Note: GASB Codification, Vol. 2, P50.238 states that the information on this schedule should be determined as of the measurement date. The amounts for FY 2023 are for the measurement date of August 31, 2022. The amounts reported for FY 2022 are for measurement date August 31, 2021. The amounts reported for FY 2021 are for the measurement date of August 31, 2020. The amounts for FY 2020 are for the measurement date August 31, 2019. The amounts for FY 2019 are for the measurement date August 31, 2018. The amounts for FY 2018 are based on the August 31, 2017 measurement date.

This schedule shows only the years for which this information is available. Additional information will be added until 10 years of data are available and reported.

I	FY 2020 Plan Year 2019		FY 2019 Plan Year 2018	FY 2018 Plan Year 2017					
	0.000124699%		0.000121013%		0.000109344%				
\$	5,897,184	\$	6,042,313	\$	4,754,955				
	7,836,038		7,756,095		6,924,152				
\$	13,733,222	\$	13,798,408	\$	11,679,107				
\$	9,388,601	\$	8,905,793	\$	8,623,368				
	62.81%		67.85%		55.14%				
	2.66%		1.57%		0.91%				

WHITESBORO INDEPENDENT SCHOOL DISTRICT SCHEDULE OF DISTRICT'S CONTRIBUTIONS FOR OTHER POSTEMPLOYMENT BENEFITS (OPEB) TEACHER RETIREMENT SYSTEM OF TEXAS FOR FISCAL YEAR 2023

	 2023		2022	2021
Contractually Required Contribution	\$ 108,975	\$	98,356	\$ 97,645
Contribution in Relation to the Contractually Required Contribution	108,975		98,356	97,645
Contribution Deficiency (Excess)	\$ -	\$	-	\$ -
District's Covered Payroll	\$ 11,821,068	\$	10,464,105	\$ 10,498,471
Contributions as a Percentage of Covered Payroll	0.92%		0.94%	0.93%

Note: GASB Codification, Vol. 2, P50.238 requires that the data in this schedule be presented as of the District's respective fiscal years as opposed to the time periods covered by the measurement dates ending August 31 of the preceding year.

Information in this schedule should be provided only for the years where data is available. Eventually 10 years of data should be presented.

2020	 2019	 2018
\$ 94,155	\$ 88,502	\$ 83,488
94,155	88,502	83,488
\$ -	\$ -	\$ -
\$ 10,137,318	\$ 9,388,601	\$ 8,905,793
0.93%	0.94%	0.94%

WHITESBORO INDEPENDENT SCHOOL DISTRICT NOTES TO REQUIRED SUPPLEMENTARY INFORMATION FOR THE YEAR ENDED AUGUST 31, 2023

A. Notes to Schedules for the TRS Pension

Changes of Benefit terms.

There were no changes of benefit terms since the prior measurement date.

Changes of Assumptions.

There was a change in the actuarial assumptions. The primary change was the lowering of the single discount rate from 7.25 percent to 7.00 percent.

B. Notes to Schedules for the TRS OPEB Plan

Changes in Benefits.

There were no changes in benefits.

Changes in Assumptions.

The single discount rate changed from 1.95 percent as of August 31, 2021 to 3.91 percent as of August 31, 2022. This change decreased the total OPEB liability.

Lower participation rates and updates to health care trend rate assumptions were also factors that decreased the total OPEB liability.

SUPPLEMENTARY INFORMATION COMBINING STATEMENTS

WHITESBORO INDEPENDENT SCHOOL DISTRICT COMBINING BALANCE SHEET NONMAJOR GOVERNMENTAL FUNDS AUGUST 31, 2023

	D.:		211	240		255		263
Data		E	SEA I, A	National	F	ESEA II, A	T	itle III, A
Contro	ol .	In	nproving	Breakfast and	Training and		English Lang.	
Codes		Bas	ic Program	Lunch Program		Recruiting		equisition
A	ASSETS							
1110	Cash and Cash Equivalents	\$	(45,608)	\$ 927,425	\$	(9,974)	\$	-
1120	Investments - Current		-	-		-		-
1240	Due from Other Governments		67,764	67,666		9,974		-
1000	Total Assets	\$	22,156	\$ 995,091	\$	-	\$	-
Ι	JABILITIES							
2160	Accrued Wages Payable	\$	19,841	\$ 34,248	\$	-	\$	-
2200	Accrued Expenditures		2,315	734		-		-
2000	Total Liabilities		22,156	34,982		-		-
F	FUND BALANCES							
	Restricted Fund Balance:							
3450	Federal or State Funds Grant Restriction		-	960,109		-		-
3470	Capital Acquisition and Contractural Obligation		-	-		-		-
3490	Other Restricted Fund Balance		-	-		-		-
3000	Total Fund Balances		-	960,109		-		-
4000	Total Liabilities and Fund Balances	\$	22,156	\$ 995,091	\$	_	\$	_

_	281		282		289		410		429		461		499		Total
	ESSER II		ESSER III		ESEA		Instructional	5	School Safety		Campus		Local		Nonmajor
	CRRSA		ARP		Title IV		Materials		& Security		Activity		Scholarship		Special
_	Grant		Grant		Part A		Allotment		Grant		Funds		Funds	R	evenue Funds
\$		\$	(258,174)	\$	(5,552)	\$	(54,347)	2		\$	177,863	\$	211,445	\$	943,078
Ψ	_	Ψ	(230,174)	Ψ	(3,332)	Ψ	(34,347)	Ψ	_	Ψ	177,003	Ψ	26,934	Ψ	26,934
	-		289,432		5,552		54,347		-		-		-		494,735
\$	-	\$	31,258	\$	-	\$	-	\$	-	\$	177,863	\$	238,379	\$	1,464,747
\$	-	\$	28,020	\$	-	\$	-	\$	-	\$	-	\$	-	\$	82,109
	-		3,238		-		-		-		-		-		6,287
	-		31,258	_	-		-		-		-	_	-	_	88,396
	-		-		-		-		-		-		-		960,109
	-		-		-		-		-		-		-		-
	-		-		-		-		-		177,863		238,379		416,242
	-		-	_			-		-		177,863	_	238,379	_	1,376,351
\$	_	\$	31,258	\$	_	\$	-	\$	_	\$	177,863	\$	238,379	\$	1,464,747

WHITESBORO INDEPENDENT SCHOOL DISTRICT COMBINING BALANCE SHEET NONMAJOR GOVERNMENTAL FUNDS AUGUST 31, 2023

_			699	Total		
Data			Bond	Nonmajor Governmental Funds		
Contro	l l	Co	nstruction			
Codes			Fund			
A	ASSETS					
1110	Cash and Cash Equivalents	\$	-	\$	943,078	
1120	Investments - Current		153,908		180,842	
1240	Due from Other Governments		-		494,735	
1000	Total Assets	\$	153,908	\$	1,618,655	
I	JABILITIES					
2160	Accrued Wages Payable	\$	-	\$	82,109	
2200	Accrued Expenditures		-		6,287	
2000	Total Liabilities		-		88,396	
F	UND BALANCES					
	Restricted Fund Balance:					
3450	Federal or State Funds Grant Restriction		-		960,109	
3470	Capital Acquisition and Contractural Obligation		153,908		153,908	
3490	Other Restricted Fund Balance		-		416,242	
3000	Total Fund Balances		153,908		1,530,259	
4000	Total Liabilities and Fund Balances	\$	153,908	\$	1,618,655	

THIS PAGE LEFT BLANK INTENTIONALLY

WHITESBORO INDEPENDENT SCHOOL DISTRICT COMBINING STATEMENT OF REVENUES, EXPENDITURES AND CHANGES IN FUND BALANCES - NONMAJOR GOVERNMENTAL FUNDS FOR THE YEAR ENDED AUGUST 31, 2023

	211	240	255	263
Data	ESEA I, A	National	ESEA II, A	Title III, A
Control	Improving	Breakfast and	Training and	English Lang.
Codes	Basic Progra	m Lunch Program	Recruiting	Acquisition
REVENUES:				
5700 Total Local and Intermediate Sources	\$	- \$ 187,090		\$ -
5800 State Program Revenues		- 62,678	-	-
5900 Federal Program Revenues	355,7	83 1,303,231	45,978	6,677
5020 Total Revenues	355,7	83 1,552,999	45,978	6,677
EXPENDITURES:				
Current:				
0011 Instruction	355,7	- 83	45,978	6,677
0012 Instructional Resources and Media Services		-	-	-
0023 School Leadership			-	-
0034 Student (Pupil) Transportation	•		-	-
0035 Food Services	•	1,695,633	-	-
0036 Extracurricular Activities 0051 Facilities Maintenance and Operations	,	-	-	-
one of the facilities Maintenance and Operations Security and Monitoring Services	•	-	-	-
Capital Outlay:		-	_	_
0081 Facilities Acquisition and Construction			-	-
6030 Total Expenditures	355,7	83 1,695,633	45,978	6,677
1200 Net Change in Fund Balance		(142,634	-	-
0100 Fund Balance - September 1 (Beginning)		1,102,743	-	-
3000 Fund Balance - August 31 (Ending)	\$	- \$ 960,109) \$ -	\$ -

	281	282	289	410	429	461	499	Total
]	ESSER II	ESSER III	ESEA	Instructional	School Safety	Campus	Local	Nonmajor
	CRRSA	ARP	Title IV	M aterials	& Security	Activity	Scholarship	Special
	Grant	Grant	Part A	Allotment	Grant	Funds	Funds	Revenue Funds
\$	- \$		\$ -	\$ -	\$ -	\$ 247,114 \$	3,220	\$ 437,424
Ψ	- p	_	φ - -	76,640	129,356	φ 2 + /,11+ φ	5,220	268,674
	29,477	653,269	22,207	-	-	-	_	2,416,622
	29,477	653,269	22,207	76,640	129,356	247,114	3,220	3,122,720
	-	338,131	-	76,640	-	199,393	-	1,022,602
	-	131,556	-	-	-	-	-	131,556
	-	-	-	-	-	15,948	-	15,948
	-	-	-	-	43,800	-	-	43,800
	-	-	-	-	-	-	-	1,695,633
	-	-	-	-	-	-	3,524	3,524
	29,477	183,582	-	-	85,556	-	-	298,615
	-	-	22,207	-	-	-	-	22,207
	-	-	-	-	-	-	-	-
	29,477	653,269	22,207	76,640	129,356	215,341	3,524	3,233,885
	-	-	-	-	-	31,773	(304)	(111,165)
	-	-				146,090	238,683	1,487,516
\$	- \$	_	\$ -	\$ -	\$ -	\$ 177,863 \$	238,379	\$ 1,376,351

WHITESBORO INDEPENDENT SCHOOL DISTRICT COMBINING STATEMENT OF REVENUES, EXPENDITURES AND CHANGES IN FUND BALANCES - NONMAJOR GOVERNMENTAL FUNDS FOR THE YEAR ENDED AUGUST 31, 2023

		699	Total
Data		Bond	Nonmajor
Control	Co	nstruction	Governmental
Codes		Fund	Funds
REVENUES:			
5700 Total Local and Intermediate Sources	\$	7,094 \$	444,518
5800 State Program Revenues	*	-	268,674
5900 Federal Program Revenues		-	2,416,622
5020 Total Revenues		7,094	3,129,814
EXPENDITURES:			
Current:			
0011 Instruction		-	1,022,602
0012 Instructional Resources and Media Services		-	131,556
0023 School Leadership		-	15,948
0034 Student (Pupil) Transportation		-	43,800
0035 Food Services		-	1,695,633
0036 Extracurricular Activities		-	3,524
0051 Facilities Maintenance and Operations		-	298,615
0052 Security and Monitoring Services		-	22,207
Capital Outlay:			
0081 Facilities Acquisition and Construction		7,165	7,165
6030 Total Expenditures		7,165	3,241,050
1200 Net Change in Fund Balance		(71)	(111,236)
0100 Fund Balance - September 1 (Beginning)		153,979	1,641,495
3000 Fund Balance - August 31 (Ending)	\$	153,908 \$	1,530,259

SUPPLEMENTARY INFORMATION REQUIRED TEXAS EDUCATION AGENCY SCHEDULES

WHITESBORO INDEPENDENT SCHOOL DISTRICT SCHEDULE OF DELINQUENT TAXES RECEIVABLE FISCAL YEAR ENDED AUGUST 31, 2023

	(1)	(2)	(3) Assessed/Appraised				
Last 10 Years Ended	Tax I	Tax Rates					
August 31	Maintenance	Debt Service	Value for School Tax Purposes				
014 and prior years	\$ 1.170000	\$ 0.230000	\$ 60	7,534,704			
015	1.170000	0.230000	64	3,345,159			
016	1.170000	0.230000	65	7,949,341			
017	1.170000	0.230000	69	9,797,684			
018	1.170000	0.215000	74	5,347,872			
019	1.170000	0.195000	81	0,195,048			
020	1.068350	0.195000	88	8,560,225			
021	1.054700	0.195000	92	9,392,928			
022	1.000400	0.195000	99	7,868,583			
O23 (School year under audit)	0.942900	0.195000	1,27	5,261,837			
000 TOTALS							

8000 Total Taxes Refunded Under Section 26.115, Tax Code

(10) Beginning Balance 9/1/2022	(20) Current Year's Total Levy	(31) Maintenance Collections		(32) Debt Service Collections	(40) Entire Year's Adjustments	(50) Ending Balance 8/31/2023
\$ 97,029 \$	-	\$ 3,7	777 \$	742		\$ 91,083
23,053	-	8	322	162	(105)	21,964
44,268	-	1,3	363	268	(98)	42,539
48,585	-	2,4	108	473	(148)	45,556
37,896	-	7,3	338	1,348	(1,288)	27,922
48,660	-	11,3	310	1,885	(1,226)	34,239
67,475	-	18,0)40	3,293	(1,045)	45,097
108,801	-	31,2	295	5,786	(5,228)	66,492
331,881	-	135,5	585	26,429	(55,424)	114,443
-	14,511,204	11,657,4	162	2,410,866	-	442,876
\$ 807,648 \$	14,511,204	\$ 11,869,4	<u> </u>	2,451,252	\$ (65,989)	\$ 932,211

8,205

WHITESBORO INDEPENDENT SCHOOL DISTRICT SCHEDULE OF REVENUES, EXPENDITURES, AND CHANGES IN FUND BALANCE BUDGET AND ACTUAL - CHILD NUTRITION PROGRAM FOR THE YEAR ENDED AUGUST 31, 2023

Data Control		Budgeted	Amo	unts	Actual Amounts (GAAP BASIS)	F	Variance With Final Budget Positive or	
Codes		Original		Final			(Negative)	
REVENUES:								
5700 Total Local and Intermediate Sources 5800 State Program Revenues 5900 Federal Program Revenues	\$	180,000 36,000 1,220,000	\$	188,500 59,800 1,395,805	\$ 187,090 62,678 1,303,231	\$	(1,410) 2,878 (92,574)	
5020 Total Revenues EXPENDITURES: Current:		1,436,000		1,644,105	1,552,999		(91,106)	
0035 Food Services		1,702,620		1,699,352	1,695,633		3,719	
6030 Total Expenditures		1,702,620		1,699,352	1,695,633		3,719	
1200 Net Change in Fund Balances		(266,620)		(55,247)	(142,634)		(87,387)	
0100 Fund Balance - September 1 (Beginning)		1,102,743		1,102,743	1,102,743		-	
3000 Fund Balance - August 31 (Ending)	\$	836,123	\$	1,047,496	\$ 960,109	\$	(87,387)	

WHITESBORO INDEPENDENT SCHOOL DISTRICT SCHEDULE OF REVENUES, EXPENDITURES, AND CHANGES IN FUND BALANCE BUDGET AND ACTUAL - DEBT SERVICE FUND FOR THE YEAR ENDED AUGUST 31, 2023

Data Control		Budgeted	unts	Actual Amounts (GAAP BASIS)		Variance With Final Budget Positive or		
Codes		Original		Final			(Negative)	
REVENUES:								
5700 Total Local and Intermediate Sources 5800 State Program Revenues	\$	2,806,384	\$	2,559,675 83,000	\$	2,581,409 69,190	\$	21,734 (13,810)
5020 Total Revenues EXPENDITURES: Debt Service:		2,806,384		2,642,675		2,650,599		7,924
 0071 Principal on Long-Term Liabilities 0072 Interest on Long-Term Liabilities 0073 Bond Issuance Cost and Fees 		1,595,000 62,250 3,000		1,555,000 104,895 3,000		1,555,000 104,895 1,500		- - 1,500
6030 Total Expenditures		1,660,250		1,662,895		1,661,395		1,500
1200 Net Change in Fund Balances		1,146,134		979,780		989,204		9,424
0100 Fund Balance - September 1 (Beginning)		932,338		932,338		932,338		-
3000 Fund Balance - August 31 (Ending)	\$	2,078,472	\$	1,912,118	\$	1,921,542	\$	9,424

WHITESBORO INDEPENDENT SCHOOL DISTRICT STATE COMPENSATORY EDUCATION AND BILINGUAL EDUCATION PROGRAM EXPENDITURES FOR THE YEAR ENDED AUGUST 31, 2023

	Section A: Compensatory Education Programs	
AP1	Did your LEA expend any state compensatory education program state allotment funds during the district's fiscal year?	Yes
AP2	Does the LEA have written policies and procedures for its state compensatory education program?	Yes
AP3	List the total state allotment funds received for state compensatory education programs during the district's fiscal year.	\$1,397,319
AP4	List the actual direct program expenditures for state compensatory education programs during the LEA's fiscal year.	\$2,109,823
	Section B: Bilingual Education Programs	
AP5	Did your LEA expend any bilingual education program state allotment funds during the LEA's fiscal year?	Yes
AP6	Does the LEA have written policies and procedures for its bilingual education program?	Yes
AP7	List the total state allotment funds received for bilingual education programs during the LEA's fiscal year.	\$73,135
AP8	List the actual direct program expenditures for bilingual education programs during the LEA's fiscal year.	\$45,251

FEDERAL AWARDS SECTION

Morgan, Davis, & Company, P.C. Post Office Box 8158 Greenville, Texas 75404

Report on Internal Control Over Financial Reporting and on Compliance and Other Matters Based on an Audit of Financial Statements Performed in Accordance with *Government Auditing Standards*

Independent Auditor's Report

Whitesboro Independent School District 115 Fourth Street Whitesboro, Texas 76273

We have audited, in accordance with the auditing standards generally accepted in the United States of America and the standards applicable to financial audits contained in *Government Auditing Standards* issued by the Comptroller General of the United States, the financial statements of the governmental activities, each major fund, and the aggregate remaining fund information of Whitesboro Independent School District, as of and for the year ended August 31, 2023 and the related notes to the financial statements, which collectively comprise the District's basic financial statements, and have issued our report thereon dated December 29, 2023.

Report on Internal Control Over Financial Reporting

In planning and performing our audit of the financial statements, we considered the District's internal control over financial reporting (internal control) as a basis for designing audit procedures that are appropriate in the circumstances for the purpose of expressing our opinions on the financial statements, but not for the purpose of expressing an opinion on the effectiveness of the District's internal control. Accordingly, we do not express an opinion on the effectiveness of the District's internal control.

A deficiency in internal control exists when the design or operation of a control does not allow management or employees, in the normal course of performing their assigned functions, to prevent, or detect and correct, misstatements on a timely basis. A material weakness is a deficiency, or a combination of deficiencies, in internal control, such that there is a reasonable possibility that a material misstatement of the entity's financial statements will not be prevented, or detected and corrected on a timely basis. A significant deficiency is a deficiency, or a combination of deficiencies, in internal control that is less severe than a material weakness, yet important enough to merit attention by those charged with governance.

Our consideration of internal control was for the limited purpose described in the first paragraph of this section and was not designed to identify all deficiencies in internal control that might be material weaknesses or significant deficiencies. Given these limitations, during our audit we did not identify any deficiencies in internal control that we consider to be material weaknesses. However, material weaknesses may exist that have not been identified.

Report on Compliance and Other Matters

As part of obtaining reasonable assurance about whether the District's financial statements are free from material misstatement, we performed tests of its compliance with certain provisions of laws, regulations, contracts, and grant agreements, noncompliance with which could have a direct and material effect on the financial statements. However, providing an opinion on compliance with those provisions was not an objective of our audit, and accordingly, we do not express such an opinion. The results of our tests disclosed no instances of noncompliance or other matters that are required to be reported under *Government Auditing Standards*.

Purpose of this Report

The purpose of this report is solely to describe the scope of our testing of internal control and compliance and the results of that testing, and not to provide an opinion on the effectiveness of the entity's internal control or on compliance. This report is an integral part of an audit performed in accordance with *Government Auditing Standards* in considering the entity's internal control and compliance. Accordingly, this communication is not suitable for any other purpose.

/s/ Morgan, Davis & Company, P.C.

Morgan, Davis, & Company, P.C. Greenville, Texas December 29, 2023

Morgan, Davis & Company, P.C. Post Office Box 8158

Greenville, Texas 75404

Report on Compliance for Each Major Federal Program and Report on Internal Control Over Compliance Required by Uniform Guidance

Independent Auditor's Report

Whitesboro Independent School District 115 Fourth Street Whitesboro, Texas 76273

Report on Compliance for Each Major Federal Program

Opinion on Each Major Federal Program

We have audited Whitesboro Independent School District's compliance with the types of compliance requirements identified as subject to audit in the *OMB Compliance Supplement* that could have a direct and material effect on each of Whitesboro Independent School District's major federal programs for the year ended August 31, 2023. Whitesboro Independent School District's major federal programs are identified in the summary of auditor's results section of the accompanying schedule of findings and questioned costs.

In our opinion, Whitesboro Independent School District complied, in all material respects, with the types of compliance requirements referred to above that could have a direct and material effect on each of its major federal programs for the year ended August 31, 2023.

Basis for Opinion on Each Major Federal Program

We conducted our audit of compliance in accordance with auditing standards generally accepted in the United States of America (GAAS); the standards applicable to financial audits contained in *Government Auditing Standards*, issued by the Comptroller General of the United States (GAS); and the audit requirements of Title 2 U.S. *Code of Federal Regulations* Part 200, *Uniform Administrative Requirements, Cost Principles, and Audit Requirements for Federal Awards* (Uniform Guidance). Our responsibility under those standards and the Uniform Guidance are further described in the Auditor's Responsibilities for the Audit of Compliance section of our report.

We are required to be independent of the District and to meet our other ethical responsibilities in accordance with relevant ethical requirements related to our audit. We believe that the audit evidence we have obtained is sufficient and appropriate to provide a basis for our opinion on compliance for each major federal program. Our audit does not provide a legal determination of the District's compliance with the compliance requirements referred to above.

Responsibilities of Management for Compliance

Management is responsible for compliance with the requirements referred to above and for the design, implementation, and maintenance of effective internal control over compliance with the requirements of laws, statutes, regulations, rules and provisions of contracts or grant agreements applicable to the District's federal programs.

Auditor's Responsibilities for the Audit of Compliance

Our objectives are to obtain reasonable assurance about whether material noncompliance with the compliance requirements referred to above occurred, whether due to fraud or error, and to express an opinion on the District's compliance based on our audit. Reasonable assurance is a high level of assurance but is not absolute assurance and therefore is not a guarantee that an audit conducted in accordance with GAAS, *Governmental Auditing Standards*, and the Uniform Guidance will always detect material noncompliance when it exists. The risk of not detecting material noncompliance resulting from fraud is higher than that resulting from error, as fraud may involve collusion, forgery, intentional omissions, misrepresentations, or the override of internal control. Noncompliance with the compliance requirements referred to above is considered material, if there is a substantial likelihood that, individually or in the aggregate, it would influence the judgment made by a reasonable user of the report on compliance about the District's compliance with the requirements of each major federal program as a whole.

In performing an audit in accordance with GAAS, Government Auditing Standards, and the Uniform Guidance, we

- Exercise professional judgment and maintain professional skepticism throughout the audit.
- Identify and assess the risks of material noncompliance, whether due to fraud or error, and design and perform audit
 procedures responsive to those risks. Such procedures include examining, on a test basis, evidence regarding the
 District's compliance with the compliance requirements referred to above and performing such other procedures as we
 considered necessary in the circumstances.
- Obtain an understanding of the District's internal control over compliance relevant to the audit in order to design audit procedures that are appropriate in the circumstances and to test and report on internal control over compliance in accordance with the Uniform Guidance, but not for the purpose of expressing an opinion on the effectiveness of the District's internal control over compliance. Accordingly, no such opinion is expressed.

We are required to communicate with those charged with governance regarding, among other matters, the planned scope and timing of the audit and any significant deficiencies and material weaknesses in internal control over compliance that we identified during the audit.

Report on Internal Control Over Compliance

A deficiency in internal control over compliance exists when the design or operation of a control over compliance does not allow management or employees, in the normal course of performing their assigned functions, to prevent, or detect and correct, noncompliance with a type of compliance requirement of a federal program on a timely basis. A material weakness in internal control over compliance, such that there is a reasonable possibility that material noncompliance with a type of compliance requirement of a federal program will not be prevented, or detected and corrected, on a timely basis. A significant deficiency in internal control over compliance is a deficiency, or a combination of deficiencies, in internal control over compliance with a type of compliance requirement of a federal program that is less severe than a material weakness in internal control over compliance, yet important enough to merit attention by those charged with governance.

Our consideration of internal control over compliance was for the limited purpose described in the Auditor's Responsibilities for the Audit of Compliance section above and was not designed to identify all deficiencies in internal control over compliance that might be material weaknesses or significant deficiencies in internal control over compliance. Given these limitations, during or audit we did not identify any deficiencies in internal control over compliance that we consider to be material weaknesses. However, material weaknesses or significant deficiencies in internal control over compliance may exist that have not been identified.

Our audit was not designed for the purpose of expressing an opinion on the effectiveness of internal control over compliance. Accordingly, no such opinion is expressed.

The purpose of this report on internal control over compliance is solely to describe the scope of our testing of internal control over compliance and the results of that testing based on the requirements of the Uniform Guidance. Accordingly, this report is not suitable for any other purpose.

/s/ Morgan, Davis & Company, P.C.

Morgan, Davis & Company, P.C. Greenville, Texas December 29, 2023

WHITESBORO INDEPENDENT SCHOOL DISTRICT

SCHEDULE OF FINDINGS AND QUESTIONED COSTS FOR THE YEAR ENDED AUGUST 31, 2023

Summary of Auditor's Results:

The type of report we issued on whether the financial statements of Whitesboro Independent School District were prepared in accordance with GAAP as an unmodified opinion.

With respect to internal control over financial reporting, we identified no material weaknesses and we reported no significant deficiencies.

We noted no noncompliance material to the financial statements,

With respect to internal control over major federal programs, we identified no material weaknesses and we reported no significant deficiencies.

The type of report we issued on compliance for major programs was an unmodified opinion.

We disclosed no audit findings which the auditor is required to report in accordance with 2 CFR 200.516(a).

We identified the following major programs:

COVID-19 – ESSER II – CRRSA Grant, Assistance Listing # 84.425D COVID-19 – ESSER III – ARP Grant, Assistance Listing # 84.425D

The dollar threshold used to distinguish between Type A and Type B programs was \$750,000.

The auditee does qualify as a low-risk auditee.

Financial Statements Findings:

There are no findings related to financial statements which are required to be reported in accordance with *Generally Accepted Auditing Standards*.

Federal Award Findings and Questioned Costs:

There are no findings or questioned costs related to federal awards which are required to be reported by 2 CFR 200.516(a).

WHITESBORO INDEPENDENT SCHOOL DISTRICT SCHEDULE OF STATUS OF PRIOR AUDIT FINDINGS FOR THE YEAR ENDED AUGUST 31, 2023

(Prepared by the District's Administration)

There were no prior audit findings which required corrective action.

WHITESBORO INDEPENDENT SCHOOL DISTRICT CORRECTIVE ACTION PLAN FOR THE YEAR ENDED AUGUST 31, 2023

(Prepared by the District's Administration)

There were no corrective actions necessary for the year ended August 31, 2023.

WHITESBORO INDEPENDENT SCHOOL DISTRICT SCHEDULE OF EXPENDITURES OF FEDERAL AWARDS FOR THE YEAR ENDED AUGUST 31, 2023

(1)	(2)	(3)	(4)
FEDERAL GRANTOR/	Federal	Pass-Through	
PASS-THROUGH GRANTOR/	Assistance	Entity Identifying	Federal
PROGRAM or CLUSTER TITLE	Listing No.	Number	Expenditures
U.S. DEPARTMENT OF EDUCATION			
Passed Through Texas Education Agency			
ESEA, Title I, Part A - Improving Basic Programs	84.010A	23610101057950	\$ 355,783
Title III, Part A - English Language Acquisition	84.365 A	23615002057950	6,677
ESEA, Title II, Part A, Teacher Principal Training	84.367 A	23694501057950	45,978
ESEA, Title IV, Part A	84.424 A	23680101057950	22,207
COVID-19 - ESSER II - CRRSA Grant	84.425D	21521001057950	29,477
COVID-19 - ESSER III - ARP Grant	84.425D	21528001057950	653,269
Total Assistance Listing Number 84.425			682,746
Total Passed Through Texas Education Agency			1,113,391
TOTAL U.S. DEPARTMENT OF EDUCATION			1,113,391
U.S. DEPARTMENT OF AGRICULTURE			
Passed Through the Texas Department of Agriculture			
*School Breakfast Program	10.553	71402301	346,757
*National School Lunch Program - Cash Assistance	10.555	71302301	730,261
*National School Lunch Prog Non-Cash Assistance	10.555	71302301	156,803
*COVID-19 - Supply Chain Assistance	10.555	N/A	43,266
Total Assistance Listing Number 10.555			930,330
*Summer Feeding Program - Cash Assistance	10.559	N/A	26,144
Total Child Nutrition Cluster			1,303,231
Watershed Protection & Flood Control	10.904	N/A	177,505
Total Passed Through the Texas Department of Agriculture			1,480,736
TOTAL U.S. DEPARTMENT OF AGRICULTURE			1,480,736
TOTAL EXPENDITURES OF FEDERAL AWARDS			\$ 2,594,127
TO THE EAST OF THE PROPERTY OF			2,371,127

WHITESBORO INDEPENDENT SCHOOL DISTRICT NOTES ON ACCOUNTING POLICIES FOR FEDERAL AWARDS YEAR ENDED AUGUST 31, 2023

- 1. For all federal programs, the District uses the fund types specified in Texas Education Agency's *Financial Accountability System Resource Guide*. Special revenue funds are used to account for resources restricted to, or designated for, specific purposes by a grantor. Federal and state financial assistance is generally accounted for in a Special Revenue Fund.
- 2. The accounting and financial reporting treatment applied to a fund is determined by its measurement focus. The Governmental Fund types are accounted for using a current financial resources measurement focus. All Federal grant funds were accounted for in a Special Revenue Fund or, in some instances, in the General Fund which are Governmental Fund type funds. With this measurement focus, only current assets and current liabilities and the fund balance are included on the balance sheet. Operating statements of these funds present increases and decreases in net current assets. The modified accrual basis of accounting is used for the Governmental Fund types. This basis of accounting recognizes revenues in the accounting period in which they become susceptible to accrual, i.e., both measurable and available, and expenditures in the accounting period in which the fund liability is incurred, if measurable, except for unmatured interest on General Long-Term Debt, which is recognized when due, and certain compensated absences and claims and judgments, which are recognized when the obligations are expected to be liquidated with expendable available financial resources. Federal grant funds are considered to be earned to the extent of expenditures made under the provisions of the grant, and, accordingly, when such funds are received, they are recorded as unearned revenues until earned.
- 3. The District must submit to the pass-through entity no later than 90 calendar days (or an earlier date as agreed upon by the pass-through entity and the District) after the end date of the period of performance, all financial, performance, and other reports as required by the terms and conditions of the Federal award. The Federal awarding agency or pass-through entity may approve extension when requested and justified by the non-Federal entity, as applicable (2 CFR 200.344(a)). Unless the Federal awarding agency of pass-through entity authorizes an extension, a non-Federal entity must liquidate all financial obligations incurred under the Federal award no later than 120 calendar days after the end date of the period of performance as specified in the terms and conditions of the Federal award. (2 CFR 200.344(b)).
- 4. The District has elected to not use the 10% de minimis cost rate as allowed under the Uniform Guidance.
- 5. Assistance Listing numbers for commodity assistance are the Assistance Listing numbers of the programs under which USDA donated the commodities.
- 6. Reconciliation Information:

Amount reported on the Schedule of Expenditures of Federal awards	\$2,594,127
Federal Program Revenue Reported on Exhibit C-3	\$ 2,594,127

SCHOOLS FIRST QUESTIONNAIRE

Whitesboro Independent School District


Fiscal Year 2023

SF1	Was there an unmodified opinion in the Annual Financial Report on the financial statements as a whole?	Yes
SF2	Were there any disclosures in the Annual Financial Report and/or other sources of information concerning nonpayment of any terms of any debt agreement?	No
SF3	Did the school district make timely payments to the Teachers Retirement System (TRS), Texas Workforce Commission (TWC), Internal Revenue Service (IRS), and other government agencies? (If there was a warrant hold not cleared in 30 days, then not timely.)	Yes
SF4	Was the school district issued a warrant hold? (Yes even if cleared within 30 days.)	No
SF5	Did the Annual Financial Report disclose any instances of material weaknesses in internal controls over financial reporting and compliance for local, state or federal funds?	No
SF6	Was there any disclosure in the Annual Financial Report of material noncompliance for grants, contracts, and laws related to local, state, or federal funds?	No
SF7	Did the school district post the required financial information on its website in accordance with Government Code, Local Govenment Code, Texas Education Code, Texas Administrative Code and other statutes, laws and rules in effect at the fiscal year end?	Yes
SF8	Did the school board members discuss the school district's property values at a board meeting within 120 days before the school district adopted its budget?	Yes
SF9	Total accumulated accretion on CABs included in government-wide financial statements at fiscal year end.	\$0

THIS PAGE LEFT BLANK INTENTIONALLY

APPENDIX E

THE PERMANENT SCHOOL FUND GUARANTEE PROGRAM



THE PERMANENT SCHOOL FUND GUARANTEE PROGRAM

This disclosure statement provides information relating to the program (the "Guarantee Program") administered by the Texas Education Agency (the "TEA") with respect to the Texas Permanent School Fund guarantee of tax-supported bonds issued by Texas school districts and the guarantee of revenue bonds issued by or for the benefit of Texas charter districts. The Guarantee Program was authorized by an amendment to the Texas Constitution in 1983 and is governed by Subchapter C of Chapter 45 of the Texas Education Code, as amended (the "Act"). While the Guarantee Program applies to bonds issued by or for both school districts and charter districts, as described below, the Act and the program rules for the two types of districts have some districtions. For convenience of description and reference, those aspects of the Guarantee Program that are applicable to school district bonds and to charter district bonds are referred to herein as the "School District Bond Guarantee Program" and the "Charter District Bond Guarantee Program," respectively.

Some of the information contained in this Section may include projections or other forward- looking statements regarding future events or the future financial performance of the Texas Permanent School Fund (the "PSF" or the "Fund"). Actual results may differ materially from those contained in any such projections or forward-looking statements.

During the 87th Regular Session of the Texas Legislature (the "87th Regular Session"), which concluded on May 31, 2021, Senate Bill 1232 ("SB 1232") was enacted and became effective on September 1, 2021. SB 1232 provided for a variety of changes to the operations and management of the Fund, including the creation of the Permanent School Fund Corporation (the "PSF Corporation"), and the delegation of responsibility to manage the portion of the Fund previously under the management supervision of the State Board of Education (the "SBOE") to the PSF Corporation. SB 1232 also required changes with respect to the management of certain investments previously made at the discretion of the Texas School Land Board (the "SLB"), including limiting the types of investments that may be made by the SLB and mandating the transfer of cash and certain other investment properties from the SLB to the PSF Corporation.

The regular session of the 88th Texas Legislature (the "Legislature") was held from January 10, 2023, to May 29, 2023. As of the date of this disclosure, there have been four special sessions held, with the fourth special session ending December 5, 2023. The Texas Governor may call one or more additional special sessions. During this time, the Legislature may enact laws that materially change current law as it relates to the Guarantee Program, the TEA, the SBOE, the Act, the PSF Corporation, and Texas school finance generally. No representation is made regarding any actions the Legislature has taken or may take, but the TEA, SBOE, and PSF Corporation monitor and analyze legislation for any developments applicable thereto.

History and Purpose

The PSF supports the State's public school system in two major ways: distributions to the constitutionally established Available School Fund (the "ASF"), as described below, and the guarantee of school district and charter district issued bonds through the Guarantee Program. The PSF was created in 1845 and received its first significant funding with a \$2,000,000 appropriation by the Legislature in 1854 expressly for the benefit of the public schools of Texas, with the sole purpose of assisting in the funding of public education for present and future generations. The Constitution of 1876 described that the PSF would be "permanent," and stipulated that certain lands and all proceeds from the sale of these lands should also constitute the PSF. Additional acts later gave more public domain land and rights to the PSF. In 1953, the U.S. Congress passed the Submerged Lands Act that relinquished to coastal states all rights of the U.S. navigable waters within state boundaries. If the State, by law, had set a larger boundary prior to or at the time of admission to the Union, or if the boundary had been approved by Congress, then the larger boundary applied. After three years of litigation (1957-1960), the U.S. Supreme Court on May 31, 1960, affirmed Texas' historic three marine leagues (10.35 miles) seaward boundary. Texas proved its submerged lands property rights to three leagues into the Gulf of Mexico by citing historic laws and treaties dating back to 1836. All lands lying within that limit belong to the PSF. The proceeds from the sale and the mineral-related rental of these lands, including bonuses, delay rentals and royalty payments, become the corpus of the Fund. Prior to the approval by the voters of the State of an amendment to the constitutional provision under which the Fund was established and administered, which occurred on September 13, 2003 (the "Total Return Constitutional Amendment"), and which is further described below, only the income produced by PSF could be used to complement taxes in foral reven

On November 8, 1983, the voters of the State approved a constitutional amendment that provides for the guarantee by the PSF of bonds issued by school districts. On approval by the State Commissioner of Education (the "Education Commissioner"), bonds properly issued by a school district are fully guaranteed by the PSF. See "The School District Bond Guarantee Program."

In 2011, legislation was enacted that established the Charter District Bond Guarantee Program as a new component of the Guarantee Program. That legislation authorized the use of the PSF to guarantee revenue bonds issued by or for the benefit of certain open-enrollment charter schools that are designated as "charter districts" by the Education Commissioner. On approval by the Education Commissioner, bonds properly issued by a charter district participating in the Guarantee Program are fully guaranteed by the PSF. The Charter District Bond Guarantee Program became effective on March 3, 2014. See "The Charter District Bond Guarantee Program."

State law also permits charter schools to be chartered and operated by school districts and other political subdivisions, but bond financing of facilities for school district-operated charter schools is subject to the School District Bond Guarantee Program, not the Charter District Bond Guarantee Program.

While the School District Bond Guarantee Program and the Charter District Bond Guarantee Program relate to different types of bonds issued for different types of Texas public schools, and have different program regulations and requirements, a bond guaranteed under either part of the Guarantee Program has the same effect with respect to the guarantee obligation of the Fund thereto, and all guaranteed bonds are aggregated for purposes of determining the capacity of the Guarantee Program (see "Capacity Limits for the Guarantee Program"). The Charter District Bond Guarantee Program as enacted by State law has not been

reviewed by any court, nor has the Texas Attorney General (the "Attorney General") been requested to issue an opinion, with respect to its constitutional validity.

Audited financial information for the PSF is provided annually through the PSF Corporation's Annual Comprehensive Financial Report (the "Annual Report"), which is filed with the Municipal Securities Rulemaking Board ("MSRB"). Due to the establishment of the PSF Corporation, the most recent financial statements include several restatements related thereto. The SLB's land and real assets investment operations, which are part of the PSF as described below, are also included in the annual financial report of the Texas General Land Office (the "GLO") that is included in the annual comprehensive report of the State of Texas. The Annual Report includes the Message of the Chief Executive Officer of the PSF Corporation (the "Message") and the Management's Discussion and Analysis ("MD&A"). The Annual Report for the year ended August 31, 2023, as filed with the MSRB in accordance with the PSF undertaking and agreement made in accordance with Rule 15c2-12 ("Rule 15c2-12") of the United States Securities and Exchange Commission (the "SEC"), as described below, is hereby incorporated by reference into this disclosure. Information included herein for the year ended August 31, 2023, is derived from the audited financial statements of the PSF, which are included in the Annual Report as it is filed and posted. Reference is made to the Annual Report for the complete Message and MD&A for the year ended August 31, 2023, and for a description of the financial results of the PSF for the year ended August 31, 2023, the most recent year for which audited financial information regarding the Fund is available. The 2023 Annual Report speaks only as of its date and the TEA has not obligated itself to update the 2023 Annual Report or any other Annual Report. The PSF Corporation posts (i) each Annual Report, which includes statistical data regarding the Fund as of the close of each fiscal year, and (iv) monthly updates with respect to the capacity of the Guarantee Program (collectively, the "Web Site Materials") on the PSF Corporation's web

Management and Administration of the Fund

The Texas Constitution and applicable statutes delegate to the SBOE and the PSF Corporation the authority and responsibility for investment of the PSF's financial assets. The SBOE consists of 15 members who are elected by territorial districts in the State to four-year terms of office. The PSF Corporation is a special-purpose governmental corporation and instrumentality of the State entitled to sovereign immunity, and is governed by a nine-member board of directors (the "PSFC Board"), which consists of five members of the SBOE, the Land Commissioner, and three appointed members who have substantial background and expertise in investments and asset management, with one member being appointed by the Land Commissioner and the other two appointed by the Governor with confirmation by the Senate.

The PSF's non-financial real assets, including land, mineral and royalty interests, and individual real estate holdings, are held by the GLO and managed by the SLB. The SLB is required to send PSF mineral and royalty revenues to the PSF Corporation for investment, less amounts specified by appropriation to be retained by the SLB.

The Texas Constitution provides that the Fund shall be managed though the exercise of the judgment and care under the circumstances then prevailing which persons of ordinary prudence, discretion, and intelligence exercise in the management of their own affairs, not in regard to speculation, but in regard to the permanent disposition of their funds, considering the probable income therefrom as well as the probable safety of their capital (the "Prudent Person Standard"). In accordance with the Texas Constitution, the SBOE views the PSF as a perpetual endowment, and the Fund is managed as an endowment fund with a long-term investment horizon. For a detailed description of the PSFC Board's investment objectives, as well as a description of the PSFC's roles and responsibilities in managing and administering the fund, see the IPS (available on the PSF Corporation's website).

As described below, the Total Return Constitutional Amendment restricts the annual pay-out from the Fund to both (i) 6% of the average of the market value of the Fund, excluding real property, on the last day of each of the sixteen State fiscal quarters preceding the Regular Session of the Legislature that begins before that State fiscal biennium, and (ii) the total-return on all investment assets of the Fund over a rolling ten-year period.

By law, the Education Commissioner is appointed by the Governor, with Senate confirmation, and assists the SBOE, but the Education Commissioner can neither be hired nor dismissed by the SBOE. The PSF Corporation has also engaged outside counsel to advise it as to its duties with respect to the Fund, including specific actions regarding the investment of the PSF to ensure compliance with fiduciary standards, and to provide transactional advice in connection with the investment of Fund assets in non-traditional investments. TEA's General Counsel provides legal advice to the SBOE but will not provide legal advice directly to the PSF Corporation.

The Total Return Constitutional Amendment shifted administrative costs of the Fund from the ASF to the PSF, providing that expenses of managing the PSF are to be paid "by appropriation" from the PSF. In January 2005, the Attorney General issued a legal opinion, Op. Tex. Att'y Gen. No. GA-0293 (2005), stating that the Total Return Constitutional Amendment does not require the SBOE to pay from such appropriated PSF funds the indirect management costs deducted from the assets of a mutual fund or other investment company in which PSF funds have been invested.

The Act requires that the Education Commissioner prepare, and the SBOE approve, an annual status report on the Guarantee Program (which is included in the Annual Report). The State Auditor audits the financial statements of the PSF, which are separate from other financial statements of the State. Additionally, not less than once each year, the PSFC Board must submit an audit

report to the Legislative Budget Board ("LBB") regarding the operations of the PSF Corporation. The PSF Corporation may contract with a certified public accountant or the State Auditor to conduct an independent audit of the operations of the PSF Corporation, but such authorization does not affect the State Auditor's authority to conduct an audit of the PSF Corporation in accordance with State laws.

With respect to the 2024-2025 State biennium, and for subsequent biennia, the PSF Corporation is required to submit a legislative appropriations request ("LAR") to the LBB and the Office of the Governor that details a request for appropriation of funds to enable the PSF Corporation to carry out its responsibilities for the investment management of the Fund. The requested funding, budget structure, and riders are sufficient to fully support all operations of the PSF Corporation in state fiscal years 2024 and 2025. As described therein, the LAR is designed to provide the PSF Corporation with the ability to operate as a stand-alone state entity in the State budget while retaining the flexibility to fulfill its fiduciary duty and provide oversight and transparency to the Legislature and Governor.

The Total Return Constitutional Amendment

The Total Return Constitutional Amendment requires that PSF distributions to the ASF be determined using a "total-return-based" that provides that the total amount distributed from the Fund to the ASF: (1) in each year of a State fiscal biennium must be an amount that is not more than 6% of the average of the market value of the Fund, excluding real property (the "Distribution Rate"), on the last day of each of the sixteen State fiscal quarters preceding the Regular Session of the Legislature that begins before that State fiscal biennium, in accordance with the rate adopted by: (a) a vote of two-thirds of the total membership of the SBOE, taken before the Regular Session of the Legislature convenes or (b) the Legislature by general law or appropriation, if the SBOE does not adopt a rate as provided by clause (a); and (2) over the ten-year period consisting of the current State fiscal year and the nine preceding State fiscal years may not exceed the total return on all investment assets of the Fund over the same ten-year period (the "Ten Year Total Return"). In April 2009, the Attorney General issued a legal opinion, Op. Tex. Att'y Gen. No. GA-0707 (2009) ("GA-0707"), with regard to certain matters pertaining to the Distribution Rate and the determination of the Ten Year Total Return. In GA-0707 the Attorney General opined, among other advice, that (i) the Ten Year Total Return should be calculated on an annual basis, (ii) a contingency plan adopted by the SBOE, to permit monthly transfers equal in aggregate to the annual Distribution Rate to be halted and subsequently made up if such transfers temporarily exceed the Ten Year Total Return, is not prohibited by State law, provided that such contingency plan applies only within a fiscal year time basis, not on a biennium basis, and (iii) the amount distributed from the Fund in a fiscal year may not exceed 6% of the average of the market value of the Fund or the Ten Year Total Return. In accordance with GA-0707, in the event that the Ten Year Total Return is exceed

In determining the Distribution Rate, the SBOE has adopted the goal of maximizing the amount distributed from the Fund in a manner designed to preserve "intergenerational equity." The definition of intergenerational equity that the SBOE has generally followed is the maintenance of purchasing power to ensure that endowment spending keeps pace with inflation, with the ultimate goal being to ensure that current and future generations are given equal levels of purchasing power in real terms. In making this determination, the SBOE takes into account various considerations, and relies upon PSF Corporation and TEA staff and external investment consultants, which undertake analysis for long-term projection periods that includes certain assumptions. Among the assumptions used in the analysis are a projected rate of growth of student enrollment State-wide, the projected contributions and expenses of the Fund, projected returns in the capital markets and a projected inflation rate.

The Texas Constitution also provides authority to the GLO or another entity (described in statute as the SLB or the PSF Corporation) that has responsibility for the management of revenues derived from land or other properties of the PSF to determine whether to transfer an amount each year to the ASF from the revenue derived during the current year from such land or properties. The Texas Constitution limits the maximum transfer to the ASF to \$600 million in each year from the revenue derived during that year from the PSF from the GLO, the SBOE or another entity to the extent such entity has the responsibility for the management of revenues derived from such land or other properties. Any amount transferred to the ASF pursuant to this constitutional provision is excluded from the 6% Distribution Rate limitation applicable to SBOE transfers.

The following table shows amounts distributed to the ASF from the portions of the Fund administered by the SBOE (the "PSF(SBOE)"), the PSF Corporation (the "PSF(CORP)"), and the SLB (the "PSF(SLB)").

Annual Distributions to the Available School Fund¹

Fiscal Year Ending	<u>2014</u>	<u>201</u> 5	<u>2016</u>	<u>2017</u>	<u>2018</u>	<u>2019</u>	<u>2020</u>	<u>2021</u>	<u>2022</u>	2023 ²
PSF(CORP) Distribution	\$ -	\$ -	\$ -	\$ -	\$ -	\$ -	\$ -	\$ -	\$ -	\$ 2,076
PSF(SBOE) Distribution	839	839	1,056	1,056	1,236	1,236	1,102	1,102	1,731	-
PSF(SLB) Distribution	0	0	0	0	0	300	600	600 ³	415	115
Per Student Distribution	175	173	215	212	247	306	347	341	432	440

¹ In millions of dollars. Source: Annual Report for year ended August 31, 2023.

² Reflects the first fiscal year in which distributions were made by the PSF Corporation.

³ In September 2020, the SBOE approved a special, one-time transfer of \$300 million from the portion of the PSF managed by the SBOE to the portion of the PSF managed by the SLB, which amount is to be transferred to the ASF by the SLB in fiscal year

2021. In approving the special transfer, the SBOE determined that the transfer was in the best interest of the PSF due to the historic nature of the public health and economic circumstances resulting from the COVID-19 pandemic and its impact on the school children of Texas.

In November 2022, the SBOE approved a \$3.1 billion distribution to the ASF for State fiscal biennium 2024-2025. In making its determination of the 2024-2025 Distribution Rate, the SBOE took into account the announced planned distribution to the ASF by the SLB of \$1.2 billion for the biennium.

Efforts to achieve the intergenerational equity objective, as described above, result in changes in the Distribution Rate for each biennial period. The following table sets forth the Distribution Rates announced by the SBOE in the fall of each even-numbered year to be applicable for the following biennium.

 State Fiscal Biennium
 2008-09
 2010-11
 2012-13
 2014-15
 2016-17
 2018-19
 2020-21
 2022-23
 2024-25

 SBOE Distribution Rate¹
 3.5%
 2.5%
 4.2%
 3.3%
 3.5%
 3.7%
 2.974%
 4.18%
 3.32%²

PSF Corporation Strategic Asset Allocation

The PSFC Board sets the asset allocation policy for the Fund, including determining the available asset classes for investment and approving target percentages and ranges for allocation to each asset class, with the goal of delivering a long-term risk adjusted return through all economic and market environments. Effective January 1, 2023, the IPS includes a combined asset allocation for all Fund assets (consisting of assets transferred for management to the PSF Corporation from the SBOE and the SLB). The IPS provides that the Fund's investment objectives are as follows:

- Generate distributions for the benefit of public schools in Texas;
- Maintain the purchasing power of the Fund, after spending and inflation, in order to maintain intergenerational equity with respect to distributions from the Fund;
- Provide a maximum level of return consistent with prudent risk levels, while maintaining sufficient liquidity needed to support Fund obligations; and
- Maintain a AAA credit rating, as assigned by a nationally recognized securities rating organization.

The table below sets forth the current asset allocation of the Fund that was adopted February 2024 (which is subject to change from time to time):

	Strategic Asset	Range			
Asset Class	Allocation	Min	Max		
Cash	2.0%	0.0%	7.0%		
Core Bonds	10.0%	5.0%	15.0%		
High Yield	2.0%	0.0%	7.0%		
Bank Loans	4.0%	0.0%	9.0%		
Treasury Inflation Protected Securities	2.0%	0.0%	7.0%		
Large Cap Equity	14.0%	9.0%	19.0%		
Small/Mid-Cap Equity	6.0%	1.0%	11.0%		
Non-US Developed Equity	7.0%	2.0%	12.0%		
Absolute Return	3.0%	0.0%	8.0%		
Real Estate	12.0%	7.0%	17.0%		
Private Equity	20.0%	10.0%	30.0%		
Private Credit	8.0%	3.0%	13.0%		
Natural Resources	5.0%	0.0%	10.0%		
Infrastructure	5.0%	0.0%	10.0%		

The table below sets forth the comparative investments of the PSF for the fiscal years ending August 31, 2022 and 2023, as set forth in the Annual Report for the 2023 fiscal year. As of January 1, 2023, the assets of the PSF(SBOE) and the PSF (SLB) were generally combined (referred to herein as the PSF(CORP)) for investment management and accounting purposes.

¹ Includes only distributions made to the ASF by the SBOE; see the immediately preceding table for amounts of direct SLB distributions to the ASF. In addition, the SLB approved transfers of \$600 million per year directly to the ASF for fiscal biennium 2024-25.

² The distribution rate approved by the SBOE for fiscal biennium 2024-25 was based on a number of assumptions, including a mid- to long-term expected return rate for the Fund of 6.35% and a rate of inflation measured by the consumer price index of 2.70% according to the policy adopted by the SBOE in June 2022.

Comparative Investment Schedule - PSF(CORP)

Fair Value (in millions) August 31, 2023 and 2022

	August 31,	August 31,	Amount of Increas	Percent
ASSET CLASS EQUITY	<u>2023</u>	<u>2022</u>	e <u>(Decrease)</u>	<u>Change</u>
Domestic Small Cap	\$ 2,975.1	\$ 2,858.4	\$ 116.7	4.1%
Domestic Large Cap	7,896.5	<u>6,402.1</u>	<u>1,494.4</u>	23.3%
Total Domestic Equity	10,871.6	9,260.5	1,611.1	17.4%
International Equity	<u>7,945.5</u>	<u>7,197.9</u>	<u>747.6</u>	10.4%
TOTAL EQUITY	18,817.1	16,458.4	2,358.7	14.3%
ENVER INCOME				
FIXED INCOME Domestic Fixed Income	5,563.7	5,867.5	(303.8)	-5.2%
U.S. Treasuries	937.5	1,140.2	(202.7)	-17.8%
High Yield Bonds	1,231.6	1,142.5	<u>89.1</u>	7.8%
Emerging Market Debt TOTAL FIXED INCOME	869.7 8.602.5	<u>1,190.9</u> 9.341.1	(321.2) (738.6)	<u>-27.0%</u> -7.9%
TOTAL FIXED INCOME	0,002.5	9,341.1	(736.0)	-1.970
ALTERNATIVE				
INVESTMENTS				
Absolute Return	3,175.8	2,932.3	243.5	8.3%
Real Estate Private Equity	6,525.2 8.400.7	6,286.9 7.933.1	238.3 467.6	3.8% 5.9%
Emerging	0,400.7	7,955.1	407.0	5.570
Manager	134.5	29.9	104.6	349.8%
Program Real Return	1.663.7	1.620.3	43.4	2.7%
Real Assets	4,712.1	4,341.3	370.8	8.5%
TOT ALT INVESTMENTS	24,612.0	23,143.8	1,468.2	6.3%
UNALLOCATED CASH	348.2	<u>231.7</u>	<u>116.5</u>	<u>50.3%</u>
TOTAL PSF(CORP)	\$	\$ 49.175.0	\$ 3.204.8	6.5%
INVESTMENTS	52,379.8	ψ 40,110.0	Ψ 0,204.0	0.070

Source: Annual Report for year ended August 31, 2023.

The table below sets forth the investments of the PSF(SLB) for the year ended August 31, 2023.

Investment Schedule - PSF(SLB)1

Fair Value (in millions) August 31, 2023

Investment Type Investments in Real Assets	As of <u>8-31-23</u>	
Sovereign Lands	\$ 276.14	
Discretionary Internal Investments	264.32	
Other Lands	167.97	
Minerals (2), (3)	<u>5,435.62</u>	(6)
Total Investments ⁽⁴⁾	6,144.05	
Cash in State Treasury (5)	508.38	
Total Investments & Cash in State		
Treasury	\$ 6,652.44	

¹Unaudited figures from Table 5 in the FY 2023 Unaudited Annual Financial Report of the Texas General Land Office and Veterans Land Board.

- ² Historical Cost of investments at August 31, 2023 was: Sovereign Lands \$838,776.71; Discretionary Internal Investments \$129,728,504.04; Other Lands \$38,241,863.70; and Minerals \$13,437,063.73.
- ³ Includes an estimated 1,000,000.00 acres in freshwater rivers.
- ⁴ Includes an estimated 1,747,600.00 in excess acreage.
- ⁵ Cash in State Treasury is managed by the Treasury Operations Division of the Comptroller of Public Accounts of the State of Texas
- ⁶ Future Net Revenues discounted at 10% and then adjusted for risk factors. A mineral reserve report is prepared annually by external third-party petroleum engineers.

The asset allocation of the Fund's financial assets portfolio is subject to change by the PSF Corporation from time to time based upon a number of factors, including recommendations to the PSF Corporation made by internal investment staff and external consultants. Fund performance may also be affected by factors other than asset allocation, including, without limitation, the general performance of the securities markets and other capital markets in the United States and abroad, which may be affected by different levels of economic activity; decisions of political officeholders; significant adverse weather events; development of hostilities in and among nations; cybersecurity threats and events; changes in international trade policies or practices; application of the Prudent Person Standard, which may eliminate certain investment opportunities for the Fund; management fees paid to external managers and embedded management fees for some fund investments; and PSF operational limitations impacted by Texas law or legislative appropriation. The Guarantee Program could also be impacted by changes in State or federal law or regulations or the implementation of new accounting standards.

The School District Bond Guarantee Program

The School District Bond Guarantee Program requires an application be made by a school district to the Education Commissioner for a guarantee of its bonds. If the conditions for the School District Bond Guarantee Program are satisfied, the guarantee becomes effective upon approval of the bonds by the Attorney General and remains in effect until the guaranteed bonds are paid or defeased, by a refunding or otherwise.

In the event of default, holders of guaranteed school district bonds will receive all payments due from the corpus of the PSF. Following a determination that a school district will be or is unable to pay maturing or matured principal or interest on any guaranteed bond, the Act requires the school district to notify the Education Commissioner not later than the fifth day before the stated maturity date of such bond or interest payment. Immediately following receipt of such notice, the Education Commissioner must cause to be transferred from the appropriate account in the PSF to the Paying Agent/Registrar an amount necessary to pay the maturing or matured principal and interest. Upon receipt of funds for payment of such principal or interest, the Paying Agent/Registrar must pay the amount due and forward the canceled bond or evidence of payment of the interest to the State Comptroller of Public Accounts (the "Comptroller"). The Education Commissioner will instruct the Comptroller to withhold the amount paid, plus interest, from the first State money payable to the school district. The amount withheld pursuant to this funding "intercept" feature will be deposited to the CPSF. The Comptroller must hold such canceled bond or evidence of payment of the interest on behalf of the PSF. Following full reimbursement of such payment by the school district to the PSF with interest, the Comptroller will cancel the bond or evidence of payment of the interest and forward it to the school district. The Act permits the Education Commissioner to order a school district to set a tax rate sufficient to reimburse the PSF for any payments made with respect to guaranteed bonds, and also sufficient to pay future payments on guaranteed bonds, and provides certain enforcement mechanisms to the Education Commissioner, including the appointment of a board of managers or annexation of a defaulting school district to another school district.

If a school district fails to pay principal or interest on a bond as it is stated to mature, other amounts not due and payable are not accelerated and do not become due and payable by virtue of the district's default. The School District Bond Guarantee Program does not apply to the payment of principal and interest upon redemption of bonds, except upon mandatory sinking fund redemption, and does not apply to the obligation, if any, of a school district to pay a redemption premium on its guaranteed bonds. The guarantee applies to all matured interest on guaranteed school district bonds, whether the bonds were issued with a fixed or variable interest rate and whether the interest rate changes as a result of an interest reset provision or other bond order provision requiring an interest rate change. The guarantee does not extend to any obligation of a school district under any agreement with a third party relating to guaranteed bonds that is defined or described in State law as a "bond enhancement agreement" or a "credit agreement," unless the right to payment of such third party is directly as a result of such third party being a bondholder.

In the event that two or more payments are made from the PSF on behalf of a district, the Education Commissioner shall request the Attorney General to institute legal action to compel the district and its officers, agents and employees to comply with the duties required of them by law in respect to the payment of guaranteed bonds.

Generally, the regulations that govern the School District Bond Guarantee Program (the "SDBGP Rules") limit guarantees to certain types of notes and bonds, including, with respect to refunding bonds issued by school districts, a requirement that the bonds produce debt service savings. The SDBGP Rules include certain accreditation criteria for districts applying for a guarantee of their bonds, and limit guarantees to districts that have less than the amount of annual debt service per average daily attendance that represents the 90th percentile of annual debt service per average daily attendance for all school districts, but such limitation will not apply to school districts that have enrollment growth of at least 25% over the previous five school years. As noted, above, in connection with the Regulatory Recodification, the SDBGP Rules are now codified in the Texas Administrative Code at 19 TAC section 33.6 and are available at https://tea.texas.gov/finance-and- grants/state-funding/facilities-funding-and-standards/bond-guarantee-program.

The Charter District Bond Guarantee Program

The Charter District Bond Guarantee Program became effective March 3, 2014. The SBOE published final regulations in the Texas Register that provide for the administration of the Charter District Bond Guarantee Program (the "CDBGP Rules"). As noted,

above, in connection with the Regulatory Recodification, the CDBGP Rules are now codified at 19 TAC section 33.7 and are available at https://tea.texas.gov/finance-and-grants/state-funding/facilities-funding-and- standards/bond-guarantee-program.

The Charter District Bond Guarantee Program has been authorized through the enactment of amendments to the Act, which provide that a charter holder may make application to the Education Commissioner for designation as a "charter district" and for a guarantee by the PSF under the Act of bonds issued on behalf of a charter district by a non-profit corporation. If the conditions for the Charter District Bond Guarantee Program are satisfied, the guarantee becomes effective upon approval of the bonds by the Attorney General and remains in effect until the guaranteed bonds are paid or defeased, by a refunding or otherwise.

Pursuant to the CDBGP Rules, the Education Commissioner annually determines the ratio of charter district students to total public school students, for the 2024 fiscal year, the ratio is 7.69%. At February 26, 2024, there were 186 active open-enrollment charter schools in the State and there were 1,128 charter school campuses authorized under such charters, though as of such date, 212 of such campuses are not currently serving students for various reasons; therefore, there are 916 charter school campuses actively serving students in Texas. Section 12.101, Texas Education Code, limits the number of charters that the Education Commissioner may grant to a total number of 305 charters. While legislation limits the number of charters that may be granted, it does not limit the number of campuses that may operate under a particular charter. For information regarding the capacity of the Guarantee Program, see "Capacity Limits for the Guarantee Program." The Act provides that the Education Commissioner may not approve the guarantee of refunding or refinanced bonds under the Charter District Bond Guarantee Program in a total amount that exceeds one-half of the total amount available for the guarantee of charter district bonds under the Charter District Bond Guarantee Program.

In accordance with the Act, the Education Commissioner may not approve charter district bonds for guarantee if such guarantees will result in lower bond ratings for public school district bonds that are guaranteed under the School District Bond Guarantee Program. To be eligible for a guarantee, the Act provides that a charter district's bonds must be approved by the Attorney General, have an unenhanced investment grade rating from a nationally recognized investment rating firm, and satisfy a limited investigation conducted by the TEA.

The Charter District Bond Guarantee Program does not apply to the payment of principal and interest upon redemption of bonds, except upon mandatory sinking fund redemption, and does not apply to the obligation, if any, of a charter district to pay a redemption premium on its guaranteed bonds. The guarantee applies to all matured interest on guaranteed charter district bonds, whether the bonds were issued with a fixed or variable interest rate and whether the interest rate changes as a result of an interest reset provision or other bond resolution provision requiring an interest rate change. The guarantee does not extend to any obligation of a charter district under any agreement with a third party relating to guaranteed bonds that is defined or described in State law as a "bond enhancement agreement" or a "credit agreement," unless the right to payment of such third party is directly as a result of such third party being a bondholder.

In the event of default, holders of guaranteed charter district bonds will receive all payments due from the corpus of the PSF. Following a determination that a charter district will be or is unable to pay maturing or matured principal or interest on any guaranteed bond, the Act requires a charter district to notify the Education Commissioner not later than the fifth day before the stated maturity date of such bond or interest payment and provides that immediately following receipt of notice that a charter district will be or is unable to pay maturing or matured principal or interest on a guaranteed bond, the Education Commissioner is required to instruct the Comptroller to transfer from the Charter District Reserve Fund to the district's paying agent an amount necessary to pay the maturing or matured principal or interest. If money in the Charter District Reserve Fund is insufficient to pay the amount due on a bond for which a notice of default has been received, the Education Commissioner is required to instruct the Comptroller to transfer from the PSF to the district's paying agent the amount necessary to pay the balance of the unpaid maturing or matured principal or interest. If a total of two or more payments are made under the Charter District Bond Guarantee Program on charter district bonds and the Education Commissioner determines that the charter district is acting in bad faith under the program, the Education Commissioner may request the Attorney General to institute appropriate legal action to compel the charter district and its officers, agents, and employees to comply with the duties required of them by law in regard to the guaranteed bonds. As is the case with the School District Bond Guarantee Program, the Act provides a funding "intercept" feature that obligates the Education Commissioner to instruct the Comptroller to withhold the amount paid with respect to the Charter District Bond Guarantee Program, plus interest, from the first State money payable to a charter district that fails to make a

The CDBGP Rules provide that the PSF may be used to guarantee bonds issued for the acquisition, construction, repair, or renovation of an educational facility for an open-enrollment charter holder and equipping real property of an open-enrollment charter school and/or to refinance promissory notes executed by an open-enrollment charter school, each in an amount in excess of \$500,000 the proceeds of which loans were used for a purpose described above (so-called new money bonds) or for refinancing bonds previously issued for the charter school that were approved by the Attorney General (so-called refunding bonds). Refunding bonds may not be guaranteed under the Charter District Bond Guarantee Program if they do not result in a present value savings to the charter holder.

The CDBGP Rules provide that an open-enrollment charter holder applying for charter district designation and a guarantee of its bonds under the Charter District Bond Guarantee Program satisfy various provisions of the regulations, including the following: It must (i) have operated at least one open-enrollment charter school with enrolled students in the State for at least three years; (ii) agree that the bonded indebtedness for which the guarantee is sought will be undertaken as an obligation of all entities under common control of the open-enrollment charter holder, and that all such entities will be liable for the obligation if the open-enrollment charter holder defaults on the bonded indebtedness, provided, however, that an entity that does not operate a charter school in Texas is subject to this provision only to the extent it has received state funds from the open-enrollment charter holder; (iii) have had completed for the past three years an audit for each such year that included unqualified or unmodified audit opinions; and (iv) have received an investment grade credit rating within the last year. Upon receipt of an application for guarantee under the Charter District Bond Guarantee Program, the Education Commissioner is required to conduct an investigation into the financial status of the applicant charter district and of the accreditation status of all open-enrollment charter schools operated under

the charter, within the scope set forth in the CDBGP Rules. Such financial investigation must establish that an applying charter district has a historical debt service coverage ratio, based on annual debt service, of at least 1.1 for the most recently completed fiscal year, and a projected debt service coverage ratio, based on projected revenues and expenses and maximum annual debt service, of at least 1.2. The failure of an open- enrollment charter holder to comply with the Act or the applicable regulations, including by making any material misrepresentations in the charter holder's application for charter district designation or guarantee under the Charter District Bond Guarantee Program, constitutes a material violation of the open-enrollment charter holder's charter

From time to time, TEA has limited new guarantees under the Charter District Bond Guarantee Program to conform to capacity limits specified by the Act. The Charter District Bond Guarantee Program Capacity (the "CDBGP Capacity") is made available from the capacity of the Guarantee Program but is not reserved exclusively for the Charter District Bond Guarantee Program. See "Capacity Limits for the Guarantee Program." Other factors that could increase the CDBGP Capacity include Fund investment performance, future increases in the Guarantee Program multiplier, changes in State law that govern the calculation of the CDBGP Capacity, as described below, changes in State or federal law or regulations related to the Guarantee Program limit, growth in the relative percentage of students enrolled in open-enrollment charter schools to the total State scholastic census, legislative and administrative changes in funding for charter districts, changes in level of school district or charter district participation in the Guarantee Program, or a combination of such circumstances.

Capacity Limits for the Guarantee Program

The capacity of the Fund to guarantee bonds under the Guarantee Program is limited to the lesser of that imposed by State law (the "State Capacity Limit") and that imposed by regulations and a notice issued by the IRS (the "IRS Limit", with the limit in effect at any given time being the "Capacity Limit"). From 2005 through 2009, the Guarantee Program twice reached capacity under the IRS Limit, and in each instance the Guarantee Program was closed to new bond guarantee applications until relief was obtained from the IRS. The most recent closure of the Guarantee Program commenced in March 2009 and the Guarantee Program reopened in February 2010 after the IRS updated regulations relating to the PSF and similar funds.

Prior to 2007, various legislation was enacted modifying the calculation of the State Capacity limit; however, in 2007, Senate Bill 389 ("SB 389") was enacted, providing for increases in the capacity of the Guarantee Program, and specifically providing that the SBOE may by rule increase the capacity of the Guarantee Program from two and one-half times the cost value of the PSF to an amount not to exceed five times the cost value of the PSF, provided that the increased limit does not violate federal law and regulations and does not prevent bonds guaranteed by the Guarantee Program from receiving the highest available credit rating, as determined by the SBOE. SB 389 further provided that the SBOE shall at least annually consider whether to change the capacity of the Guarantee Program. Additionally, on May 21, 2010, the SBOE modified the SDBGP Rules, and increased the State Capacity Limit to an amount equal to three times the cost value of the PSF.

Such modified regulations, including the revised capacity rule, became effective on July 1, 2010. The SDBGP Rules provide that the Education Commissioner will estimate the available capacity of the PSF each month and may increase or reduce the State Capacity Limit multiplier to prudently manage fund capacity and maintain the AAA credit rating of the Guarantee Program but also provide that any changes to the multiplier made by the Education Commissioner are to be ratified or rejected by the SBOE at the next meeting following the change. See "Valuation of the PSF and Guaranteed Bonds" below.

Since September 2015, the SBOE has periodically voted to change the capacity multiplier as shown in the following table.

Changes in SBOE-determined	<u>d multiplier</u>	for State	Capacity Limit	

<u>Date</u>	<u>Multiplier</u>
Prior to May 2010	2.50
May 2010	3.00
September 2015	3.25
February 2017	3.50
September 2017	3.75
February 2018 (current)	3.50

Since December 16, 2009, the IRS Limit was a static limit set at 500% of the total cost value of the assets held by the PSF as of December 16, 2009; however, on May 10, 2023, the IRS released Notice 2023-39 (the "IRS Notice"), stating that the IRS would issue regulations amending the existing regulations to amend the calculation of the IRS limit to 500% of the total cost value of assets held by the PSF as of the date of sale of new bonds, effective as of May 10, 2023.

The IRS Notice changed the IRS Limit from a static limit to a dynamic limit for the Guarantee Program based upon the cost value of Fund assets, multiplied by five. As of December 31, 2023 the cost value of the Guarantee Program was \$44,034,322,531 (unaudited), thereby producing an IRS Limit of \$220,171,612,655 in principal amount of guaranteed bonds outstanding.

As of December 31, 2023, the estimated State Capacity Limit is \$154,120,128,859, which is lower than the IRS Limit, making the State Capacity Limit the current Capacity Limit for the Fund.

Since July 1991, when the SBOE amended the Guarantee Program Rules to broaden the range of bonds that are eligible for guarantee under the Guarantee Program to encompass most Texas school district bonds, the principal amount of bonds guaranteed under the Guarantee Program has increased sharply. In addition, in recent years a number of factors have caused an increase in the amount of bonds issued by school districts in the State. See the table "Permanent School Fund Guaranteed Bonds" below. Effective March 1, 2023, the Act provides that the SBOE may establish a percentage of the Capacity Limit to be reserved from use in guaranteeing bonds (the "Capacity Reserve"). The SDBGP Rules provide for a maximum Capacity Reserve

for the overall Guarantee Program of 5% and provide that the amount of the Capacity Reserve may be increased or decreased by a majority vote of the SBOE based on changes in the cost value, asset allocation, and risk in the portfolio, or may be increased or decreased by the Education Commissioner as necessary to prudently manage fund capacity and preserve the AAA credit rating of the Guarantee Program (subject to ratification or rejection by the SBOE at the next meeting for which an item can be posted). The CDBGP Rules provide for an additional reserve of CDBGP Capacity determined by calculating an equal percentage as established by the SBOE for the Capacity Reserve, applied to the CDBGP Capacity. Effective March 1, 2023, the Capacity Reserve is 0.25%. The Capacity Reserve is noted in the monthly updates with respect to the capacity of the Guarantee Program on the PSF Corporation's web site at https://texaspsf.org/monthly-disclosures/, which are also filed with the MSRB.

Based upon historical performance of the Fund, the legal restrictions relating to the amount of bonds that may be guaranteed has generally resulted in a lower ratio of guaranteed bonds to available assets as compared to many other types of credit enhancements that may be available for Texas school district bonds and charter district bonds. However, the ratio of Fund assets to guaranteed bonds and the growth of the Fund in general could be adversely affected by a number of factors, including Fund investment performance, investment objectives of the Fund, an increase in bond issues by school districts in the State or legal restrictions on the Fund, changes in State laws that implement funding decisions for school districts and charter districts, which could adversely affect the credit quality of those districts, the implementation of the Charter District Bond Guarantee Program, or significant changes in distributions to the ASF. The issuance of the IRS Notice and the Final IRS Regulations resulted in a substantial increase in the amount of bonds guaranteed under the Guarantee Program.

No representation is made as to how the capacity will remain available, and the capacity of the Guarantee Program is subject to change due to a number of factors, including changes in bond issuance volume throughout the State and some bonds receiving guarantee approvals may not close. If the amount of guaranteed bonds approaches the State Capacity Limit, the SBOE or Education Commissioner may increase the State Capacity Limit multiplier as discussed above.

2017 Legislative Changes to the Charter District Bond Guarantee Program

The CDBGP Capacity is established by the Act. During the 85th Texas Legislature, which concluded on May 29, 2017, Senate Bill 1480 ("SB 1480") was enacted. SB 1480 amended the Act to modify how the CDBGP Capacity is established effective as of September 1, 2017, and made other substantive changes to the Charter District Bond Guarantee Program. Prior to the enactment of SB 1480, the CDBGP Capacity was calculated as the Capacity Limit less the amount of outstanding bond guarantees under the Guarantee Program multiplied by the percentage of charter district scholastic population relative to the total public school scholastic population. SB 1480 amended the CDBGP Capacity calculation so that the Capacity Limit is multiplied by the percentage of charter district scholastic population relative to the total public school scholastic population prior to the subtraction of the outstanding bond guarantees, thereby increasing the CDBGP Capacity.

The percentage of the charter district scholastic population to the overall public school scholastic population has grown from 3.53% in September 2012 to 7.69% in February 2024. TEA is unable to predict how the ratio of charter district students to the total State scholastic population will change over time.

In addition to modifying the manner of determining the CDBGP Capacity, SB 1480 provided that the Education Commissioner's investigation of a charter district application for guarantee may include an evaluation of whether the charter district bond security documents provide a security interest in real property pledged as collateral for the bond and the repayment obligation under the proposed guarantee. The Education Commissioner may decline to approve the application if the Education Commissioner determines that sufficient security is not provided. The Act and the CDBGP Rules also require the Education Commissioner to make an investigation of the accreditation status and financial status for a charter district applying for a bond guarantee.

Since the initial authorization of the Charter District Bond Guarantee Program, the Act has established a bond guarantee reserve fund in the State treasury (the "Charter District Reserve Fund"). Formerly, the Act provided that each charter district that has a bond guaranteed must annually remit to the Education Commissioner, for deposit in the Charter District Reserve Fund, an amount equal to 10% of the savings to the charter district that is a result of the lower interest rate on its bonds due to the guarantee by the PSF. SB 1480 modified the Act insofar as it pertains to the Charter District Reserve Fund. Effective September 1, 2017, the Act provides that a charter district that has a bond guaranteed must remit to the Education Commissioner, for deposit in the Charter District Reserve Fund, an amount equal to 20% of the savings to the charter district that is a result of the lower interest rate on the bond due to the guarantee by the PSF. The amount due shall be paid on receipt by the charter district of the bond proceeds. However, the deposit requirement will not apply if the balance of the Charter District Reserve Fund is at least equal to 3.00% of the total amount of outstanding guaranteed bonds issued by charter districts. At January 31, 2024, the Charter District Reserve Fund contained \$97,636,048, which represented approximately 2.32% of the guaranteed charter district bonds. The Reserve Fund is held and invested as a non-commingled fund under the administration of the PSF Corporation staff.

Charter District Risk Factors

Open-enrollment charter schools in the State may not charge tuition and, unlike school districts, charter districts have no taxing power. Funding for charter district operations is largely from amounts appropriated by the Legislature. Additionally, the amount of State payments a charter district receives is based on a variety of factors, including the enrollment at the schools operated by a charter district, and may be affected by the State's economic performance and other budgetary considerations and various political considerations.

Other than credit support for charter district bonds that is provided to qualifying charter districts by the Charter District Bond Guarantee Program, State funding for charter district facilities construction is limited to a program established by the Legislature in 2017, which provides \$60 million per year for eligible charter districts with an acceptable performance rating for a variety of funding purposes, including for lease or purchase payments for instructional facilities. Since State funding for charter facilities is limited, charter schools generally issue revenue bonds to fund facility construction and acquisition, or fund facilities from cash flows of the school. Some charter districts have issued non-guaranteed debt in addition to debt guaranteed under the Charter District Bond Guarantee Program, and such non-guaranteed debt is likely to be secured by a deed of trust covering all or part of the

charter district's facilities. In March 2017, the TEA began requiring charter districts to provide the TEA with a lien against charter district property as a condition to receiving a guarantee under the Charter District Bond Guarantee Program. However, charter district bonds issued and guaranteed under the Charter District Bond Guarantee Program prior to the implementation of the new requirement did not have the benefit of a security interest in real property, although other existing debts of such charter districts that are not guaranteed under the Charter District Bond Guarantee Program may be secured by real property that could be foreclosed on in the event of a bond default.

As a general rule, the operation of a charter school involves fewer State requirements and regulations for charter holders as compared to other public schools, but the maintenance of a State- granted charter is dependent upon on-going compliance with State law and regulations, which are monitored by TEA. TEA has a broad range of enforcement and remedial actions that it can take as corrective measures, and such actions may include the loss of the State charter, the appointment of a new board of directors to govern a charter district, the assignment of operations to another charter operator, or, as a last resort, the dissolution of an open-enrollment charter school. Charter holders are governed by a private board of directors, as compared to the elected boards of trustees that govern school districts.

As described above, the Act includes a funding "intercept" function that applies to both the School District Bond Guarantee Program and the Charter District Bond Guarantee Program. However, school districts are viewed as the "educator of last resort" for students residing in the geographical territory of the district, which makes it unlikely that State funding for those school districts would be discontinued, although the TEA can require the dissolution and merger into another school district if necessary to ensure sound education and financial management of a school district. That is not the case with a charter district, however, and open-enrollment charter schools in the State have been dissolved by TEA from time to time. If a charter district that has bonds outstanding that are guaranteed by the Charter District Bond Guarantee Program should be dissolved, debt service on guaranteed bonds of the district would continue to be paid to bondholders in accordance with the Charter District Bond Guarantee Program, but there would be no funding available for reimbursement of the PSF by the Comptroller for such payments. As described under "The Charter District Bond Guarantee Program," the Act established the Charter District Reserve Fund, to serve as a reimbursement resource for the

Infectious Disease Outbreak

Since the onset of the COVID-19 pandemic in March 2020, TEA and TEA investment management for the PSF have continued to operate and function pursuant to the TEA continuity of operations plan developed as mandated in accordance with Texas Labor Code Section 412.054. That plan was designed to ensure performance of the Agency's essential missions and functions under such threats and conditions in the event of, among other emergencies, a pandemic event.

Circumstances regarding the COVID-19 pandemic continue to evolve; for additional information on these events in the State, reference is made to the website of the Governor, https://gov.texas.gov/, and, with respect to public school events, the website of TEA, https://tea.texas.gov/texas-schools/safe-and-healthy-schools/coronavirus-covid-19-support-and-guidance.

TEA cannot predict whether any school or charter district may experience short- or longer-term cash flow emergencies as a direct or indirect effect of COVID-19 that would require a payment from the PSF to be made to a paying agent for a guaranteed bond. However, through the end of January 2024, no school district or charter district had failed to perform with respect to making required payments on their guaranteed bonds. Information regarding the respective financial operations of the issuer of bonds guaranteed, or to be guaranteed, by the PSF is provided by such issuers in their respective bond offering documents and the TEA takes no responsibility for the respective information, as it is provided by the respective issuers.

Ratings of Bonds Guaranteed Under the Guarantee Program

Moody's Investors Service, Inc., S&P Global Ratings, and Fitch Ratings, Inc. rate bonds guaranteed by the PSF "Aaa," "AAA" and "AAA," respectively. Not all districts apply for multiple ratings on their bonds, however. See the applicable rating section within the offering document to which this is attached for information regarding a district's underlying rating and the enhanced rating applied to a given series of bonds.

Valuation of the PSF and Guaranteed Bonds

Permanent School Fund Valuations

Fiscal Year		
Ended 8/31	Book Value ⁽¹⁾	Market Value ⁽¹⁾
2019	\$35,288,344,219	\$46,464,447,981
2020	36,642,000,738	46,764,059,745
2021	38,699,895,545	55,582,252,097
2022	42,511,350,050	56,754,515,757
2023(2)	43,915,792,841	59,020,536,667

⁽¹⁾ SLB managed assets are included in the market value and book value of the Fund. In determining the market value of the PSF from time to time during a fiscal year, the current, unaudited values for PSF investment portfolios and cash held by the SLB are used. With respect to SLB managed assets shown in the table above, market values of land and mineral interests, internally managed real estate, investments in externally managed real estate funds and cash are based upon information reported to the

PSF Corporation by the SLB. The SLB reports that information to the PSF Corporation on a quarterly basis. The valuation of such assets at any point in time is dependent upon a variety of factors, including economic conditions in the State and nation in general, and the values of these assets, and, in particular, the valuation of mineral holdings administered by the SLB, can be volatile and subject to material changes from period to period.

(2) At August 31, 2023, mineral assets, sovereign and other lands and discretionary internal investments, and cash managed by the SLB had book values of approximately \$13.4 million,

\$168.8 million, and \$708.4 million, respectively, and market values of approximately \$5,435.6 million, \$678.4 million, and \$508.4 million, respectively.

Permanent Scl	hool Fund (Guaranteed	Bonds
---------------	-------------	------------	-------

At 8/31	Principal Amount ⁽¹⁾
2019	\$84,397,900,203
2020	90,336,680,245
2021	95,259,161,922
2022	103,239,495,929
2023	115,730,826,682 ⁽²⁾

⁽¹⁾ Represents original principal amount; does not reflect any subsequent accretions in value for compound interest bonds (zero coupon securities). The amount shown excludes bonds that have been refunded and released from the Guarantee Program. The TEA does not maintain records of the accreted value of capital appreciation bonds that are guaranteed under the Guarantee Program.

(2) At August 31, 2023 (the most recent date for which such data is available), the TEA expected that the principal and interest to be paid by school districts and charter districts over the remaining life of the bonds guaranteed by the Guarantee Program was \$178,520,723,868, of which

\$62,789,897,186 represents interest to be paid. As shown in the table above, at August 31, 2023, there were \$115,730,826,682 in principal amount of bonds guaranteed under the Guarantee Program. Using the State Capacity Limit of \$154,120,128,859 (the State Capacity Limit is currently the Capacity Limit), net of the Capacity Reserve, as of December 31, 2023, 7.36% of the Guarantee Program's capacity was available to the Charter District Bond Guarantee Program. As of December 31, 2023, the amount of outstanding bond guarantees represented 76.36% of the Capacity Limit (which is currently the State Capacity Limit). December 31, 2023 values are based on unaudited data, which is subject to adjustment.

Permanent School Fund Guaranteed Bonds by Category⁽¹⁾

		r crimations contact and cauranteed Bondo by Category					
'		School District Bonds		Charter District Bor	<u>nds</u>	<u>Totals</u>	
Fiscal Year							
Ended 8/31	No. of	Principal	No. of	Principal	No. of	Principal	
	Issues	Amount (\$)	<u>Issues</u>	Amount (\$)	Issues	Amount (\$)	
2019	3,297	82,537,755,203	49	1,860,145,000	3,346	84,397,900,203	
2020	3,296	87,800,478,245	64	2,536,202,000	3,360	90,336,680,245	
2021	3,346	91,951,175,922	83	3,307,986,000	3,429	95,259,161,922	
2022	3,348	99,528,099,929	94	3,711,396,000	3,442	103,239,495,929	
2023(2)	3,339	111,647,914,682	102	4,082,912,000	3,441	115,730,826,682	

⁽¹⁾ Represents original principal amount; does not reflect any subsequent accretions in value for compound interest bonds (zero coupon securities). The amount shown excludes bonds that have been refunded and released from the Guarantee Program.
(2) At December 31, 2023 (based on unaudited data, which is subject to adjustment), there were

Discussion and Analysis Pertaining to Fiscal Year Ended August 31, 2023

The following discussion is derived from the Annual Report for the year ended August 31, 2023, including the Message from the Chief Executive Officer of the Fund, the Management's Discussion and Analysis, and other schedules contained therein. Reference is made to the Annual Report, as filed with the MSRB, for the complete Message and MD&A. Investment assets managed by the PSFC Board are referred to throughout this MD&A as the PSF(CORP). The Fund's non-financial real assets are managed by the SLB and these assets are referred to throughout as the PSF(SLB) assets.

At the end of fiscal year 2023, the PSF(CORP) net position was \$52.3 billion. During the year, the PSF(CORP) continued implementing the long-term strategic asset allocation, diversifying the investment mix to strengthen the Fund. The asset allocation is projected to increase returns over the long run while reducing risk and portfolio return volatility. The PSF(CORP) is invested in

^{\$117,374,697,034} in principal amount of bonds guaranteed under the Guarantee Program, representing 3,369 school district issues, aggregating \$113,174,765,034 in principal amount and 105 charter district issues, aggregating \$4,199,932,000 in principal amount. At December 31, 2023 the projected guarantee capacity available was \$26,935,589,587 (based on unaudited data, which is subject to adjustment).

global markets and liquid assets experience volatility commensurate with the related indices. The PSF(CORP) is broadly diversified and benefits from the cost structure of its investment program. Changes continue to be researched, crafted, and implemented to make the cost structure more effective and efficient. The PSF(CORP) annual rates of return for the one-year, five-year, and ten- year periods ending August 31, 2023, net of fees, were 6.14%, 6.19%, and 6.78%, respectively (total return takes into consideration the change in the market value of the Fund during the year as well as the interest and dividend income generated by the Fund's investments). See "Comparative Investment Schedule - PSF(CORP)" for the PSF(CORP) holdings as of August 31, 2023.

Beginning January 1, 2023, Texas PSF transitioned into the PSF Corporation combining all PSF financial investment assets under the singular management of the PSF Corporation. The new structure of the PSF Corporation updated the strategic asset allocation among public equities, fixed income, and alternative assets, as discussed herein. Alternative assets now include absolute return, private equity, real estate, natural resources, infrastructure, and real return (TIPS and commodities). The inauguration of the PSF Corporation as a discretely presented component unit of the State of Texas for fiscal year 2023 required a change in the basis of accounting to full accrual. For a description of the full accrual basis of accounting and more information about performance, including comparisons to established benchmarks for certain periods, please see the 2023 Annual Report which is included by reference herein.

PSF Returns Fi	scal Year Ende	1 8-31-2023 ¹
----------------	----------------	--------------------------

Benchmark			
<u>Portfolio</u>	<u>Return</u>	Return ²	
Total PSF(CORP) Portfolio	6.14	4.38	
Domestic Large Cap Equities	16.09	15.94	
Domestic Small/Mid Cap Equities	9.31	9.14	
International Equities	12.38	11.89	
Emerging Market Equity	2.48	1.25	
Fixed Income	(1.30)	(1.19)	
U.S. Treasuries	(9.21)	(9.69)	
Absolute Return	7.59	3.58	
Real Estate	(1.96)	(3.13)	
Private Equity	4.55	0.20	
Real Return	(5.51)	(5.88)	
Emerging Market Debt	12.68	11.34	
High Yield	7.80	7.19	
Emerging Manager Program	33.35	0.97	
Natural Resources	5.70	3.67	
Infrastructure	14.22	3.67	

¹ Time weighted rates of return adjusted for cash flows for the PSF(CORP) investment assets. Does not include SLB managed real estate or real assets. Returns are net of fees. Source: Annual Report for year ended August 31, 2023.

The SLB is responsible for the investment of money in the Real Estate Special Fund Account (RESFA) of the PSF (also referred to herein as the PSF(SLB)). Pursuant to applicable law, money in the PSF(SLB) may be invested in land, interest in real estate, mineral and royalty interest, and real property holdings. For more information regarding the investments of the PSF(SLB), please see the 2023 Unaudited Annual Financial Report of the Texas General Land Office and Veterans Land Board.

The Fund directly supports the public school system in the State by distributing a predetermined percentage of its asset value to the ASF. In fiscal year 2023, \$2.1 billion was distributed to the ASF, \$345 million of which was distributed by the PSF(CORP) on behalf of the SLB.

Other Events and Disclosures

State ethics laws govern the ethics and disclosure requirements for financial advisors and other service providers who advise certain State governmental entities, including the PSF. The SBOE code of ethics provides ethical standards for SBOE members, the Education Commissioner, TEA staff, and persons who provide services to the SBOE relating to the Fund. The PSF Corporation developed its own ethics policy that provides basic ethical principles, guidelines, and standards of conduct relating to the management and investment of the Fund in accordance with the requirements of §43.058 of the Texas Education Code, as amended. The SBOE code of ethics is codified in the Texas Administrative Code at 19 TAC sections 33.4 et seq. and is available on the TEA web site at https://tea.texas.gov/sites/default/files/ch033a.pdf. The PSF Corporation's ethics policy is posted to the PSF Corporation's website at texaspsf.org.

In addition, the SLB and GLO have established processes and controls over the administration of real estate transactions and are subject to provisions of the Texas Natural Resources Code and internal procedures in administering real estate transactions for Fund assets it manages.

² Benchmarks are as set forth in the Annual Report for year ended August 31, 2023.

As of August 31, 2023, certain lawsuits were pending against the State and/or the GLO, which challenge the Fund's title to certain real property and/or past or future mineral income from that property, and other litigation arising in the normal course of the investment activities of the PSF. Reference is made to the Annual Report, when filed, for a description of such lawsuits that are pending, which may represent contingent liabilities of the Fund.

PSF Continuing Disclosure Undertaking

The Regulatory Recodification included the codification of the TEA's undertaking pursuant to Rule 15c2-12 (the "TEA Undertaking") pertaining to the PSF and the Guarantee Program. As of March 1, 2023, the TEA Undertaking is codified at 19 TAC 33.8, which relates to the Guarantee Program and is available at available at https://tea.texas.gov/sites/default/files/ch033a.pdf.

Through the codification of the TEA Undertaking and its commitment to guarantee bonds, the TEA has made the following agreement for the benefit of the issuers, holders, and beneficial owners of guaranteed bonds. The TEA (or its successor with respect to the management of the Guarantee Program) is required to observe the agreement for so long as it remains an "obligated person," within the meaning of Rule 15c2-12, with respect to guaranteed bonds. Nothing in the TEA Undertaking obligates the TEA to make any filings or disclosures with respect to guaranteed bonds, as the obligations of the TEA under the TEA Undertaking pertain solely to the Guarantee Program. The issuer or an "obligated person" of the guaranteed bonds has assumed the applicable obligation under Rule 15c2-12 to make all disclosures and filings relating directly to guaranteed bonds, and the TEA takes no responsibility with respect to such undertakings. Under the TEA Undertaking, the TEA is obligated to provide annually certain updated financial information and operating data, and timely notice of specified material events, to the MSRB.

The MSRB has established the Electronic Municipal Market Access ("EMMA") system, and the TEA is required to file its continuing disclosure information using the EMMA system. Investors may access continuing disclosure information filed with the MSRB at www.emma.msrb.org, and the continuing disclosure filings of the TEA with respect to the PSF can be found at https://emma.msrb.org/lssueView/Details/ER355077 or by searching for "Texas Permanent School Fund Bond Guarantee Program" on EMMA.

Annual Reports

The PSF Corporation, on behalf of the TEA, and the TEA will annually provide certain updated financial information and operating data to the MSRB. The information to be updated includes all quantitative financial information and operating data with respect to the Guarantee Program and the PSF of the general type included in this offering document under the heading "THE PERMANENT SCHOOL FUND GUARANTEE PROGRAM." The information also includes the Annual Report. The PSF Corporation will update and provide this information within six months after the end of each fiscal year.

The TEA and the PSF Corporation may provide updated information in full text or may incorporate by reference certain other publicly-available documents, as permitted by Rule 15c2-12. The updated information includes audited financial statements of, or relating to, the State or the PSF, when and if such audits are commissioned and available. In the event audits are not available by the filing deadline, unaudited financial statements will be provided by such deadline, and audited financial statements will be provided when available. Financial statements of the State will be prepared in accordance with generally accepted accounting principles as applied to state governments, as such principles may be changed from time to time, or such other accounting principles as the State Auditor is required to employ from time to time pursuant to State law or regulation. The financial statements of the Fund are required to be prepared to conform to U.S. Generally Accepted Accounting Principles as established by the Governmental Accounting Standards Board.

The Fund is composed of two primary segments: the financial assets (PSF(CORP)) managed by PSF Corporation, and the non-financial assets (PSF(SLB)) managed by the SLB. Each of these segments is reported separately und different bases of accounting.

The PSF Corporation classified as a proprietary endowment fund and reported by the State of Texas as a discretely presented component unit and accounted for on an economic resources measurement focus and the full accrual basis of accounting. Measurement focus refers to the definition of the resource flows measured. Under the full accrual basis of accounting, all revenues reported are recognized in the period they are earned or when the PSF Corporation has a right to receive them. Expenses are recognized in the period they are incurred, and the subsequent amortization of any deferred outflows. Additionally, costs related to capital assets are capitalized and subsequently depreciated over the useful life of the assets. Both current and long-term assets and liabilities are presented in the statement of net position.

The SLB manages the Fund's non-financial assets (PSF(SLB)), is classified as a governmental permanent fund and accounted for using the current financial resources measurement focus and the modified accrual basis of accounting. Under the modified accrual basis of accounting, amounts are recognized as revenues in the period in which they are available to finance expenditures of the current period and are measurable. Amounts are considered measurable if they can be estimated or otherwise determined. Expenditures are recognized in the period in which the related liability is incurred, if measurable.

The State's current fiscal year end is August 31. Accordingly, the TEA and the PSF Corporation must provide updated information by the last day of February in each year, unless the State changes its fiscal year. If the State changes its fiscal year, the TEA will notify the MSRB of the change.

Event Notices

The TEA and the PSF Corporation will also provide timely notices of certain events to the MSRB. Such notices will be provided not more than ten business days after the occurrence of the event. The TEA or the PSF Corporation will provide notice of any of the following events with respect to the Guarantee Program: (1) principal and interest payment delinquencies; (2) non-payment related

defaults, if such event is material within the meaning of the federal securities laws; (3) unscheduled draws on debt service reserves reflecting financial difficulties; (4) unscheduled draws on credit enhancements reflecting financial difficulties; (5) substitution of credit or liquidity providers, or their failure to perform; (6) adverse tax opinions, the issuance by the IRS of proposed or final determinations of taxability, Notices of Proposed Issue (IRS Form 5701-TEB), or other material notices or determinations with respect to the tax status of the Guarantee Program, or other material events affecting the tax status of the Guarantee Program; (7) modifications to rights of holders of bonds guaranteed by the Guarantee Program, if such event is material within the meaning of the federal securities laws; (8) bond calls, if such event is material within the meaning of the federal securities laws; and tender offers; (9) defeasances; (10) release, substitution, or sale of property securing repayment of bonds guarantee Program; (12) bankruptcy, insolvency, receivership, or similar event of the Guarantee Program (which is considered to occur when any of the following occur: the appointment of a receiver, fiscal agent, or similar officer for the Guarantee Program in a proceeding under the United States Bankruptcy Code or in any other proceeding under state or federal law in which a court or governmental authority having supervision or jurisdiction over substantially all of the assets or business of the Guarantee Program, or if such jurisdiction has been assumed by leaving the existing governing body and officials or officers in possession but subject to the supervision and orders of a court or governmental authority, or the entry of an order confirming a plan of reorganization, arrangement, or liquidation by a court or governmental authority having supervision or jurisdiction over substantially all of the assets or business of the Guarantee Program or the sale of all or substantially all of its assets, other than in

Availability of Information

The TEA and the PSF Corporation have agreed to provide the foregoing information only to the MSRB and to transmit such information electronically to the MSRB in such format and accompanied by such identifying information as prescribed by the MSRB. The information is available from the MSRB to the public without charge at www.emma.msrb.org.

Limitations and Amendments

The TEA and the PSF Corporation have agreed to update information and to provide notices of material events only as described above. The TEA and the PSF Corporation have not agreed to provide other information that may be relevant or material to a complete presentation of its financial results of operations, condition, or prospects or agreed to update any information that is provided, except as described above. The TEA and the PSF Corporation make no representation or warranty concerning such information or concerning its usefulness to a decision to invest in or sell bonds at any future date. The TEA and the PSF Corporation disclaim any contractual or tort liability for damages resulting in whole or in part from any breach of its continuing disclosure agreement or from any statement made pursuant to its agreement, although holders of Bonds may seek a writ of mandamus to compel the TEA and the PSF Corporation to comply with its agreement.

The continuing disclosure agreement is made only with respect to the PSF and the Guarantee Program. The issuer of guaranteed bonds or an obligated person with respect to guaranteed bonds may make a continuing disclosure undertaking in accordance with Rule 15c2-12 with respect to its obligations arising under Rule 15c2-12 pertaining to financial information and operating data concerning such entity and events notices relating to such guaranteed bonds. A description of such undertaking, if any, is included elsewhere in this offering document.

This continuing disclosure agreement may be amended by the TEA or the PSF Corporation from time to time to adapt to changed circumstances that arise from a change in legal requirements, a change in law, or a change in the identity, nature, status, or type of operations of the TEA or the PSF Corporation, but only if (1) the provisions, as so amended, would have permitted an underwriter to purchase or sell guaranteed bonds in the primary offering of such bonds in compliance with Rule 15c2-12, taking into account any amendments or interpretations of Rule 15c2-12 since such offering as well as such changed circumstances and (2) either (a) the holders of a majority in aggregate principal amount of the outstanding bonds guaranteed by the Guarantee Program consent to such amendment or (b) a person that is unaffiliated with the TEA or the PSF Corporation (such as nationally recognized bond counsel) determines that such amendment will not materially impair the interest of the holders and beneficial owners of the bonds guaranteed by the Guarantee Program. The TEA or the PSF Corporation may also amend or repeal the provisions of its continuing disclosure agreement if the SEC amends or repeals the applicable provision of Rule 15c2-12 or a court of final jurisdiction enters judgment that such provisions of Rule 15c2-12 are invalid, but only if and to the extent that the provisions in the primary offering of such bonds.


Compliance with Prior Undertakings

Except as stated below, during the last five years, the TEA and the PSF Corporation have not failed to substantially comply with their previous continuing disclosure agreements in accordance with Rule 15c2-12. On April 28, 2022, TEA became aware that it had not timely filed its 2021 Annual Report with EMMA due to an administrative oversight. TEA took corrective action and filed the

2021 Annual Report with EMMA on April 28, 2022, followed by a notice of late filing made with EMMA on April 29, 2022. TEA notes that the 2021 Annual Report was timely filed on the TEA website by the required filing date and that website posting has been incorporated by reference into TEA's Bond Guarantee Program disclosures that are included in school district and charter district offering documents.

SEC Exemptive Relief

On February 9, 1996, the TEA received a letter from the Chief Counsel of the SEC that pertains to the availability of the "small issuer exemption" set forth in paragraph (d)(2) of Rule 15c2-12. The letter provides that Texas school districts which offer municipal securities that are guaranteed under the Guarantee Program may undertake to comply with the provisions of paragraph (d)(2) of Rule 15c2-12 if their offerings otherwise qualify for such exemption, notwithstanding the guarantee of the school district securities under the Guarantee Program. Among other requirements established by Rule 15c2-12, a school district offering may qualify for the small issuer exemption if, upon issuance of the proposed series of securities, the school district will have no more than \$10 million of outstanding municipal securities.



Financial Advisory Services Provided By:

